Essex County, NJ

2020-2024 Consolidated Plan 2021 Consolidated Annual Performance and Evaluation

> **Report** CDBG – HOME – ESG



Containing information of all programs and projects administered by:

The Department of Economic Development, Training & Employment The Division of Housing & Community Development

> Joseph N. Di Vincenzo, Jr., County Executive Robert D. Jackson, County Administrator Anibal Ramos, Jr., Department Director John M. Soares, Division Director Craig Lombardi, Housing Coordinator



County of Essex

New Jersey

Joseph N. Di Vincenzo, Jr. Essex County Executive

Robert D. Jackson Essex County Administrator

Board of County Commissioners

Wayne L. Richardson, President – Commissioner, District 2 Carlos M. Pomares, Vice President – Commissioner, District 5 Patricia Sebold – Commissioner At-Large

Rufus I. Johnson – Commissioner At-Large Romaine Graham – Commissioner At Large Brendan W. Gill – Commissioner At-Large Robert Mercado – Commissioner, District 1 Tyshammie L. Cooper – Commissioner, District 3 Leonard M. Luciano – Commissioner, District 4 Deborah Davis Ford – Clerk of the Board

Department of Economic Development Training & Employment Anibal Ramos, Jr., Department Director Division of Housing and Community Development John Soares, Division Director Craig Lombardi, Housing Coordinator

Table of Contents

CR-00 Administration

CR-05 Goals and Outcomes - 91.250(a)

CR-10 Racial and Ethnic Composition

CR-15 Resources and Investments 91.250(a)

CR-20 Affordable Housing 91.250(b)

CR-25 Homeless and Other Special Needs 91.220(d,e); 91.520(c)

CR-30 Public Housing 91.220(h); 91.320(j)

CR-35 Other Actions 91.220(d, e); 91.520(c)

CR-40 Monitoring 91.220(d,e); 91520

CR-45 CDBG 91.520(c)

CR-50 HOME 91.520(d) ESSEX County First

ESG

CR-60 Subrecipient Information

CR-65 Persons Assisted ESG 91.520(g)

CR-70 Assistance Provided and Outcomes

CR-75 Expenditures



U.S. Department of Housing and Urban DevelopmentDATE:08-10-22Office of Community Planning and DevelopmentTIME:21:02Integrated Disbursement and Information SystemPAGE:1CDBG Summary of AccomplishmentsProgram Year:2021

ESSEX COUNTY

Count of CDBG Activities with Disbursements by Activity Group & Matrix Code

Activity Group	Activity Category	Open Count	Open Activities Disbursed	Completed Count	Completed Activities Disbursed	Program Year Count	Total Activities Disbursed
Housing	Rehab; Single-Unit Residential (14A)	1	\$0.00	1	\$0.00	2	\$0.00
	Rehab; Multi-Unit Residential (14B)	8	\$253,102.00	0	\$0.00	8	\$253,102.00
	Rehabilitation Administration (14H)	4	\$0.00	0	\$0.00	4	\$0.00
	Total Housing	13	\$253,102.00	1	\$0.00	14	\$253,102.00
Public Facilities and Impro	ovements Senior Centers (03A)	1	\$8,757.84	0	\$0.00	1	\$8,757.84
	Homeless Facilities (not operating costs) (03C)	1	\$0.00	0	\$0.00	1	\$0.00
	Neighborhood Facilities (03E)	3	\$19,556.16	2	\$165,000.00	5	\$184,556.16
	Parks, Recreational Facilities (03F)	1	\$0.00	1	\$0.00	2	\$0.00
	Water/Sewer Improvements (03J)	1	\$0.00	3	\$387,687.20	4	\$387,687.20
	Street Improvements (03K)	2	\$0.00	7	\$624,015.79	9	\$624,015.79
	Sidewalks (03L)	0	\$0.00	4	\$296,176.10	4	\$296,176.10
	Fire Station/Equipment (030)	0	\$0.00	1	\$28,000.00	1	\$28,000.00
	Health Facilities (03P)	3	\$0.00	0	\$0.00	3	\$0.00
	Abused and Neglected Children Facilities (03Q)	2	\$0.00	0	\$0.00	2	\$0.00
	Other Public Improvements Not Listed in 03A-03S (03Z)	1	\$0.00	0	\$0.00	1	\$0.00
	Total Public Facilities and Improvements	15	\$28,314.00	18	\$1,500,879.09	33	\$1,529,193.09
Public Services	Senior Services (05A)	0	\$0.00	4	\$163,000.00	4	\$163,000.00
	Services for Persons with Disabilities (05B)	1	\$0.00	1	\$45,000.00	2	\$45,000.00
	Legal Services (05C)	2	\$0.00	0	\$0.00	2	\$0.00
	Youth Services (05D)	1	\$4,700.85	5	\$86,633.50	6	\$91,334.35
	Transportation Services (05E)	0	\$0.00	2	\$64,000.00	2	\$64,000.00
	Services for victims of domestic violence, dating violence, sexual assault or stalking (05G)	1	\$21,148.66	2	\$63,000.00	3	\$84,148.66
	Employment Training (05H)	0	\$0.00	1	\$10,000.00	1	\$10,000.00
	Tenant/Landlord Counseling (05K)	0	\$0.00	1	\$100,000.00	1	\$100,000.00
	Health Services (05M)	0	\$0.00	3	\$53,900.00	3	\$53,900.00
	Mental Health Services (050)	1	\$30,600.00	5	\$125,000.00	6	\$155,600.00

STA ARTMENT OF HOLSING LAND	Office o Integrate	f Community Plann		t		DATE TIME PAGE	: 21:02
		ESSEX CO	UNTY				
Activity Group	Activity Category	Open Count	Open Activities Disbursed	Completed Count	Completed Activities Disbursed	Program Year Count	Total Activities Disbursed
Public Services	Housing Counseling only, under 24 CFR 5.100 (05U)	1	\$670.73	1	\$40,000.00	2	\$40,670.73
	Total Public Services	7	\$57,120.24	25	\$750,533.50	32	\$807,653.74
General Administration and	General Program Administration (21A)	1	\$71,813.93	1	\$0.00	2	\$71,813.93
Planning	Total General Administration and Planning	1	\$71,813.93	1	\$0.00	2	\$71,813.93
Grand Total		36	\$410,350.17	45	\$2,251,412.59	81	\$2,661,762.76



U.S. Department of Housing and Urban DevelopmentDATE:08-10-22Office of Community Planning and DevelopmentTIME:21:02Integrated Disbursement and Information SystemPAGE:3CDBG Summary of AccomplishmentsProgram Year:2021

ESSEX COUNTY

CDBG Sum of Actual Accomplishments by Activity Group and Accomplishment Type

Activity Group	Matrix Code	Accomplishment Type	Open Count Comp	leted Count	Program Year Totals
Housing	Rehab; Single-Unit Residential (14A)	Housing Units	0	28	28
	Rehab; Multi-Unit Residential (14B)	Housing Units	0	0	0
	Rehabilitation Administration (14H)	Housing Units	0	0	0
	Total Housing	-	0	28	28
Public Facilities and	Senior Centers (03A)	Public Facilities	0	0	0
Improvements	Homeless Facilities (not operating costs) (03C)	Public Facilities	0	0	0
	Neighborhood Facilities (03E)	Public Facilities	0	2,788	2,788
	Parks, Recreational Facilities (03F)	Public Facilities	0	1,560	1,560
	Water/Sewer Improvements (03J)	Persons	0	4,595	4,595
	Street Improvements (03K)	Persons	0	8,260	8,260
	Sidewalks (03L)	Persons	0	2,348	2,348
	Fire Station/Equipment (030)	Public Facilities	0	1,590	1,590
	Health Facilities (03P)	Public Facilities	0	0	0
	Abused and Neglected Children Facilities (03Q)	Public Facilities	0	0	0
	Other Public Improvements Not Listed in 03A-03S (03Z)	6 Persons	0	0	0
	Total Public Facilities and Improvements		0	21,141	21,141
Public Services	Senior Services (05A)	Persons	0	8,311	8,311
	Services for Persons with Disabilities (05B)	Persons	0	145	145
	Legal Services (05C)	Persons	0	0	0
	Youth Services (05D)	Persons	0	483	483
	Transportation Services (05E)	Persons	0	759	759
	Services for victims of domestic violence, dating violence, sexual assault or stalking (05G)	Persons	0	1,307	1,307
	Employment Training (05H)	Persons	0	132	132
	Tenant/Landlord Counseling (05K)	Persons	0	359	359
	Health Services (05M)	Persons	0	2,025	2,025
	Mental Health Services (050)	Persons	0	674	674
	Housing Counseling only, under 24 CFR 5.100 (05U)	Persons	0	175	175
	Total Public Services		0	14,370	14,370
Grand Total			0	35,539	35,539



U.S. Department of Housing and Urban DevelopmentDATE:08-10-22Office of Community Planning and DevelopmentTIME:21:02Integrated Disbursement and Information SystemPAGE:4CDBG Summary of AccomplishmentsProgram Year:2021

ESSEX COUNTY

CDBG Beneficiaries by Racial / Ethnic Category

Housing-Non Housing	Race		Total Hispanic		Total Hispanic	
		Total Persons	Persons Total I	louseholds	Households	
Housing	White	0	0	19	0	
	Black/African American	0	0	8	0	
	Other multi-racial	0	0	1	1	
	Total Housing	0	0	28	1	
Non Housing	White	10,852	1,582	0	0	
		207	132	0	0	
	Black/African American	9,755	759	0	0	
		154	47	0	0	
	Asian	422	68	0	0	
		2	0	0	0	
	American Indian/Alaskan Native	11	0	0	0	
	Native Hawaiian/Other Pacific Islander	26	0	0	0	
	American Indian/Alaskan Native & White	12	1	0	0	
		1	0	0	0	
	Asian & White	21	0	0	0	
	Black/African American & White	29	0	0	0	
	Amer. Indian/Alaskan Native & Black/African Amer.	12	7	0	0	
	Other multi-racial	1,534	478	0	0	
		8	0	0	0	
	Total Non Housing	23,046	3,074	0	0	
Grand Total	White	10,852	1,582	19	0	
		207	132	0	0	
	Black/African American	9,755	759	8	0	
		154	47	0	0	
	Asian	422	68	0	0	
		2	0	0	0	
	American Indian/Alaskan Native	- 11	0	0	0	
	Native Hawaiian/Other Pacific Islander	26	0	0	0	
	American Indian/Alaskan Native & White	12	1	0	0	
		1	0	0	0	
	Asian & White	21	0	0	0	
		21	0	0	0	

U.S. Department of Housing and Urban Development Office of Community Planning and Development Integrated Disbursement and Information System CDBG Summary of Accomplishments Program Year: 2021			Office of Community Planning and Development Integrated Disbursement and Information System CDBG Summary of Accomplishments		
	ESSEX C	COUNTY			
Housing-Non Housing	Race	Total Persons	Total Hispanic Persons To	otal Households	Total Hispanic Households
Grand Total	Black/African American & White	29	0	0	0
	Amer. Indian/Alaskan Native & Black/African Amer.	12	7	0	0
	Other multi-racial	1,534	478	1	1
		8	0	0	0
	Total Grand Total	23,046	3,074	28	1

RTMENT OF,	U.S. Department of Housing and Urban Development	DATE:	08-10-22
44 ⁸ 11. h ⁷⁰ C	Office of Community Planning and Development	TIME:	21:02
and the second s	Integrated Disbursement and Information System	PAGE:	6
	CDBG Summary of Accomplishments		
	Program Year: 2021		
AN DEVELO			

ESSEX COUNTY

CDBG Beneficiaries by Income Category

	Income Levels	Owner Occupied	Renter Occupied	Persons
Non Housing	Extremely Low (<=30%)	0	0	2,861
	Low (>30% and <=50%)	0	0	2,219
	Mod (>50% and <=80%)	0	0	943
	Total Low-Mod	0	0	6,023
	Non Low-Mod (>80%)	0	0	662
	Total Beneficiaries	0	0	6,685



U.S. Department of Housing and Urban Development	DATE:	08-10-22
Office of Community Planning and Development	TIME:	21:04
Integrated Disbursement and Information System	PAGE:	1
HOME Summary of Accomplishments		

BIMENTORY	Office of Community Planning and Development	DATE:	08-10-22
4° Ilah ⁷⁰ Co.	U.S. Department of Housing and Urban Development	TIME:	21:05
	Integrated Disbursement and Information System	PAGE:	1
LN 3	PR26 - CDBG Financial Summary Report		
	Program Year 2021		
	ESSEX COUNTY, NJ		

PART I: SUMMARY OF CDBG RESOURCES	
01 UNEXPENDED CDBG FUNDS AT END OF PREVIOUS PROGRAM YEAR	0.00
02 ENTITLEMENT GRANT	5,582,860.00
03 SURPLUS URBAN RENEWAL	0.00
04 SECTION 108 GUARANTEED LOAN FUNDS	0.00
05 CURRENT YEAR PROGRAM INCOME	0.00
05a CURRENT YEAR SECTION 108 PROGRAM INCOME (FOR SI TYPE)	0.00
06 FUNDS RETURNED TO THE LINE-OF-CREDIT	0.00
06a FUNDS RETURNED TO THE LOCAL CDBG ACCOUNT	0.00
07 ADJUSTMENT TO COMPUTE TOTAL AVAILABLE	0.00
08 TOTAL AVAILABLE (SUM, LINES 01-07)	5,582,860.00
PART II: SUMMARY OF CDBG EXPENDITURES	
09 DISBURSEMENTS OTHER THAN SECTION 108 REPAYMENTS AND PLANNING/ADMINISTRATION	2,422,215.44
10 ADJUSTMENT TO COMPUTE TOTAL AMOUNT SUBJECT TO LOW/MOD BENEFIT	0.00
11 AMOUNT SUBJECT TO LOW/MOD BENEFIT (LINE 09 + LINE 10)	2,422,215.44
12 DISBURSED IN IDIS FOR PLANNING/ADMINISTRATION	71,813.93
13 DISBURSED IN IDIS FOR SECTION 108 REPAYMENTS	0.00
14 ADJUSTMENT TO COMPUTE TOTAL EXPENDITURES	0.00
15 TOTAL EXPENDITURES (SUM, LINES 11-14)	2,494,029.37
16 UNEXPENDED BALANCE (LINE 08 - LINE 15)	3,088,830.63
PART III: LOWMOD BENEFIT THIS REPORTING PERIOD 17 EXPENDED FOR LOW/MOD HOUSING IN SPECIAL AREAS	0.00
18 EXPENDED FOR LOW/MOD HOUSING IN SPECIAL AREAS	0.00
19 DISBURSED FOR OTHER LOW/MOD ACTIVITIES	2,169,113.44
20 ADJUSTMENT TO COMPUTE TOTAL LOW/MOD CREDIT	0.00
21 TOTAL LOW/MOD CREDIT (SUM, LINES 17-20)	2,169,113.44
22 PERCENT LOW/MOD CREDIT (LINE 21/LINE 11)	89.55%
LOW/MOD BENEFIT FOR MULTI-YEAR CERTIFICATIONS	
23 PROGRAM YEARS(PY) COVERED IN CERTIFICATION	PY: PY: PY:
24 CUMULATIVE NET EXPENDITURES SUBJECT TO LOW/MOD BENEFIT CALCULATION	0.00
25 CUMULATIVE EXPENDITURES BENEFITING LOW/MOD PERSONS	0.00
26 PERCENT BENEFIT TO LOW/MOD PERSONS (LINE 25/LINE 24)	0.00%
PART IV: PUBLIC SERVICE (PS) CAP CALCULATIONS	
27 DISBURSED IN IDIS FOR PUBLIC SERVICES	668,234.35
28 PS UNLIQUIDATED OBLIGATIONS AT END OF CURRENT PROGRAM YEAR	0.00
29 PS UNLIQUIDATED OBLIGATIONS AT END OF PREVIOUS PROGRAM YEAR	0.00
30 ADJUSTMENT TO COMPUTE TOTAL PS OBLIGATIONS	0.00
31 TOTAL PS OBLIGATIONS (LINE 27 + LINE 28 - LINE 29 + LINE 30)	668,234.35
32 ENTITLEMENT GRANT	5,582,860.00
33 PRIOR YEAR PROGRAM INCOME	211,863.00
34 ADJUSTMENT TO COMPUTE TOTAL SUBJECT TO PS CAP	0.00
35 TOTAL SUBJECT TO PS CAP (SUM, LINES 32-34)	5,794,723.00
36 PERCENT FUNDS OBLIGATED FOR PS ACTIVITIES (LINE 31/LINE 35)	11.53%
PART V: PLANNING AND ADMINISTRATION (PA) CAP	
37 DISBURSED IN IDIS FOR PLANNING/ADMINISTRATION	71,813.93
38 PA UNLIQUIDATED OBLIGATIONS AT END OF CURRENT PROGRAM YEAR	0.00
39 PA UNLIQUIDATED OBLIGATIONS AT END OF PREVIOUS PROGRAM YEAR	0.00 0.00
40 ADJUSTMENT TO COMPUTE TOTAL PA OBLIGATIONS	
41 TOTAL PA OBLIGATIONS (LINE 37 + LINE 38 - LINE 39 +LINE 40) 42 ENTITLEMENT GRANT	71,813.93 5,582,860.00
42 ENTITLEMENT GRANT 43 CURRENT YEAR PROGRAM INCOME	5,582,860.00
44 ADJUSTMENT TO COMPUTE TOTAL SUBJECT TO PA CAP	0.00
45 TOTAL SUBJECT TO PA CAP (SUM, LINES 42-44)	5,582,860.00
46 PERCENT FUNDS OBLIGATED FOR PA ACTIVITIES (LINE 41/LINE 45)	1.29%
	1.2770



Office of Community Planning and Development U.S. Department of Housing and Urban Development Integrated Disbursement and Information System PR26 - CDBG Financial Summary Report Program Year 2021

2

ESSEX COUNTY, NJ

LINE 17 DETAIL: ACTIVITIES TO CONSIDER IN DETERMINING THE AMOUNT TO ENTER ON LINE 17

Report returned no data.

LINE 18 DETAIL: ACTIVITIES TO CONSIDER IN DETERMINING THE AMOUNT TO ENTER ON LINE 18

Plan Year	IDIS Project	IDIS	Activity	Activity Name	Matrix Code	National Objective	Drawn Amount
2015	54	2395		COUNTYWIDE: Home Improvement Program	14B	LMH	\$75,332.57
2016	54	2408		COUNTYWIDE: Home Improvement Program	14B	LMH	\$177,769.43
					14B	Matrix Code	\$253,102.00
Total						-	\$253,102.00

Plan Year	IDIS Project	IDIS Activity	Voucher Number	Activity Name		Matrix Code	National Objective	Drawn Amount
2019	17	2688	6551367	Orange-Colgate Park Pool Improvements PY19	0)3E	LMA	\$12,368.34
2019	17	2688	6551369	Orange-Colgate Park Pool Improvements PY19		03E	LMA	\$102,631.66
2019	19	2743	6597160	Roseland - ADA Ramp at First Aid Building PY19	0	03E	LMC	\$33,816.37
2019	19	2743	6630964	Roseland - ADA Ramp at First Aid Building PY19	0)3E	LMC	\$16,183.63
				, c	C	03E	Matrix Code	\$165,000.00
2019	3	2692	6509562	Belleville PY19 - Water Main Relining & Valve Replacement)3J	LMA	\$102,410.00
2019	3	2692	6515892	Belleville PY19 - Water Main Relining & Valve Replacement)3J	LMA	\$125,789.20
2019	3	2692	6515893	Belleville PY19 - Water Main Relining & Valve Replacement)3J	LMA	\$75,119.30
2019	3	2692	6515895	Belleville PY19 - Water Main Relining & Valve Replacement)3J	LMA	\$31,441.50
2020	7	2681	6637205	Montclair-Maple/Woodland Ave. Sewer Repair PHII PY20)3J	LMA	\$44,664.48
2020	7	2681	6637208	Montclair-Maple/Woodland Ave. Sewer Repair PHII PY20)3J	LMA	\$8,262.72
						03J	Matrix Code	\$387,687.20
2019	4	2738	6595246	FAIRFIELD: Sand Road ADA Sidewalk Extension Phase III PY19)3K	LMC	\$45,379.00
2019	22	2696	6569160	Verona-ADA Ramps at Various Intersections PY19)3K	LMC	\$49,412.00
2019	26	2751	6637143	PY19 West Orange - Roadway Reconstruction Watchung Ave.)3K	LMA	\$65,597.22
2019	26	2751	6637156	PY19 West Orange - Roadway Reconstruction Watchung Ave.)3K	LMA	\$95,530.25
2019	26	2751	6637158	PY19 West Orange - Roadway Reconstruction Watchung Ave.)3K	LMA	\$3,288.32
2019	27	2694	6515108	West Orange PY19 Walkway Improvements 34-38 Main St. Parking Yard)3K	LMA	\$64,600.00
2020	2	2748	6631732	PY20 Cedar Grove ADA Ramp Improvements)3K	LMC	\$51,862.00
2020	5	2741	6595106	Maplewood-ADA Compliant Curb Cuts Various Sidewalks PY20)3K	LMC	\$77,767.00
2020	5	2741	6595108	Maplewood-ADA Compliant Curb Cuts Various Sidewalks 1120 Maplewood-ADA Compliant Curb Cuts Various Sidewalks PY20)3K	LMC	\$112,382.00
2020	5	2741	6637089	Maplewood-ADA Compliant Curb Cuts Various Sidewalks PY20)3K	LMC	\$24,143.00
2020	5 54	2737	6595237	Millburn-ADA Curb Cuts Various Intersections (Wyoming St. Area) PY20)3K	LMC	\$34,055.00
2020	54	2131	0373237	windum-ADA curb curs various intersections (wyonning St. Area) 1120			Matrix Code	
2010	01	2/05	(551050	Versee ADA Improvement of Community Development Contex DV10		03K		\$624,015.79
2019	21	2695	6551353	Verona ADA Improvement at Community Development Center PY19		03L	LMC	\$25,893.67
2019	21	2695	6551354	Verona ADA Improvement at Community Development Center PY19)3L	LMC	\$29,126.33
2020	3	2739	6595249	Fairfield-Sand Rd PH4 ADA Sidewalks PY20)3L	LMC	\$45,379.00
2020	4	2749	6613062	Glen Ridge - ADA Street Ramp Improvement Midland Ave. PY20)3L	LMC	\$38,763.00
2020	15	2740	6595105	Nutley-Entwistle Ave. Reconstruction & Resurfacing PY20)3L	LMA	\$153,873.82
2020	15	2740	6613058	Nutley-Entwistle Ave. Reconstruction & Resurfacing PY20)3L	LMA _	\$3,140.28
						03L	Matrix Code	\$296,176.10
2014	11	2625	6569161	MONTCLAIR: ADA Improvements to Pine St. & Valley Rd. Fire Stations		030	LMA	\$28,000.00
						030	Matrix Code	\$28,000.00
2020	49	2750	6637283	PY20 Orange - Senior Transportation Bus	0)5A	LMC	\$70,000.00
2021	34	2716	6595098	CTWY-Jewish Family Service-House Calls Service for Frail Homebound Adults PY21	0)5A	LMC	\$10,000.00
2021	35	2717	6613084	CTWY-Jewish Vocational Services of MetroWest - Vocational Rehab Services PY21	0)5A	LMC	\$35,000.00
2021	39	2721	6595090	CTWY North Ward Center dba Casa Israel Medical Day Program PY21	0)5A	LMC	\$3,787.53
2021	39	2721	6595091	CTWY North Ward Center dba Casa Israel Medical Day Program PY21	0)5A	LMC	\$5,410.76
2021	39	2721	6595092	CTWY North Ward Center dba Casa Israel Medical Day Program PY21	0)5A	LMC	\$5,410.76
2021	39	2721	6595093	CTWY North Ward Center dba Casa Israel Medical Day Program PY21	0)5A	LMC	\$5,410.76
2021	39	2721	6595094	CTWY North Ward Center dba Casa Israel Medical Day Program PY21	0)5A	LMC	\$5,140.22
2021	39	2721	6595096	CTWY North Ward Center dba Casa Israel Medical Day Program PY21	0)5A	LMC	\$6,763.45
2021	39	2721	6597149	CTWY North Ward Center dba Casa Israel Medical Day Program PY21	0	05A	LMC	\$4,328.61
2021	39	2721	6597150	CTWY North Ward Center dba Casa Israel Medical Day Program PY21	0)5A	LMC	\$4,328.66
2021	39	2721	6631093	CTWY North Ward Center dba Casa Israel Medical Day Program PY21	0)5A	LMC	\$2,279.03
2021	39	2721	6631099	CTWY North Ward Center dba Casa Israel Medical Day Program PY21	0	05A	LMC	\$5,140.22
					C	05A	Matrix Code	\$163,000.00
2020	13	2647	6551373	Montclair-Strategic Mentoring/Brother to Brother Summer Youth Empowerment PY20	0)5D	LMC	\$1,467.50
2020	13	2647	6576824	Montclair-Strategic Mentoring/Brother to Brother Summer Youth Empowerment PY20	0)5D	LMC	\$1,166.00
2021	20	2729	6595097	Mont-MNDC OASIS Youth Empowerment Project PY21	0)5D	LMC	\$12,384.50
2021	20	2729	6637272	Mont-MNDC OASIS Youth Empowerment Project PY21	0)5D	LMC	\$2,615.50
2021	25	2733	6613085	Mont-Strategic Mentoring/Brother to Brother-Summer Youth Empowerment PY21	0)5D	LMC	\$3,191.25
2021	25	2733	6630959	Mont-Strategic Mentoring/Brother to Brother-Summer Youth Empowerment PY21)5D	LMC	\$1,808.75
2021	26	2734	6595099	Mont-Succeed2gether After School Tutoring Program PY21)5D	LMC	\$13,088.88
2021	26	2734	6630969	Mont-Succeed2gether After School Tutoring Program PY21		05D	LMC	\$1,911.12

LINE 19 DETAIL: ACTIVITIES INCLUDED IN THE COMPUTATION OF LINE 19



Office of Community Planning and Development U.S. Department of Housing and Urban Development Integrated Disbursement and Information System PR26 - CDBG Financial Summary Report

DATE: 08-10-22 TIME: 21:05 PAGE: 3

Program Year 2021

ESSEX COUNTY, NJ

Plan Year	IDIS Project	IDIS Activity	Voucher Number	Activity Name	Matrix Code	National Objective	Drawn Amount
2021	28	2735	6613126	West Orange-Bethany Center - Outreach for At-Risk Youth Academic Assistance PY21	05D		\$46,126.50
2021	28	2735	6630965	West Orange-Bethany Center - Outreach for At-Risk Youth Academic Assistance F121	05D	LMC	\$2,873.50
2021	31	2733	6613071	CTWY- Big Brother Big Sisters Mentoring Program PY21	05D	LMC	\$4,700.85
2021	51	2/12	0013071		05D	Matrix Code	\$91,334.35
2021	30	2711	6637289	CTWY ARC of Essex County - Vehicle Acquisition PY21	05E	LMC	\$35,000.00
2021	36	2718	6613081	CTWY Mental Health Association of Essex & Morris, Inc Vehicle Replacement PY21	05E	LMC	\$29,000.00
					05E	Matrix Code	\$64.000.00
2021	24	2732	6613073	Mont- Start Out Fresh (SOFIA) PY21	05G	LMC	\$4,621.00
2021	24	2732	6630970	Mont- Start Out Fresh (SOFIA) PY21	05G	LMC	\$5,981.00
2021	24	2732	6637058	Mont- Start Out Fresh (SOFIA) PY21	05G	LMC	\$4,398.00
2021	33	2715	6597159	CTWY Family Service League - Rape Victim Service & Family Counseling PY21	05G	LMC	\$22,531.14
2021	33	2715	6630963	CTWY Family Service League - Rape Victim Service & Family Counseling PY21	05G	LMC	\$16,039.40
2021	33	2715	6637266	CTWY Family Service League - Rape Victim Service & Family Counseling PY21	05G	LMC	\$9,429.46
					05G	Matrix Code	\$63,000.00
2021	37	2719	6613077	CTWY National Council of Jewish Women - Job Readiness PY21	05H	LMC	\$10,000.00
					05H	Matrix Code	\$10,000.00
2021	44	2725	6595100	CTWY- Tenant Resource Center - Tenant Landlord Counseling PY21	05K	LMC	\$74,545.38
2021	44	2725	6630973	CTWY- Tenant Resource Center - Tenant Landlord Counseling PY21	05K	LMC	\$25,454.62
				5	05K	Matrix Code	\$100,000.00
2021	22	2730	6597212	Mont- Oaks Integrated Care, Inc Families Empowered Counseling Program PY21	05M	LMC	\$11,271.95
2021	22	2730	6613063	Mont- Oaks Integrated Care, Inc Families Empowered Counseling Program PY21	05M	LMC	\$5,593.95
2021	22	2730	6630966	Mont- Oaks Integrated Care, Inc Families Empowered Counseling Program PY21	05M	LMC	\$2,734.10
2021	23	2731	6595190	Montclair-Family Promise of Essex County -Transitional Housing PY21	05M	LMC	\$12,250.00
2021	23	2731	6613070	Montclair-Family Promise of Essex County - Transitional Housing PY21	05M	LMC	\$12,250.00
2021	41	2724	6595102	CTWY Planned Parenthood HIV Testing PY21	05M	LMC	\$7,025.75
2021	41	2724	6613066	CTWY Planned Parenthood HIV Testing PY21	05M	LMC	\$2,774.25
					05M	Matrix Code	\$53,900.00
2021	29	2736	6613090	West Orange-Main Street Counseling-Mental Health Services PY21	050	LMC	\$12,500.00
2021	29	2736	6637276	West Orange-Main Street Counseling-Mental Health Services PY21	050	LMC	\$12,500.00
2021	32	2714	6630968	CTWY-Family Connections -Mental Health Services PY21	050	LMC	\$29,000.00
2021	40	2723	6630972	CTWY Opportunity Project, Inc. Pre-Vocational Program PY21	050	LMC	\$5,833.34
2021	40	2723	6664824	CTWY Opportunity Project, Inc. Pre-Vocational Program PY21	050	LMC	\$8,166.66
2021	42	2726	6613079	CTWY-The Bridge, Inc - Behavioral Health Counseling PY21	050	LMC	\$15,000.00
					050	Matrix Code	\$83,000.00
2021	38	2720	6630967	CTWY NJCAEF Housing & Foreclosure Prevention Education PY21	05U	LMC	\$22,798.86
2021	38	2720	6637250	CTWY NJCAEF Housing & Foreclosure Prevention Education PY21	05U	LMC	\$17,201.14
					05U	Matrix Code	\$40,000.00
Total						-	\$2,169,113.44

LINE 27 DETAIL: ACTIVITIES INCLUDED IN THE COMPUTATION OF LINE 27

Plan Year	IDIS Project	IDIS Activity	Voucher Number	Activity to prevent, prepare for and respon to Coronaviru	d Activity Name	Grant Number	Fund Type	Matrix Code	National Objective	Drawn Amount
2020	49	2750	6637283	No	PY20 Orange - Senior Transportation Bus	B20UC340101	EN	05A	LMC	\$70,000.00
2021	34	2716	6595098	No	CTWY-Jewish Family Service-House Calls Service for Frail Homebound Adults PY21	B18UC340101	EN	05A	LMC	\$10,000.00
2021	35	2717	6613084	No	CTWY-Jewish Vocational Services of MetroWest - Vocational Rehab Services PY21	B19UC340101	EN	05A	LMC	\$35,000.00
2021	39	2721	6595090	Yes	CTWY North Ward Center dba Casa Israel Medical Day Program PY21	B19UC340101	EN	05A	LMC	\$3,787.53
2021	39	2721	6595091	Yes	CTWY North Ward Center dba Casa Israel Medical Day Program PY21	B19UC340101	EN	05A	LMC	\$5,410.76
2021	39	2721	6595092	Yes	CTWY North Ward Center dba Casa Israel Medical Day Program PY21	B19UC340101	EN	05A	LMC	\$5,410.76
2021	39	2721	6595093	Yes	CTWY North Ward Center dba Casa Israel Medical Day Program PY21	B19UC340101	EN	05A	LMC	\$5,410.76
2021	39	2721	6595094	Yes	CTWY North Ward Center dba Casa Israel Medical Day Program PY21	B19UC340101	EN	05A	LMC	\$5,140.22
2021	39	2721	6595096	Yes	CTWY North Ward Center dba Casa Israel Medical Day Program PY21	B19UC340101	EN	05A	LMC	\$6,763.45
2021	39	2721	6597149	Yes	CTWY North Ward Center dba Casa Israel Medical Day Program PY21	B19UC340101	EN	05A	LMC	\$4,328.61
2021	39	2721	6597150	Yes	CTWY North Ward Center dba Casa Israel Medical Day Program PY21	B19UC340101	EN	05A	LMC	\$4,328.66
2021	39	2721	6631093	Yes	CTWY North Ward Center dba Casa Israel Medical Day Program PY21	B19UC340101	EN	05A	LMC	\$2,279.03
2021	39	2721	6631099	Yes	CTWY North Ward Center dba Casa Israel Medical Day Program PY21	B19UC340101	EN	05A	LMC	\$5,140.22
								05A	Matrix Code	\$163,000.00
2020	13	2647	6551373	No	Montclair-Strategic Mentoring/Brother to Brother Summer Youth Empowerment PY20	B20UC340101	EN	05D	LMC	\$1,467.50
2020	13	2647	6576824	No	Montclair-Strategic Mentoring/Brother to Brother Summer Youth Empowerment PY20	B20UC340101	EN	05D	LMC	\$1,166.00
2021	20	2729	6595097	No	Mont-MNDC OASIS Youth Empowerment Project PY21	B19UC340101	EN	05D	LMC	\$12,384.50
2021	20	2729	6637272	No	Mont-MNDC OASIS Youth Empowerment Project PY21	B19UC340101	EN	05D	LMC	\$2,615.50
2021	25	2733	6613085	No	Mont-Strategic Mentoring/Brother to Brother-Summer Youth Empowerment PY21	B19UC340101	EN	05D	LMC	\$3,191.25



Office of Community Planning and Development U.S. Department of Housing and Urban Development

Integrated Disbursement and Information System PR26 - CDBG Financial Summary Report

ESSEX COUNTY, NJ

DATE:	08-10-22
TIME:	21:05
DAGE	

PAGE:

Plan 'ear	IDIS Project	IDIS Activity	Voucher Number	prevent, prepare for, and respond to Coronavirus	Activity Name	Grant Number	Fund Type	Matrix Code	National Objective	Drawn Amoun
021	25	2733	6630959	No	Mont-Strategic Mentoring/Brother to Brother-Summer Youth	B19UC340101	EN	05D	LMC	\$1,808.75
021	26	2734	6595099	No	Empowerment PY21 Mont-Succeed2gether After School Tutoring Program PY21	B19UC340101	EN	05D	LMC	\$13,088.88
021	26	2734	6630969	No	Mont-Succeed2gether After School Tutoring Program PY21	B19UC340101	EN	05D	LMC	\$1,911.12
021	28	2735	6613126	No	West Orange-Bethany Center - Outreach for At-Risk Youth Academic	B19UC340101	EN	05D	LMC	
021	20	2700	0010120	110	Assistance PY21			000	Emo	\$46,126.50
021	28	2735	6630965	No	West Orange-Bethany Center - Outreach for At-Risk Youth Academic Assistance PY21	B19UC340101	EN	05D	LMC	\$2,873.50
021	31	2712	6613071	No	CTWY- Big Brother Big Sisters Mentoring Program PY21	B18UC340101	EN	05D	LMC	\$4,700.8
								05D	Matrix Code	\$91,334.35
021	30	2711	6637289	No	CTWY ARC of Essex County - Vehicle Acquisition PY21	B19UC340101	EN	05E	LMC	\$35,000.00
021	36	2718	6613081	No	CTWY Mental Health Association of Essex & Morris, Inc Vehicle	B18UC340101	EN	05E	LMC	\$2,000.00
021	36	2718	6613081	No	Replacement PY21 CTWY Mental Health Association of Essex & Morris, Inc Vehicle Replacement PY21	B19UC340101	EN	05E	LMC	\$27,000.00
								05E	Matrix Code	\$64,000.00
021	24	2732	6613073	No	Mont- Start Out Fresh (SOFIA) PY21	B19UC340101	EN	05G	LMC	\$4,621.00
021	24	2732	6630970	No	Mont- Start Out Fresh (SOFIA) PY21	B19UC340101	EN	05G	LMC	\$5,981.00
021	24	2732	6637058	No	Mont- Start Out Fresh (SOFIA) PY21	B19UC340101	EN	05G	LMC	\$4,398.0
021	33	2715	6597159	No	CTWY Family Service League - Rape Victim Service & Family Counseling	B19UC340101	EN	05G	LMC	\$22,531.1
021	33	2715	6630963	No	PY21 CTWY Family Service League - Rape Victim Service & Family Counseling PY21	B19UC340101	EN	05G	LMC	\$16,039.40
)21	33	2715	6637266	No	CTWY Family Service League - Rape Victim Service & Family Counseling PY21	B19UC340101	EN	05G	LMC	\$9,429.4
								05G	Matrix Code	\$63,000.00
021	37	2719	6613077	No	CTWY National Council of Jewish Women - Job Readiness PY21	B19UC340101	EN	05H	LMC	\$10,000.00
								05H	Matrix Code	\$10,000.00
021	44	2725	6595100	No	CTWY- Tenant Resource Center - Tenant Landlord Counseling PY21	B19UC340101	EN	05K	LMC	\$74,545.3
021	44	2725	6630973	No	CTWY- Tenant Resource Center - Tenant Landlord Counseling PY21	B19UC340101	EN	05K	LMC	\$25,454.62
								05K	Matrix Code	\$100,000.00
021	22	2730	6597212	No	Mont- Oaks Integrated Care, Inc Families Empowered Counseling Program PY21	B19UC340101	EN	05M	LMC	\$11,271.9
021	22	2730	6613063	No	Mont- Oaks Integrated Care, Inc Families Empowered Counseling Program PY21	B19UC340101	EN	05M	LMC	\$5,593.9
021	22	2730	6630966	No	Mont- Oaks Integrated Care, Inc Families Empowered Counseling Program PY21	B19UC340101	EN	05M	LMC	\$2,734.10
021	23	2731	6595190	No	Montclair-Family Promise of Essex County -Transitional Housing PY21	B19UC340101	EN	05M	LMC	\$12,250.00
021	23	2731	6613070	No	Montclair-Family Promise of Essex County -Transitional Housing PY21	B19UC340101	EN	05M	LMC	\$12,250.0
021	41	2724	6595102	No	CTWY Planned Parenthood HIV Testing PY21	B19UC340101	EN	05M	LMC	\$7,025.7
021	41	2724	6613066	No	CTWY Planned Parenthood HIV Testing PY21	B19UC340101	EN	05M	LMC	\$2,774.2
								05M	Matrix Code	\$53,900.00
021	29	2736	6613090	No	West Orange-Main Street Counseling-Mental Health Services PY21	B19UC340101	EN	050	LMC	\$12,500.0
021	29	2736	6637276	No	West Orange-Main Street Counseling-Mental Health Services PY21	B19UC340101	EN	050	LMC	\$12,500.0
021	32	2714	6630968	No	CTWY-Family Connections -Mental Health Services PY21	B19UC340101	EN	050	LMC	\$29,000.0
021	40	2723	6630972	No	CTWY Opportunity Project, Inc. Pre-Vocational Program PY21	B19UC340101	EN	050	LMC	\$5,833.34
021	40	2723	6664824	No	CTWY Opportunity Project, Inc. Pre-Vocational Program PY21	B19UC340101	EN	050	LMC	\$8,166.6
021	42	2726	6613079	No	CTWY-The Bridge, Inc - Behavioral Health Counseling PY21	B19UC340101	EN	050 050	LMC Matrix Code	\$15,000.00 \$83,000.00
021	38	2720	6630967	No	CTWY NJCAEF Housing & Foreclosure Prevention Education PY21	B19UC340101	EN	05U	LMC	\$83,000.0
)21)21	38	2720	6637250	No	CTWY NJCAEF Housing & Foreclosure Prevention Education PY21 CTWY NJCAEF Housing & Foreclosure Prevention Education PY21	B19UC340101	EN	05U 05U	LMC	\$22,790.0 \$17,201.1
521	50	2120	0037230		STWE REPORT FOR STORE OF CONTRACT OF CONTRACT.	21000040101	L . 1	05U 05U	Matrix Code	\$40,000.00
				No	Activity to provent prepare for and respond to Corect states			050		
				No	Activity to prevent, prepare for, and respond to Coronavirus				_	\$620,234.3
				Yes	Activity to prevent, prepare for, and respond to Coronavirus					\$48,000.00

LINE 37 DETAIL: ACTIVITIES INCLUDED IN THE COMPUTATION OF LINE 37

Plan Year	IDIS Project	IDIS Activity	Voucher Number	Activity Name	Matrix Code	National Objective	Drawn Amount
2020	43	2669	6637478	Countywide Planning & Administration PY20	21A		\$595.96
2020	43	2669	6637479	Countywide Planning & Administration PY20	21A		\$655.56
2020	43	2669	6637480	Countywide Planning & Administration PY20	21A		\$655.56
2020	43	2669	6637481	Countywide Planning & Administration PY20	21A		\$655.56
2020	43	2669	6637482	Countywide Planning & Administration PY20	21A		\$625.76
2020	43	2669	6637484	Countywide Planning & Administration PY20	21A		\$34,500.00
2020	43	2669	6637485	Countywide Planning & Administration PY20	21A		\$373.92
2020	43	2669	6637486	Countywide Planning & Administration PY20	21A		\$373.92

Nº CAL
SPARTMENT OF HOLE
I'S I
10 Contraction
CARAN DEVELOPH

Office of Community Planning and Development U.S. Department of Housing and Urban Development Integrated Disbursement and Information System

DATE: 08-10-22 TIME: 21:05 PAGE:

5

PR26 - CDBG Financial Summary Report

Program Year 2021

ESSEX COUNTY, NJ

Plan Year	IDIS Project	IDIS Activity	Voucher Number	Activity Name	Matrix Code	National Objective	Drawn Amount
2020	43	2669	6637488	Countywide Planning & Administration PY20	21A		\$373.92
2020	43	2669	6637489	Countywide Planning & Administration PY20	21A		\$373.92
2020	43	2669	6637490	Countywide Planning & Administration PY20	21A		\$372.97
2020	43	2669	6637491	Countywide Planning & Administration PY20	21A		\$385.84
2020	43 43	2669 2669	6637492 6637495	Countywide Planning & Administration PY20	21A 21A		\$385.84 \$385.84
2020 2020	43 43	2669	6637495 6637496	Countywide Planning & Administration PY20 Countywide Planning & Administration PY20	21A 21A		\$385.84
2020	43	2669	6637497	Countywide Planning & Administration PY20	21A 21A		\$313.50
2020	43	2669	6637498	Countywide Planning & Administration PY20	21A		\$900.00
2020	43	2669	6637499	Countywide Planning & Administration PY20	21A		\$3,745.00
2020	43	2669	6637500	Countywide Planning & Administration PY20	21A		\$159.03
2020	43	2669	6637503	Countywide Planning & Administration PY20	21A		\$715.92
2020	43	2669	6637504	Countywide Planning & Administration PY20	21A		\$735.48
2020	43	2669	6637506	Countywide Planning & Administration PY20	21A		\$28.75
2020	43	2669	6637511	Countywide Planning & Administration PY20	21A		\$625.76
2020	43	2669	6637515	Countywide Planning & Administration PY20	21A		\$10.62
2020	43	2669 2669	6637516	Countywide Planning & Administration PY20	21A		\$44.40 \$63.45
2020 2020	43 43	2669	6637517 6637519	Countywide Planning & Administration PY20 Countywide Planning & Administration PY20	21A 21A		\$364.98
2020	43	2669	6637520	Countywide Planning & Administration PY20	21A 21A		\$123.56
2020	43	2669	6637521	Countywide Planning & Administration PY20	21A		\$194.80
2020	43	2669	6637522	Countywide Planning & Administration PY20	21A		\$279.50
2020	43	2669	6637524	Countywide Planning & Administration PY20	21A		\$325.78
2020	43	2669	6637525	Countywide Planning & Administration PY20	21A		\$409.22
2020	43	2669	6637527	Countywide Planning & Administration PY20	21A		\$316.66
2020	43	2669	6637528	Countywide Planning & Administration PY20	21A		\$64.95
2020	43	2669	6637529	Countywide Planning & Administration PY20	21A		\$75.40
2020	43	2669	6637531	Countywide Planning & Administration PY20	21A		\$84.00
2020	43	2669	6637532	Countywide Planning & Administration PY20	21A		\$15.54
2020 2020	43 43	2669 2669	6637575 6637576	Countywide Planning & Administration PY20	21A 21A		\$655.56 \$655.56
2020	43 43	2669	6637578	Countywide Planning & Administration PY20 Countywide Planning & Administration PY20	21A 21A		\$655.56
2020	43	2669	6637582	Countywide Planning & Administration PY20	21A		\$655.56
2020	43	2669	6637583	Countywide Planning & Administration PY20	21A		\$655.56
2020	43	2669	6637584	Countywide Planning & Administration PY20	21A		\$350.00
2020	43	2669	6637585	Countywide Planning & Administration PY20	21A		\$369.50
2020	43	2669	6637587	Countywide Planning & Administration PY20	21A		\$369.50
2020	43	2669	6637588	Countywide Planning & Administration PY20	21A		\$369.49
2020	43	2669	6637589	Countywide Planning & Administration PY20	21A		\$366.30
2020	43	2669	6637591	Countywide Planning & Administration PY20	21A		\$369.50
2020	43	2669	6637594	Countywide Planning & Administration PY20	21A		\$369.50
2020 2020	43 43	2669 2669	6637595 6637596	Countywide Planning & Administration PY20 Countywide Planning & Administration PY20	21A 21A		\$369.50 \$369.50
2020	43	2669	6637598	Countywide Planning & Administration PY20	21A 21A		\$380.84
2020	43	2669	6637599	Countywide Planning & Administration PY20	21A 21A		\$380.84
2020	43	2669	6637600	Countywide Planning & Administration PY20	21A		\$380.84
2020	43	2669	6637601	Countywide Planning & Administration PY20	21A		\$380.84
2020	43	2669	6637603	Countywide Planning & Administration PY20	21A		\$380.84
2020	43	2669	6637605	Countywide Planning & Administration PY20	21A		\$380.84
2020	43	2669	6637607	Countywide Planning & Administration PY20	21A		\$380.84
2020	43	2669	6637609	Countywide Planning & Administration PY20	21A		\$2,250.00
2020	43	2669	6637610	Countywide Planning & Administration PY20	21A		\$380.84
2020	43	2669	6637611	Countywide Planning & Administration PY20	21A		\$90.00
2020	43	2669	6637612	Countywide Planning & Administration PY20	21A 21A		\$232.60 \$232.60
2020 2020	43 43	2669 2669	6637613 6637614	Countywide Planning & Administration PY20 Countywide Planning & Administration PY20	21A 21A		\$232.00
2020	43	2669	6637615	Countywide Planning & Administration PY20	21A		\$412.00
2020	43	2669	6637616	Countywide Planning & Administration PY20	21A		\$420.00
2020	43	2669	6637617	Countywide Planning & Administration PY20	21A		\$234.96
2020	43	2669	6637618	Countywide Planning & Administration PY20	21A		\$573.40
2020	43	2669	6637619	Countywide Planning & Administration PY20	21A		\$525.46
2020	43	2669	6637620	Countywide Planning & Administration PY20	21A		\$133.20
2020	43	2669	6637621	Countywide Planning & Administration PY20	21A		\$254.71
2020	43	2669	6637622	Countywide Planning & Administration PY20	21A		\$343.95
2020	43	2669	6637623	Countywide Planning & Administration PY20	21A		\$42.64
2020	43	2669	6637624	Countywide Planning & Administration PY20	21A		\$260.66
2020	43	2669	6637625	Countywide Planning & Administration PY20	21A		\$659.60 \$1,210.20
2020	43	2669	6637626	Countywide Planning & Administration PY20	21A		\$1,319.20
2020 2020	43 43	2669 2669	6637628 6637629	Countywide Planning & Administration PY20	21A 21A		\$486.80 \$463.90
2020	43 43	2669 2669	6637629 6637630	Countywide Planning & Administration PY20 Countywide Planning & Administration PY20	21A 21A		\$463.90 \$34.16
2020	чJ	2007	00070000		217		ψυ η . τυ

MENTOF	Office of Community Planning and Development	DATE:	08-10-22
A Cores	U.S. Department of Housing and Urban Development	TIME:	21:05
× ² 0	Integrated Disbursement and Information System	PAGE:	6
SING LASS	PR26 - CDBG Financial Summary Report		
A DENELOPA	Program Year 2021		

ESSEX COUNTY, NJ

Plan Year	IDIS Project	IDIS Activity	Voucher Number	Activity Name	Matrix Code	National Objective	Drawn Amount
2020	43	2669	6637631	Countywide Planning & Administration PY20	21A		\$395.38
2020	43	2669	6637632	Countywide Planning & Administration PY20	21A		\$64.95
2020	43	2669	6637634	Countywide Planning & Administration PY20	21A		\$74.26
2020	43	2669	6637635	Countywide Planning & Administration PY20	21A		\$51.80
2020	43	2669	6637636	Countywide Planning & Administration PY20	21A		\$170.46
2020	43	2669	6637637	Countywide Planning & Administration PY20	21A		\$53.19
2020	43	2669	6637638	Countywide Planning & Administration PY20	21A		\$78.32
2020	43	2669	6637639	Countywide Planning & Administration PY20	21A		\$156.80
2020	43	2669	6637640	Countywide Planning & Administration PY20	21A		\$76.16
2020	43	2669	6637641	Countywide Planning & Administration PY20	21A		\$122.96
2020	43	2669	6637642	Countywide Planning & Administration PY20	21A		\$254.72
2020	43	2669	6637643	Countywide Planning & Administration PY20	21A		\$110.17
2020	43	2669	6637748	Countywide Planning & Administration PY20	21A		\$595.96
					21A	Matrix Code	\$71,813.93
Total						_	\$71,813.93

ATMENTOR	Office of Community Planning and Development	DATE:	08-10-22
48 ^{An} 11 1 40C	U.S. Department of Housing and Urban Development	TIME:	21:06
J'NG	Integrated Disbursement and Information System	PAGE:	1
	PR26 - CDBG-CV Financial Summary Report		
	ESSEX COUNTY, NJ		
AN DEVELO			

PART I: SUMMARY OF CDBG-CV RESOURCES	
01 CDBG-CV GRANT	5,788,541.00
02 FUNDS RETURNED TO THE LINE-OF-CREDIT	0.00
03 FUNDS RETURNED TO THE LOCAL CDBG ACCOUNT	0.00
04 TOTAL AVAILABLE (SUM, LINES 01-03)	5,788,541.00
PART II: SUMMARY OF CDBG-CV EXPENDITURES	
05 DISBURSEMENTS OTHER THAN SECTION 108 REPAYMENTS AND PLANNING/ADMINISTRATION	253,484.62
06 DISBURSED IN IDIS FOR PLANNING/ADMINISTRATION	0.00
07 DISBURSED IN IDIS FOR SECTION 108 REPAYMENTS	0.00
08 TOTAL EXPENDITURES (SUM, LINES 05 - 07)	253,484.62
09 UNEXPENDED BALANCE (LINE 04 - LINE8)	5,535,056.38
PART III: LOWMOD BENEFIT FOR THE CDBG-CV GRANT	
10 EXPENDED FOR LOW/MOD HOUSING IN SPECIAL AREAS	0.00
11 EXPENDED FOR LOW/MOD MULTI-UNIT HOUSING	0.00
12 DISBURSED FOR OTHER LOW/MOD ACTIVITIES	253,484.62
13 TOTAL LOW/MOD CREDIT (SUM, LINES 10 - 12)	253,484.62
14 AMOUNT SUBJECT TO LOW/MOD BENEFIT (LINE 05)	253,484.62
15 PERCENT LOW/MOD CREDIT (LINE 13/LINE 14)	100.00%
PART IV: PUBLIC SERVICE (PS) CALCULATIONS	
16 DISBURSED IN IDIS FOR PUBLIC SERVICES	169,595.83
17 CDBG-CV GRANT	5,788,541.00
18 PERCENT OF FUNDS DISBURSED FOR PS ACTIVITIES (LINE 16/LINE 17)	2.93%
PART V: PLANNING AND ADMINISTRATION (PA) CAP	
19 DISBURSED IN IDIS FOR PLANNING/ADMINISTRATION	0.00
20 CDBG-CV GRANT	5,788,541.00
21 PERCENT OF FUNDS DISBURSED FOR PA ACTIVITIES (LINE 19/LINE 20)	0.00%



LINE 10 DETAIL: ACTIVITIES TO CONSIDER IN DETERMINING THE AMOUNT TO ENTER ON LINE 10 Report returned no data.

LINE 11 DETAIL: ACTIVITIES TO CONSIDER IN DETERMINING THE AMOUNT TO ENTER ON LINE 11 Report returned no data.

LINE 12 DETAIL: ACTIVITIES INCLUDED IN THE COMPUTATION OF LINE 12

Plan Year	IDIS Project	IDIS Activity	Voucher Number	Activity Name	Matrix Code	National Objective	Drawn Amount
2020	59	2697	6661419	Essex County Legal Aid Association PY20 CDBG-CV	05C	LMC	\$18,197.50
		2698	6630883	Family Connections - Counseling Services - PY20 CDBG-CV	05O	LMC	\$30,600.00
			6659763	Family Connections - Counseling Services - PY20 CDBG-CV	05O	LMC	\$5,400.00
			6660405	Family Connections - Counseling Services - PY20 CDBG-CV	05O	LMC	\$4,077.00
		2699	6597173	Family Promise - Case Mgmt for homeless/at risk of homelessness persons PY20 CDBG-CV	03E	LMC	\$2,099.76
			6613105	Family Promise - Case Mgmt for homeless/at risk of homelessness persons PY20 CDBG-CV	03E	LMC	\$3,230.40
			6613109	Family Promise - Case Mgmt for homeless/at risk of homelessness persons PY20 CDBG-CV	03E	LMC	\$3,230.40
			6630908	Family Promise - Case Mgmt for homeless/at risk of homelessness persons PY20 CDBG-CV	03E	LMC	\$4,845.60
			6659756	Family Promise - Case Mgmt for homeless/at risk of homelessness persons PY20 CDBG-CV	03E	LMC	\$2,768.64
			6659757	Family Promise - Case Mgmt for homeless/at risk of homelessness persons PY20 CDBG-CV	03E	LMC	\$3,460.80
			6659759	Family Promise - Case Mgmt for homeless/at risk of homelessness persons PY20 CDBG-CV	03E	LMC	\$5,060.80
		2700	6630911	Family Service League - counseling for domestic violence victims - PY20 CDBG-CV	05G	LMC	\$10,297.49
			6630928	Family Service League - counseling for domestic violence victims - PY20 CDBG-CV	05G	LMC	\$10,851.17
		2701	6630878	Housing & Neighborhood Development Services (HANDS)-Financial Consulting -PY20-CDBG-CV	03E	LMC	\$6,150.00
		2702	6659751	Isaiah House - Managing Shelter during pandemic- PY20-CDBG-CV	03C	LMC	\$7,146.17
	27		6659754	Isaiah House - Managing Shelter during pandemic- PY20-CDBG-CV	03C	LMC	\$29,715.00
		2703	6613115	Main Street Counseling Ctr counseling underserved Hispanic population - PY20 CDBG-CV	05O	LMC	\$10,500.00
			6630889	population - PY20 CDBG-CV	05O	LMC	\$31,500.00
		2704	6597175	NJ Citizen Action Education Fund- Housing & Economic Security project- PY20 CDBG-CV	05U	LMC	\$670.73
			6659761	NJ Citizen Action Education Fund- Housing & Economic Security project- PY20 CDBG-CV	05U	LMC	\$2,501.94
		2707	6597174	The ARC of Essex County-service developmentally disabled residents of group home-PY20 CDBG-CV	05B	LMC	\$45,000.00
		2708	6630879	United Community Corp- servicing seniors during pandemic PY20- CDBGCV	03A	LMC	\$2,189.46
			6630880	United Community Corp- servicing seniors during pandemic PY20- CDBGCV	03A	LMC	\$2,189.46
			6630881	United Community Corp- servicing seniors during pandemic PY20- CDBGCV	03A	LMC	\$2,189.46
			6630891	United Community Corp- servicing seniors during pandemic PY20- CDBGCV	03A	LMC	\$2,189.46
			6659764	United Community Corp- servicing seniors during pandemic PY20- CDBGCV	03A	LMC	\$7,423.38
Total							\$253,484.62

LINE 16 DETAIL: ACTIVITIES INCLUDED IN THE COMPUTATION OF LINE 16

Plan Year	IDIS Project	IDIS Activity	Voucher Number	Activity Name	Matrix Code	National Objective	Drawn Amount
2020	59	2697	6661419	Essex County Legal Aid Association PY20 CDBG-CV	05C	LMC	\$18,197.50
		2698	6630883	Family Connections - Counseling Services - PY20 CDBG-CV	05O	LMC	\$30,600.00

2020	59	2698	6659763	Family Connections - Counseling Services - PY20 CDBG-CV	05O	LMC	\$5,400.00
Plan Year	IDIS Project	IDIS Activity	Voucher Number	Activity Name	Matrix Code	National Objective	Drawn Amount
CIRBAN D	EVELOPH			ESSEX COUNTY, NJ			
AND			PR26 - CDBG-CV Financial Summary Report				
A UISING				Integrated Disbursement and Information System		PAGE:	3
				U.S. Department of Housing and Urban Development		TIME:	21:06
RTME	NTOF			Office of Community Planning and Development		DATE:	08-10-22

Plan Year	IDIS Project	IDIS Activity	Voucher Number	Activity Name	Matrix Code	National Objective	Drawn Amount
2020	59	2698	6659763	Family Connections - Counseling Services - PY20 CDBG-CV	05O	LMC	\$5,400.00
			6660405	Family Connections - Counseling Services - PY20 CDBG-CV	05O	LMC	\$4,077.00
		2700	6630911	Family Service League - counseling for domestic violence victims - PY20 CDBG-CV	05G	LMC	\$10,297.49
			6630928	Family Service League - counseling for domestic violence victims - PY20 CDBG-CV	05G	LMC	\$10,851.17
		2703	6613115	Main Street Counseling Ctr counseling underserved Hispanic population - PY20 CDBG-CV	05O	LMC	\$10,500.00
			6630889	Main Street Counseling Ctr counseling underserved Hispanic population - PY20 CDBG-CV	05O	LMC	\$31,500.00
		2704	6597175	NJ Citizen Action Education Fund- Housing & Economic Security project- PY20 CDBG-CV	05U	LMC	\$670.73
			6659761	NJ Citizen Action Education Fund- Housing & Economic Security project- PY20 CDBG-CV	05U	LMC	\$2,501.94
		2707	6597174	The ARC of Essex County-service developmentally disabled residents of group home-PY20 CDBG-CV	05B	LMC	\$45,000.00
Total							\$169,595.83

LINE 19 DETAIL: ACTIVITIES INCLUDED IN THE COMPUTATION OF LINE 19

Report returned no data.

DATE: 8/11/2022 TIME: 9:26:23 AM PAGE: 1/20

State Code	Grantee	IDIS Activity ID	Plan Year	Activity to prevent, prepare for, and respond to Coronavirus	Activity Name
NJ	ESSEX COUNTY	2709	2021	No	Belleville PY21 Water Main Relining & Valve Replacement
NJ	ESSEX COUNTY	2710	2021	No	Montclair Shared Housing Association PY21
NJ	ESSEX COUNTY	2711	2021	No	CTWY ARC of Essex County - Vehicle Acquisition PY21
NJ	ESSEX COUNTY	2712	2021	No	CTWY- Big Brother Big Sisters Mentoring Program PY21
NJ	ESSEX COUNTY	2713	2021	No	CTWY-Essex County DPW Road Reconst. So Orange Av from Speedway to Stuyvesant PY21
NJ	ESSEX COUNTY	2714	2021	No	CTWY-Family Connections -Mental Health Services PY21
NJ	ESSEX COUNTY	2715	2021	No	CTWY Family Service League - Rape Victim Service & Family Counseling PY21

1 1/20

DATE: 8/11/2022 TIME: 9:26:23 AM PAGE: 2/20

	, ,			1
Activity Description	Matrix Code	Matrix Code Description	Activity Status	National Objective Code
 Water Main Relining & Valve replacements for roads contained within Census Tract 147 that require water main rehabilitation, including sections along Newark Ave(Magnolia St. to Watsessing Av), Rocco St. (Newark Ave to Newcomb St), Cuozzo St, Brighton Ave (Sanford Av to Newark Av), Watsessing Av (Newark Av to Sanford Av), Kimball St, Forest Ave & Highland Av. Current water mains are experiencing a reduction in internal diameter due to various corrosion by products. This improvement will improve the water quality, increase the water system's resiliency & longevity of the aging pipes, decrease the likelyhood of future water main breaks & improve the overall water system maintenance. There will be an improvement in the hydraulic capacity of the distribution system which improves flow to fire hydrants & overall water quality & reliability. 	03J	Water/Sewer Improvements	Open	LMA
Reconstruction outdoor patio for senior residential home at 27 Hillside Ave., Montclair; current patio is in major disrepair and is not accommodating for senior residents.	14B	Rehab; Multi-Unit Residential	Open	LMH
Purchase ADA 12 passenger handicap accessible vehicle to transport its day program clients who have intellectual & developmental disabilities.	05E	Transportation Services	Completed	LMC
Mentoring Program for youths aged 5 to 18 from low to moderate income families. Program will serve 30 youths in mentoring relationships & their parentguardian who meet CDBG income eligibility & reside in Essex County and are struggling with various risk factors.	05D	Youth Services	Open	LMC
Mill & pave various E.C. roads, replacing existing pavement markings, sidewalk & curb work necessary for installation of handicap ramps & detectable warning surfaces, loop detector work, sawing & sealing of joints in Hot Mix Asphalt overlay, drainage improvements including but not limited to reset, repair & reconstruct inlets & manholes, cleaning of drainage structures & other incidental improvements.	03K	Street Improvements	Open	LMA
Provide access to licensed psychiatrics care which is fundamental to outpatient services. Provide services & counseling to low to moderate income residents countywide via its psychiatric outpatient program.	050	Mental Health Services	Completed	LMC
Family Service League consists of 2 programs; Counseling Program & SAVE of Essex County Program, the State of NJ designated sexual violence program for Essex County. SAVE provides a 24 hr. emergency hotline, victim accompaniments, counseling for sexualdomestic violence survivors & their significant others. Crisis intervention services will also be provided to victims via a 24 hour emergency hotline & victim accompaniments at hospitals & police departments.	05G	Battered and Abused Spouses	Completed	LMC

DATE: 8/11/2022 TIME: 9:26:23 AM PAGE: 3/20

Address Sequence	Activity Address 1	Activity Address 2	Activity Address 3	City	State
1	152 Washington Ave	152 Washington St.		Belleville	NJ
1	27 Hillside Ave			Montclair	NJ
1	123 Naylon Ave			Livingston	NJ
1	500 Broad St			Newark	NJ
1	900 Bloomfield Ave			Verona	NJ
1	395 S Center St			Orange	NJ
1	440 Franklin St Ste 200	Suite 200		Bloomfield	NJ

3

3/20

DATE: 8/11/2022 TIME: 9:26:23 AM PAGE: 4/20

Zip5	Zip4	Initial Funding Date	Completion Date	Date Of Last Draw	Funded Amount	Drawn Amount	Balance	Number Persons Assisted
07109	2589	01/31/2022			\$335,000.00	\$0.00	\$335,000.00	
07042	2164	01/31/2022			\$8,000.00	\$0.00	\$8,000.00	
07039	1005	01/31/2022	05/31/2022	05/25/2022	\$35,000.00	\$35,000.00	\$0.00	115
07102	3112	02/01/2022		03/28/2022	\$10,000.00	\$4,700.85	\$5,299.15	
07044	1381	02/01/2022			\$1,200,000.00	\$0.00	\$1,200,000.00	
07050	3205	02/01/2022	05/10/2022	05/10/2022	\$29,000.00	\$29,000.00	\$0.00	98
07003	4379	02/01/2022	05/31/2022	05/25/2022	\$48,000.00	\$48,000.00	\$0.00	406

DATE: 8/11/2022 TIME: 9:26:23 AM PAGE: 5/20

Number of Households	FTE Jobs Created Retained	Actual Units

DATE: 8/11/2022 TIME: 9:26:23 AM PAGE: 6/20

PRUZ - CDBG and CDBG-CV Activity Detail Report						
State Code	Grantee	IDIS Activity ID	Plan Year	Activity to prevent, prepare for, and respond to Coronavirus	Activity Name	
NJ	ESSEX COUNTY	2716	2021	No	CTWY-Jewish Family Service-House Calls Service for Frail Homebound Adults PY21	
NJ	ESSEX COUNTY	2717	2021	No	CTWY-Jewish Vocational Services of MetroWest - Vocational Rehab Services PY21	
NJ	ESSEX COUNTY	2718	2021	No	CTWY Mental Health Association of Essex & Morris, Inc Vehicle Replacement PY21	
NJ	ESSEX COUNTY	2719	2021	No	CTWY National Council of Jewish Women - Job Readiness PY21	
NJ	ESSEX COUNTY	2720	2021	No	CTWY NJCAEF Housing & Foreclosure Prevention Education PY21	
NJ	ESSEX COUNTY	2721	2021	Yes	CTWY North Ward Center dba Casa Israel Medical Day Program PY21	
NJ	ESSEX COUNTY	2722	2021	No	CTWY-Northwest Essex Community Healthcare-Roof Rehabilitation PY21	
NJ	ESSEX COUNTY	2723	2021	No	CTWY Opportunity Project, Inc. Pre-Vocational Program PY21	
NJ	ESSEX COUNTY	2724	2021	No	CTWY Planned Parenthood HIV Testing PY21	
NJ	ESSEX COUNTY	2725	2021	No	CTWY- Tenant Resource Center - Tenant Landlord Counseling PY21	
NJ	ESSEX COUNTY	2726	2021	No	CTWY-The Bridge, Inc - Behavioral Health Counseling PY21	
NJ	ESSEX COUNTY	2727	2021	No	Countywide - Wynonas House - Family Resource Center Masonry PY21	

DATE: 8/11/2022 TIME: 9:26:23 AM PAGE: 7/20

Activity Description	Matrix Code	Matrix Code Description	Activity Status	National Objective Code
House Calls is an integrated approach to the provisions of case management, mental health, health education & healthcare services for frail, homebound older adults.	05A	Senior Services	Completed	LMC
JVS provides vocational rehabilitation services to help adults who have physical, intellectual andor developmental disabilities prepare for, searchfindgetkeep and excel in a job. At least 75% of our program participants are low-income & 90% are residents of Essex County.	05A	Senior Services	Completed	LMC
Vehicle replacement will assure the sustainability of critical transportation needs for those with severe and persistent mental illness.	05E	Transportation Services	Completed	LMC
NCJW provides job readiness, career planning & job training to lower income displaced homemakers & their families throughout Essex County. Most clients are single heads of households and are raising their families without any spousal support. They must improve their skills in order to find adequate employment.	05H	Employment Training	Completed	LMC
NJCAEF Housing & Foreclosure prevention education, outreach & counseling project for Essex County Residents provides free direct housing & foreclosure education, outreach & counseling services to promote & help LMI renters, homebuyers & homeowners get access fair & affordable housing.	05U	Housing Counseling	Completed	LMC
Medical Day Program based on individual's medicalhealth condition is designed to meet the needs of the population served. The ongoing monitoring of our nursing staff insures that medicalclinical needs of our elderlydisabled clients are met.	05A	Senior Services	Completed	LMC
Rehabilitate roof to seal and eliminate water leaks for the Northwest Essex Community Healthcare facility Belleville site.	03P	Health Facilities	Open	LMC
Serving those with brain injuries. Individuals with such disabilities are in great need of repetition, high level of individual support and structure.	05O	Mental Health Services	Completed	LMC
STI or HIV testing for patients who do not have access to these types of testing	05M	Health Services	Completed	LMC
Provides information, counseling & referrals to consumers as to their rights, and establishing workable relationships between tenants and landlords.	05K	Tenant/Landlord Counseling	Completed	LMC
The Bridge delivers mental health services for Essex County residents with low to moderate income that have no insurance or other funding source.	050	Mental Health Services	Completed	LMC
Rehabilitation of masonry along West & South sides of facility at 185 Washington St. to mitigate water intrusion at Wynona's Child Advocacy Center.	03Q	Abused and Neglected Children Facilities	Open	LMC

DATE: 8/11/2022 TIME: 9:26:23 AM PAGE: 8/20

Address Sequence	Activity Address 1	Activity Address 2	Activity Address 3	City	State
1	219 S Orange Ave			South Orange	NJ
1	83 Walnut St			Montclair	NJ
1	33 S Fullerton Ave			Montclair	NJ
1	70 S Orange Ave Ste 120			Livingston	NJ
1	625 Broad St Ste 270			Newark	NJ
1	346 Mount Prospect Ave			Newark	NJ
1	570 Belleville Ave			Belleville	NJ
1	60 E Willow St			Millburn	NJ
1	29 N Fullerton Ave			Montclair	NJ
1	50 S Clinton St			East Orange	NJ
1	860 Bloomfield Ave			West Caldwell	NJ
1	185 Washington St			Newark	NJ

DATE: 8/11/2022 TIME: 9:26:23 AM PAGE: 9/20

Zip5	Zip4	Initial Funding Date	Completion Date	Date Of Last Draw	Funded Amount	Drawn Amount	Balance	Number Persons Assisted
07079	2200	02/01/2022	05/31/2022	02/09/2022	\$10,000.00	\$10,000.00	\$0.00	127
07042	4026	02/01/2022	05/31/2022	03/28/2022	\$35,000.00	\$35,000.00	\$0.00	491
07042	3358	02/01/2022	05/31/2022	03/28/2022	\$29,000.00	\$29,000.00	\$0.00	644
07039	4917	02/01/2022	05/31/2022	03/28/2022	\$10,000.00	\$10,000.00	\$0.00	132
07102	4418	02/01/2022	05/31/2022	05/25/2022	\$40,000.00	\$40,000.00	\$0.00	175
07104	5788	02/01/2022	05/31/2022	05/10/2022	\$48,000.00	\$48,000.00	\$0.00	153
07109	1308	02/01/2022			\$35,000.00	\$0.00	\$35,000.00	
07041	1438	02/01/2022	05/31/2022	08/02/2022	\$14,000.00	\$14,000.00	\$0.00	45
07042	3464	02/01/2022	03/29/2022	03/28/2022	\$9,800.00	\$9,800.00	\$0.00	1,613
07018	3120	02/01/2022	05/31/2022	05/10/2022	\$100,000.00	\$100,000.00	\$0.00	359
07006	7106	02/02/2022	03/29/2022	03/28/2022	\$15,000.00	\$15,000.00	\$0.00	57
07102	3011	02/02/2022			\$50,000.00	\$0.00	\$50,000.00	

DATE: 8/11/2022 TIME: 9:26:23 AM PAGE: 10/20

Number of Households	FTE Jobs Created Retained	Actual Units

DATE: 8/11/2022 TIME: 9:26:23 AM PAGE: 11/20

State Code	Grantee	IDIS Activity ID	Plan Year	Activity to prevent, prepare for, and respond to Coronavirus	Activity Name
NJ	ESSEX COUNTY	2729	2021	No	Mont-MNDC OASIS Youth Empowerment Project PY21
NJ	ESSEX COUNTY	2730	2021	No	Mont- Oaks Integrated Care, Inc Families Empowered Counseling Program PY21
NJ	ESSEX COUNTY	2731	2021	No	Montclair-Family Promise of Essex County -Transitional Housing PY21
NJ	ESSEX COUNTY	2732	2021	No	Mont- Start Out Fresh (SOFIA) PY21
NJ	ESSEX COUNTY	2733	2021	No	Mont-Strategic Mentoring/Brother to Brother-Summer Youth Empowerment PY21
NJ	ESSEX COUNTY	2734	2021	No	Mont-Succeed2gether After School Tutoring Program PY21
NJ	ESSEX COUNTY	2735	2021	No	West Orange-Bethany Center - Outreach for At-Risk Youth Academic Assistance PY21

DATE: 8/11/2022 TIME: 9:26:23 AM PAGE: 12/20

		•		
Activity Description	Matrix Code	Matrix Code Description	Activity Status	National Objective Code
Project Oasis Youth Empowerment Projects targets the youth ages 13-21 years of age. Programs are designed to develop our youth through classroom instruction, internships, employment, recreation, education & cultural awareness.	05D	Youth Services	Completed	LMC
Cope was merged into Oaks Intergrated Care, Inc after the application was submittedapproved. Counseling program is an intense targeted intervention and support program for extremely low and low income Montclair residents who are homeless or at risk of becoming homeless who are struggling with substance abuse & mental health issues which interfere with their ability to function effectively consistently. The goal is to strengthen family stability and reduce the risk of homelessness.	05M	Health Services	Completed	LMC
Having lost their home, parents & children com to Family Promise in crisis needing a safe place to sleep, meals to eat and compassion. Their network provides resources so that families can focus on moving forward. Case management team works with families to set milestones & connect them with the resources they need to get back on their feet such as job referral, housing assistance, budget workshop or counseling. The goal is to help families find a home as quickly as possible while providing the services they need to become stable enough to secure and maintain it.	05M	Health Services	Completed	LMC
Sofia's Soar to Success Program provides free workshops to Domestic Violence victims & survivors to help in the process of emotional healing & building financial independence. Motivational & Financial Independence speakers help clients in building self esteem & to stimulate creativity.	05G	Battered and Abused Spouses	Completed	LMC
Provides a Youth Mentoring & Enrichment program for disadvantaged youths providing them opportunities to obtain life skills that will enable them to become productive members of society and improve their lives. Success of the program will be measured by improvement in graduation rates, grades & behavior. Additional measures of success will include improved self esteem, healthier relationships and life choices.	05D	Youth Services	Completed	LMC
Academic Recovery After Pandemic program includes after school Tutoring and both after school & summer enrichment programs for students from low income families	05D	Youth Services	Completed	LMC
The Bethany Center is starting a formal academic assistance program that can effectively improve the reading, language arts and mathematic standing of at-risk students in the urban rim of West Orange.Pre and post program skills assessments and self reported information help to evaluate youth's behavior & success.	05D	Youth Services	Completed	LMC

DATE: 8/11/2022 TIME: 9:26:23 AM PAGE: 13/20

Address Sequence	Activity Address 1	Activity Address 2	Activity Address 3	City	State
1	228 Bloomfield Ave			Montclair	NJ
1	104 Bloomfield Ave			Montclair	NJ
1	46 Park St			Montclair	NJ
1	11 Pine St			Montclair	NJ
1	11 Pine St			Montclair	NJ
1	11 Pine St			Montclair	NJ
1	30 Ashwood Ter			West Orange	NJ

DATE: 8/11/2022 TIME: 9:26:23 AM PAGE: 14/20

Initial Funding Date Of Last Number Zip5 Zip4 **Completion Date** Date Draw Persons Funded Amount **Drawn Amount** Assisted Balance 4702 \$0.00 75 07042 02/02/2022 05/31/2022 05/25/2022 \$15,000.00 \$15,000.00 07042 4723 02/02/2022 05/31/2022 05/10/2022 \$19,600.00 \$19,600.00 \$0.00 162 07042 3441 02/02/2022 05/31/2022 03/28/2022 \$24,500.00 \$0.00 250 \$24,500.00 07042 4346 02/02/2022 05/31/2022 05/25/2022 \$15,000.00 \$15,000.00 \$0.00 901 07042 4346 02/02/2022 05/31/2022 05/10/2022 \$5,000.00 \$0.00 38 \$5,000.00 07042 02/02/2022 4346 05/31/2022 05/10/2022 \$15,000.00 \$15,000.00 \$0.00 307 07052 5902 02/02/2022 05/31/2022 05/10/2022 \$49,000.00 \$49,000.00 \$0.00 16

DATE: 8/11/2022 TIME: 9:26:23 AM PAGE: 15/20

Number of Households	FTE Jobs Created Retained	Actual Units

DATE: 8/11/2022 TIME: 9:26:23 AM PAGE: 16/20

State Code	Grantee	IDIS Activity ID	Plan Year	Activity to prevent, prepare for, and respond to Coronavirus	Activity Name
NJ	ESSEX COUNTY	2736	2021	No	West Orange-Main Street Counseling-Mental Health Services PY21
NJ	ESSEX COUNTY	2754	2021	No	PY21 Fairfield - ADA accessible Curbs & Sidewalks Knoll Rd & section Long Acres Rd
NJ	ESSEX COUNTY	2755	2021	No	PY22 Nutley-Resurfacing Gless Ave from Harrison St to Belleville Municipal border
NJ	ESSEX COUNTY	2756	2021	No	PY21 West Caldwell - ADA compliant rest rooms & entry door at Recreation Building
NJ	ESSEX COUNTY	2757	2021	No	PY21 Caldwell - ADA Elevator & Restrooms at Health & Human Services building
NJ	ESSEX COUNTY	2758	2021	No	PY21 CTWY-Essex County Public Works- Road Rehabilitation Stuyvesant Ave

DATE: 8/11/2022 TIME: 9:26:23 AM PAGE: 17/20

Activity Description	Matrix Code	Matrix Code Description	Activity Status	National Objective Code
Main Street Counseling delivers accessible mental health services for low income residents from West Orange who are connected with main facility, the James A. Degnan Senior House & Valley Settlement House a social service agency	05O	Mental Health Services	Completed	LMC
The project involves the creation of an ADA compliant curbs & sidewalk extension Knoll Rd & section of Long Acres Rd that connects Knoll Rd to Hollywood Ave.	03L	Sidewalks	Open	LMC
Roadway resurfacing on Gless Avenue from Harrison Street to Belleville Municipal border	03K	Street Improvements	Open	LMA
ADA compliant rest rooms & entry door at recreation building located at Memorial Park, 10 Fairmont Rd., West Caldwell	03E	Neighborhood Facilities	Open	LMC
Installation of new ADA elevator & restrooms at the Health & Human Services building located at 14 Park Ave., Caldwell, NJ	03E	Neighborhood Facilities	Open	LMC
Road Rehabilitation of Stuyvesant Ave from South Orange Ave intersection in Newark down through Irvington to Union County border	03K	Street Improvements	Open	LMA

U.S. DEPARTMENT OF HOUSING AND URBAN DEVELOPMENT OFFICE OF COMMUNITY PLANNING AND DEVELOPMENT PR02 - CDBG and CDBG-CV Activity Detail Report PR02 - CDBG and CDBG-CV Activity Detail Report

DATE: 8/11/2022 TIME: 9:26:23 AM PAGE: 18/20

Address Sequence	Activity Address 1	Activity Address 2	Activity Address 3	City	State
1	8 Marcella Ave			West Orange	NJ
1	230 Fairfield Rd			Fairfield	NJ
1	1 Kennedy Dr			Nutley	NJ
1	30 Clinton Rd			West Caldwell	NJ
1	1 Provost Sq			Caldwell	NJ
1	900 Bloomfield Ave			Verona	NJ

U.S. DEPARTMENT OF HOUSING AND URBAN DEVELOPMENT OFFICE OF COMMUNITY PLANNING AND DEVELOPMENT PR02 - CDBG and CDBG-CV Activity Detail Report PR02 - CDBG and CDBG-CV Activity Detail Report

DATE: 8/11/2022 TIME: 9:26:23 AM PAGE: 19/20

Zip5	Zip4	Initial Funding Date	Completion Date	Date Of Last Draw	Funded Amount	Drawn Amount	Balance	Number Persons Assisted
07052	4164	02/02/2022	05/31/2022	05/25/2022	\$25,000.00	\$25,000.00	\$0.00	247
07004	2425	07/19/2022			\$95,000.00	\$0.00	\$95,000.00	
07110	2786	07/19/2022			\$107,066.00	\$0.00	\$107,066.00	
07006	6704	07/19/2022			\$156,000.00	\$0.00	\$156,000.00	
07006	5103	07/19/2022			\$324,000.00	\$0.00	\$324,000.00	
07044	1381	07/27/2022			\$2,057,064.00	\$0.00	\$2,057,064.00	

U.S. DEPARTMENT OF HOUSING AND URBAN DEVELOPMENT OFFICE OF COMMUNITY PLANNING AND DEVELOPMENT PR02 - CDBG and CDBG-CV Activity Detail Report PR02 - CDBG and CDBG-CV Activity Detail Report

DATE: 8/11/2022 TIME: 9:26:23 AM PAGE: 20/20

FTE Jobs Created Retained	Actual Units
	Created



U.S. Department of Housing and Urban Development Office of Community Planning and Development Integrated Disbursement and Information System CDBG Activity Summary Report (GPR) for Program Year 2021 ESSEX COUNTY

PGM Year:	1994			
Project:	0002 - CONVERTED CDBG ACTIVITIES			
IDIS Activity:	2 - CDBG COMMITTED FUNDS ADJUSTMENT			
Status:	Open	Objective:		
Location:	,	Outcome:		
		Matrix Code:	Other Public Improvements Not Listed in 03A-03S (03Z)	National Objective: LMA

Activity to prevent, prepare for, and respond to Coronavirus: No

Initial Funding Date:

06/01/1991

Description:

Financing

	Fund Type	Grant Year	Grant	Funded Amount	Drawn In Program Year	Drawn Thru Program Year
		Pre-2015		\$47,176,870.91	\$0.00	\$0.00
		1986	B86UC340101		\$0.00	\$5,125,000.00
		1989	B89UC340101		\$0.00	\$5,037,000.00
		1990	B90UC340101		\$0.00	\$4,824,000.00
		1991	B91UC340101		\$0.00	\$5,402,000.00
		1992	B92UC340101		\$0.00	\$6,053,000.00
CDBG		1993	B93UC340101		\$0.00	\$6,830,000.00
CDBG	EN	1994	B94UC340101		\$0.00	\$7,504,000.00
		1995	B95UC340101		\$0.00	\$6,401,870.91
		2000	B00UC340101		\$0.00	\$0.00
		2006	B06UC340101		\$0.00	\$0.00
		2007	B07UC340101		\$0.00	\$0.00
		2008	B08UC340101		\$0.00	\$219,834.04
		2009	B09UC340101		\$0.00	(\$219,834.04)
Total	Total			\$47,176,870.91	\$0.00	\$47,176,870.91

Proposed Accomplishments

Years	Accomplishment Narrative	# Benefitting
1994		

ST AN DEVELO	Integrated Disbursement and Information System CDBG Activity Summary Report (GPR) for Program Year 2021				
PGM Year: Project:	2004 0021 - HOME IMPROVEMENT PROGRAM				
IDIS Activity:	1326 - HOME IMPROVEMENT PROGRAM				
Status: Location:	Completed 12/1/2995 12:00:00 AM COUNTYWIDE ESSEX COUNTY, NJ 07018	Objective: Outcome: Matrix Code:	Provide decent affordable housing Affordability Rehab; Single-Unit Residential (14A)	National Objective:	LMH

11/23/2004

Initial Funding Date:

Description:

THIS ACTIVITY PROVIDES DEFERRED LOANS FOR NECESSARY HOMEIMPROVEMENTS TO QUALIFIED LOWMODERATE INCOME HOME OWNERS OCCUPYING 1-3 FAMILY RESIDENCES. MAXIMUM LOAN IS \$32,000.

Financing

	Fund Type	Grant Year	Grant	Funded Amount	Drawn In Program Year	Drawn Thru Program Year
		Pre-2015		\$916,859.70	\$0.00	\$0.00
CDBG	EN	2002	B02UC340101		\$0.00	\$15,898.46
CDBG		2003	B03UC340101		\$0.00	\$900,961.24
	PI			\$18,720.00	\$0.00	\$18,720.00
Total	Total			\$935,579.70	\$0.00	\$935,579.70

Proposed Accomplishments

Housing Units: 20

Number	C	Owner	Renter Total		P	Person		
Number assisted:	Total	Hispanic	Total	Hispanic	Total	Hispanic	Total	Hispanic
White:	19	0	0	0	19	0	0	0
Black/African American:	4	0	4	0	8	0	0	0
Asian:	0	0	0	0	0	0	0	0
American Indian/Alaskan Native:	0	0	0	0	0	0	0	0
Native Hawaiian/Other Pacific Islander:	0	0	0	0	0	0	0	0
American Indian/Alaskan Native & White:	0	0	0	0	0	0	0	0
Asian White:	0	0	0	0	0	0	0	0
Black/African American & White:	0	0	0	0	0	0	0	0
American Indian/Alaskan Native & Black/African American:	0	0	0	0	0	0	0	0

OSID AND CHARACTER AND CARD	U.S. Department of Housing and Urban Development Office of Community Planning and Development Integrated Disbursement and Information System CDBG Activity Summary Report (GPR) for Program Year 2021 ESSEX COUNTY									10-Aug-2022 21:11 3		
Other multi-racial:				1	1	0	0	1	1	0	0	
Asian/Pacific Islander:				0	0	0	0	0	0	0	0	
Hispanic:				0	0	0	0	0	0	0	0	
Total:				24	1	4	0	28	1	0	0	
Female-headed Househ	olds:			0		0		0				
Income Category:	Owner	Renter	Total	Person								
Extremely Low	5	4	9	0								
Low Mod	11	0	11	0								
Moderate	8	0	8	0								
Non Low Moderate	0	0	0	0								
Total	24	4	28	0								
Percent Low/Mod	100.0%	100.0%	100.0%									
Annual Accomplishment	s											
Years Accomp	lishment Na	arrative									# E	Benefitting
2005												

OURARTMENTOR	💈 📶 🦾 😓 CDBG Activity Summary Report (GPR) for Program Year 2021				
PGM Year: Project:	2009 0001 - HOUSING REHABILITATION/COUNSELING				
IDIS Activity:	1932 - HIP W/OORP Repayment Funds				
Status: Location:	Open Division of Housing & Community Dev. 20 Crestmont Avenue Verona, NJ 07044	Objective: Outcome: Matrix Code:	Create suitable living environments Sustainability Rehab; Single-Unit Residential (14A)	National Objective:	LMH

Initial Funding Date: 03/05/2010

Description:

This activity supplementals the consortium's CDBG entitlement HIP program by utilizing Home Improvement Repayment funds to broaden its program. This activity is completed as of final drawdown on 06192014.

\$ 28.81 of the activity's funds were released to CDBG PI for future reprogramming on 342016.

Financing

	Fund Type	Grant Year	Grant	Funded Amount	Drawn In Program Year	Drawn Thru Program Year
CDBG	PI			\$490,167.00	\$0.00	\$490,167.00
Total	Total			\$490,167.00	\$0.00	\$490,167.00

Proposed Accomplishments

Housing Units: 6

imber assisted:	C	Owner	Rent	er		Total	Person	
Number assisted:	Total	Hispanic	Total	Hispanic	Total	Hispanic	Total	Hispanic
White:	0	0	0	0	0	0		0
Black/African American:	0	0	0	0	0	0	0	0
Asian:	0	0	0	0	0	0	0	0
American Indian/Alaskan Native:	0	0	0	0	0	0	0	0
Native Hawaiian/Other Pacific Islander:	0	0	0	0	0	0	0	0
American Indian/Alaskan Native & White:	0	0	0	0	0	0	0	0
Asian White:	0	0	0	0	0	0	0	0
Black/African American & White:	0	0	0	0	0	0	0	0
American Indian/Alaskan Native & Black/African American:	0	0	0	0	0	0	0	0
Other multi-racial:	0	0	0	0	0	0	0	0
Asian/Pacific Islander:	0	0	0	0	0	0	0	0
Hispanic:	0	0	0	0	0	0	0	0
								D 4

WENT OF HOUSING LAND		U.S. Department of Housing and Urban Development Office of Community Planning and Development Integrated Disbursement and Information System CDBG Activity Summary Report (GPR) for Program Year 2021 ESSEX COUNTY								Date: 10-Aug-2022 Time: 21:11 Page: 5	
Total:				0	0	0	0	0	0	0	0
Female-headed House	holds:			0		0		0			
Income Category:	Owner	Renter	Total	Person							
Extremely Low	0	0	0	0							
Low Mod	0	0	0	0							
Moderate	0	0	0	0							
Non Low Moderate	0	0	0	0							
Total	0	0	0	0							
Percent Low/Mod											
Annual Accomplishmer	nts										
Years Accon	nplishment Na	rrative									# Benefitting

2009 This activity is completed as of final drawdown on 06/19/2014. \$ 28.81 of the activity's funds were released to CDBG PI for future reprogramming on 03/04/2016.

.

ST AB AN DEVELO	Integrated Disbursement and Information System CDBG Activity Summary Report (GPR) for Program Year 2021 ESSEX COUNTY							
PGM Year:	2014							
Project:	0005 - Planning and Administration							
IDIS Activity:	2323 - COUNTYWIDE: Home Improvement Loan Program Deli	very Costs						
Status: Location:	Open 20 Crestmont Rd Verona, NJ 07044-2902	Objective: Outcome: Matrix Code:	Create suitable living environments Availability/accessibility Rehabilitation Administration (14H)	National Objective:	LMH			

Initial Funding Date: 01/30/2015

Description:

This activity entails delivery costs (including loan review, in sections, environmental reviews, loan servicing) swell as staff, other direct costs, and service costs, directly related to carrying out housing rehabilitation activities.

Financing

No data returned for this view. This might be because the applied filter excludes all data.

Proposed Accomplishments

Housing Units: 10

	C	Owner		er		Total	Person	
Number assisted:	Total	Hispanic	Total	Hispanic	Total	Hispanic	Total	Hispanic
White:	0	0	0	0	0	0		0
Black/African American:	0	0	0	0	0	0	0	0
Asian:	0	0	0	0	0	0	0	0
American Indian/Alaskan Native:	0	0	0	0	0	0	0	0
Native Hawaiian/Other Pacific Islander:	0	0	0	0	0	0	0	0
American Indian/Alaskan Native & White:	0	0	0	0	0	0	0	0
Asian White:	0	0	0	0	0	0	0	0
Black/African American & White:	0	0	0	0	0	0	0	0
American Indian/Alaskan Native & Black/African American:	0	0	0	0	0	0	0	0

OSD AND LY REAL OF HOUSE		С	U.S. Department of Housing and Urban Development Office of Community Planning and Development Integrated Disbursement and Information System CDBG Activity Summary Report (GPR) for Program Year 2021 ESSEX COUNTY									
Other multi-racial:				0	0	0	0	0	0	0	0	
Asian/Pacific Islander:				0	0	0	0	0	0	0	0	
Hispanic:				0	0	0	0	0	0	0	0	
Total:				0	0	0	0	0	0	0	0	
Female-headed Househo	olds:			0		0		0				
Income Category:	Owner	Renter	Total	Person								
Extremely Low	0	0	0	0								
Low Mod	0	0	0	0								
Moderate	0	0	0	0								
Non Low Moderate	0	0	0	0								
Total	0	0	0	0								

Percent Low/Mod

Annual Accomplishments

No data returned for this view. This might be because the applied filter excludes all data.

.

SP ARTMENT OF	U.S. Department of H Office of Communit Integrated Disburse CDBG Activity Summary R ESS	Development ation System		10-Aug-2022 21:11 8				
PGM Year: Project:	2015 0054 - Essex County Home Improvement Program							
IDIS Activity:	2395 - COUNTYWIDE: Home Improvement Program							
Status: Location:								

Initial Funding Date: 01/29/2016

Description:

The activity provides deferred loans for eligible HOME Improvements to qualified low and moderate income home owners occupying a 1 to 3 family home. Maximum loan range is as follows; single family - \$ 25,000, 2 - family \$ 28,500, 3 - family \$ 32,000. Selection is based upon the order the applications are received.

Financing

	Fund Type	Grant Year	Grant	Funded Amount	Drawn In Program Year	Drawn Thru Program Year
CDBG	EN	2015	B15UC340101	\$83,107.73	\$75,332.57	\$83,107.73
Total	Total			\$83,107.73	\$75,332.57	\$83,107.73

Proposed Accomplishments

Housing Units: 15

Actual Accomplishments

imber assisted:	C	Owner	Rent	er		Total	Person	
Number assisted:	Total	Hispanic	Total	Hispanic	Total	Hispanic	Total	Hispanic
White:	0	0	0	0	0	0		0
Black/African American:	0	0	0	0	0	0	0	0
Asian:	0	0	0	0	0	0	0	0
American Indian/Alaskan Native:	0	0	0	0	0	0	0	0
Native Hawaiian/Other Pacific Islander:	0	0	0	0	0	0	0	0
American Indian/Alaskan Native & White:	0	0	0	0	0	0	0	0
Asian White:	0	0	0	0	0	0	0	0
Black/African American & White:	0	0	0	0	0	0	0	0
American Indian/Alaskan Native & Black/African American:	0	0	0	0	0	0	0	0
Other multi-racial:	0	0	0	0	0	0	0	0
Asian/Pacific Islander:	0	0	0	0	0	0	0	0
Hispanic:	0	0	0	0	0	0	0	0
								D 0

SON AND EVELOPING		U.S. Department of Housing and Urban Development Office of Community Planning and Development Integrated Disbursement and Information System CDBG Activity Summary Report (GPR) for Program Year 2021 ESSEX COUNTY									Date: 10-Aug-2022 Time: 21:11 Page: 9
Total:				0	0	0	0	0	0	0	0
Female-headed Househole	ds:			0		0		0			
Income Category:	Owner	Renter	Total	Person							
Extremely Low	0	0	0	0							
Low Mod	0	0	0	0							
Moderate	0	0	0	0							
Non Low Moderate	0	0	0	0							
Total	0	0	0	0							
Percent Low/Mod											
Annual Accomplishments											
Years Accompli	shment Na	rrative									# Benefitting
2015											

.



U.S. Department of Housing and Urban Development Office of Community Planning and Development Integrated Disbursement and Information System CDBG Activity Summary Report (GPR) for Program Year 2021 ESSEX COUNTY

PGM Year:	2015				
Project:	0056 - Program Delivery Costs - Home Improvement Program				
IDIS Activity:	2397 - COUNTYWIDE: Home Improvement Loan Program Deliv	very Costs			
Status:	Open	Objective:	Create economic opportunities		
Location:	20 Crestmont Rd Verona, NJ 07044-2902	Outcome:	Sustainability		
		Matrix Code:	Rehabilitation Administration (14H)	National Objective:	LMH

Activity to prevent, prepare for, and respond to Coronavirus: No

Initial Funding Date: 01/29/2016

Description:

This activity encompasses the delivery costs (including loan review, inspections, environmental reviews, loan servicing) as well as staff, other direct costs, and service costs, directly related to carrying out housing rehabilitation activities.

Financing

	Fund Type	Grant Year	Grant	Funded Amount	Drawn In Program Year	Drawn Thru Program Year
CDBG	EN	2015	B15UC340101	\$193,196.00	\$0.00	\$193,196.00
Total	Total			\$193,196.00	\$0.00	\$193,196.00

Proposed Accomplishments

Housing Units: 10

• •	C	Owner	Rent	er		Total	Person	
Number assisted:	Total	Hispanic	Total	Hispanic	Total	Hispanic	Total	Hispanic
White:	0	0	0	0	0	0		0
Black/African American:	0	0	0	0	0	0	0	0
Asian:	0	0	0	0	0	0	0	0
American Indian/Alaskan Native:	0	0	0	0	0	0	0	0
Native Hawaiian/Other Pacific Islander:	0	0	0	0	0	0	0	0
American Indian/Alaskan Native & White:	0	0	0	0	0	0	0	0
Asian White:	0	0	0	0	0	0	0	0
Black/African American & White:	0	0	0	0	0	0	0	0
American Indian/Alaskan Native & Black/African American:	0	0	0	0	0	0	0	0
Other multi-racial:	0	0	0	0	0	0	0	0
Asian/Pacific Islander:	0	0	0	0	0	0	0	0
Hispanic:	0	0	0	0	0	0	0	0

SON AND LAND LAND LAND LAND LAND LAND LAND		U.S. Department of Housing and Urban Development Office of Community Planning and Development Integrated Disbursement and Information System CDBG Activity Summary Report (GPR) for Program Year 2021 ESSEX COUNTY									
Total:				0	0	0	0	0	0	0	0
Female-headed Household	ls:			0		0		0			
Income Category:	Owner	Renter	Total	Person							
Extremely Low	0	0	0	0							
Low Mod	0	0	0	0							
Moderate	0	0	0	0							
Non Low Moderate	0	0	0	0							
Total	0	0	0	0							
Percent Low/Mod											
Annual Accomplishments	Annual Accomplishments										
Years Accomplis	shment Na	rrative									# Benefitting
2015											

ST AN DEVELO	CDBG Activity Summary Re	Planning and I ent and Inform	Development nation System		10-Aug-2022 21:11 12
PGM Year: Project:	2015 0066 - CDBG Program Income - Economic Development				
IDIS Activity:	2404 - HIP W/OORP Repayment Funds				
Status: Location:	Open 20 Crestmont Rd Verona, NJ 07044-2902	Objective: Outcome: Matrix Code:	Create suitable living environments Availability/accessibility Rehab; Multi-Unit Residential (14B)	National Objective:	LMH

Initial Funding Date: 03/04/2016

Description:

This activity represents the amount of program income receipted in that was generated by the repayment of loans from the Home Improvement Program. This program income (\$182,228.00) was generated from 112015 through 12312015.

In addition, the amount of \$ 28.81, from activity # 1932, will also be added to the funding amount of this activity as per request from memo received from J. Soares on 1272016, subj: CDBG - Program Income OORP.

Financing

	Fund Type	Grant Year	Grant	Funded Amount	Drawn In Program Year	Drawn Thru Program Year
CDBG	PI			\$182,256.81	\$0.00	\$182,256.81
Total	Total			\$182,256.81	\$0.00	\$182,256.81

Proposed Accomplishments

Housing Units: 1

Number appiated	C)wner	Rent	er		Total	Person	
Number assisted:	Total	Hispanic	Total	Hispanic	Total	Hispanic	Total	Hispanic
White:	0	0	0	0	0	0		0
Black/African American:	0	0	0	0	0	0	0	0
Asian:	0	0	0	0	0	0	0	0
American Indian/Alaskan Native:	0	0	0	0	0	0	0	0
Native Hawaiian/Other Pacific Islander:	0	0	0	0	0	0	0	0
American Indian/Alaskan Native & White:	0	0	0	0	0	0	0	0
Asian White:	0	0	0	0	0	0	0	0
Black/African American & White:	0	0	0	0	0	0	0	0
American Indian/Alaskan Native & Black/African American:	0	0	0	0	0	0	0	0
Other multi-racial:	0	0	0	0	0	0	0	0
Asian/Pacific Islander:	0	0	0	0	0	0	0	0

VOSINA ANDEVELORING		U.S. Department of Housing and Urban Development Office of Community Planning and Development Integrated Disbursement and Information System CDBG Activity Summary Report (GPR) for Program Year 2021 ESSEX COUNTY										10-Aug-2022 21:11 13
Hispanic:				0	0	0	0	0	0	0	0	
Total:				0	0	0	0	0	0	0	0	
Female-headed Househo	lds:			0		0		0				
Income Category:	Owner	Renter	Total	Person								
Extremely Low	0	0	0	0								
Low Mod	0	0	0	0								
Moderate	0	0	0	0								
Non Low Moderate	0	0	0	0								
Total	0	0	0	0								

Percent Low/Mod

Annual Accomplishments

No data returned for this view. This might be because the applied filter excludes all data.

.

OST AND EVELO	U.S. Department of Hou Office of Community Integrated Disbursem CDBG Activity Summary Rep ESSE		10-Aug-2022 21:11 14						
PGM Year: Project: IDIS Activity:	2016 0054 - Home Improvement Program 2408 - COUNTYWIDE: Home Improvement Program								
Status: Location:	Open 20 Crestmont Rd Verona, NJ 07044-2902	National Objective:	LMH						

01/31/2017

Initial Funding Date:

Description:

This activity provides deferred loans for eligible Home Improvements to qualified low and moderate income home owners occupying a 1 to 3 family home. Maximum loan range is ; 1 family (single \$ 25,000.00), 2 family (\$ 28,000.00), 3 family (\$ 32,000.00). Selction is based upon the order the applications are received. **Financing**

	Fund Type	Grant Year	Grant	Funded Amount	Drawn In Program Year	Drawn Thru Program Year
CDBG	EN	2016	B16UC340101	\$400,000.00	\$177,769.43	\$177,769.43
Total	Total			\$400,000.00	\$177,769.43	\$177,769.43

Proposed Accomplishments

Housing Units: 5

	C	Owner	Rent	er		Total	Person		
Number assisted:	Total	Hispanic	Total	Hispanic	Total	Hispanic	Total	Hispanic	
White:	0	0	0	0	0	0		0	
Black/African American:	0	0	0	0	0	0	0	0	
Asian:	0	0	0	0	0	0	0	0	
American Indian/Alaskan Native:	0	0	0	0	0	0	0	0	
Native Hawaiian/Other Pacific Islander:	0	0	0	0	0	0	0	0	
American Indian/Alaskan Native & White:	0	0	0	0	0	0	0	0	
Asian White:	0	0	0	0	0	0	0	0	
Black/African American & White:	0	0	0	0	0	0	0	0	
American Indian/Alaskan Native & Black/African American:	0	0	0	0	0	0	0	0	
Other multi-racial:	0	0	0	0	0	0	0	0	
Asian/Pacific Islander:	0	0	0	0	0	0	0	0	
Hispanic:	0	0	0	0	0	0	0	0	

OSD AND CRARAM DEVELOPMENT		Office of Community Planning and Development									Date: Time: Page:	
Total:				0	0	0	0	0	0	0	0	
Female-headed Househo	olds:			0		0		0				
Income Category:	Owner	Renter	Total	Person								
Extremely Low	0	0	0	0								
Low Mod	0	0	0	0								
Moderate	0	0	0	0								
Non Low Moderate	0	0	0	0								
Total	0	0	0	0								
Percent Low/Mod												

Annual Accomplishments

No data returned for this view. This might be because the applied filter excludes all data.

.

SD RARTMENT OF	Integrated Disbursem CDBG Activity Summary Rep	Planning and I ent and Inform	Development nation System	Date: Time: Page:	21:11
PGM Year: Project:	2016 0055 - Home Improvement Program Delivery Costs				
IDIS Activity:	2409 - COUNTYWIDE: Home Improvement Loan Program Del	ivery Costs			
Status: Location:	Open 20 Crestmont Rd Verona, NJ 07044-2902	Objective: Outcome: Matrix Code:	Create suitable living environments Availability/accessibility Rehabilitation Administration (14H)	National Objective:	LMH

Initial Funding Date: 01/31/2017

Description:

This activity entails the delivery costs (including loan review, inspections, environmental reviews, and loan servicing) as well as staff, other direct costs, and service costs, directly related to carrying out housing rehabilitation activities.

Financing

	Fund Type	Grant Year	Grant	Funded Amount	Drawn In Program Year	Drawn Thru Program Year
CDBG	EN	2016	B16UC340101	\$185,000.00	\$0.00	\$160,239.44
Total	Total			\$185,000.00	\$0.00	\$160,239.44

Proposed Accomplishments

Housing Units: 5

	C)wner	Rent	er		Total	Person	
Number assisted:	Total	Hispanic	Total	Hispanic	Total	Hispanic	Total	Hispanic
White:	0	0	0	0	0	0		0
Black/African American:	0	0	0	0	0	0	0	0
Asian:	0	0	0	0	0	0	0	0
American Indian/Alaskan Native:	0	0	0	0	0	0	0	0
Native Hawaiian/Other Pacific Islander:	0	0	0	0	0	0	0	0
American Indian/Alaskan Native & White:	0	0	0	0	0	0	0	0
Asian White:	0	0	0	0	0	0	0	0
Black/African American & White:	0	0	0	0	0	0	0	0
American Indian/Alaskan Native & Black/African American:	0	0	0	0	0	0	0	0
Other multi-racial:	0	0	0	0	0	0	0	0
Asian/Pacific Islander:	0	0	0	0	0	0	0	0
Hispanic:	0	0	0	0	0	0	0	0

OSD AND CRABAN DEVELOPMENT		С	Office o Integrate	rtment of Housin If Community Pla ed Disbursement Summary Report ESSEX C	nning and and Infori (GPR) for	Development mation System	nt em				Date: Time: Page:	
Total:				0	0	0	0	0	0	0	0	
Female-headed Househo	lds:			0		0		0				
Income Category:	Owner	Renter	Total	Person								
Extremely Low	0	0	0	0								
Low Mod	0	0	0	0								
Moderate	0	0	0	0								
Non Low Moderate	0	0	0	0								
Total	0	0	0	0								
Percent Low/Mod												

Annual Accomplishments

No data returned for this view. This might be because the applied filter excludes all data.

.

SPATTMENT OF	CDBG Activity Summary R	ity Planning and E ement and Inform	Development nation System		10-Aug-2022 21:11 18
PGM Year: Project: IDIS Activity:	2016 0054 - Home Improvement Program 2473 - HIP OORP PI/PY16				
Status: Location:	Open 20 Crestmont Rd Verona, NJ 07044-2902	Objective: Outcome: Matrix Code:	Create suitable living environments Availability/accessibility Rehab; Multi-Unit Residential (14B)	National Objective:	LMH

07/21/2017

Initial Funding Date:

e:

Description:

Program income generated during PY 2016.

Financing

	Fund Type	Grant Year	Grant	Funded Amount	Drawn In Program Year	Drawn Thru Program Year
CDBG	PI			\$165,494.61	\$0.00	\$165,494.61
Total	Total			\$165,494.61	\$0.00	\$165,494.61

Proposed Accomplishments

Housing Units: 6

	C)wner	Rent	ter		Total	Person	
lumber assisted:	Total	Hispanic	Total	Hispanic	Total	Hispanic	Total	Hispanic
White:	0	0	0	0	0	0		0
Black/African American:	0	0	0	0	0	0	0	0
Asian:	0	0	0	0	0	0	0	0
American Indian/Alaskan Native:	0	0	0	0	0	0	0	0
Native Hawaiian/Other Pacific Islander:	0	0	0	0	0	0	0	0
American Indian/Alaskan Native & White:	0	0	0	0	0	0	0	0
Asian White:	0	0	0	0	0	0	0	0
Black/African American & White:	0	0	0	0	0	0	0	0
American Indian/Alaskan Native & Black/African American:	0	0	0	0	0	0	0	0
Other multi-racial:	0	0	0	0	0	0	0	0
Asian/Pacific Islander:	0	0	0	0	0	0	0	0
Hispanic:	0	0	0	0	0	0	0	0
Total:	0	0	0	0	0	0	0	0

SUARTMENT OF HOUSING LAND		С	Office o Integrate	tment of Housing and f Community Planning d Disbursement and In Summary Report (GPR) ESSEX COUNT	and Development nformation System) for Program Year 20	21	Date: 10-Aug-20 Time: 21:11 Page: 19
Female-headed Househ	olds:			0	0	0	
Income Category:	Owner	Renter	Total	Person			
Extremely Low	0	0	0	0			
Low Mod	0	0	0	0			
Moderate	0	0	0	0			
Non Low Moderate	0	0	0	0			
Total	0	0	0	0			
Percent Low/Mod							
Annual Accomplishment	S						
Years Accom	olishment Na	rrative					# Benefitting

2016

AS AN DEVELO	CDBG Activity Summary Rep	Planning and I ent and Inform	Development nation System		10-Aug-2022 21:11 20
PGM Year: Project:	2017 0049 - Home Improvement Program				
IDIS Activity:	2474 - COUNTYWIDE: Home Improvement Program				
Status: Location:	Open 20 Crestmont Rd Verona, NJ 07044-2902	Objective: Outcome: Matrix Code:	Create suitable living environments Sustainability Rehab; Multi-Unit Residential (14B)	National Objective:	LMH

Initial Funding Date: 02/01/2018

Description:

This activity provides deferred loans for eligible Home Improvements to qualified low and moderate income home owners occupying a 1 to 3 family home. Maximum loan range is: 1 family (\$25,000.00), 2 family (\$28,000.00), 3 family (\$30,000.00). Selection is based on the order that the applications are received.

Financing

	Fund Type	Grant Year	Grant	Funded Amount	Drawn In Program Year	Drawn Thru Program Year
CDBG	EN	2017	B17UC340101	\$675,131.00	\$0.00	\$0.00
Total	Total			\$675,131.00	\$0.00	\$0.00

Proposed Accomplishments

Housing Units: 10

	C	Owner	Rent	er		Total	P	erson
Number assisted:	Total	Hispanic	Total	Hispanic	Total	Hispanic	Total	Hispanic
White:	0	0	0	0	0	0		0
Black/African American:	0	0	0	0	0	0	0	0
Asian:	0	0	0	0	0	0	0	0
American Indian/Alaskan Native:	0	0	0	0	0	0	0	0
Native Hawaiian/Other Pacific Islander:	0	0	0	0	0	0	0	0
American Indian/Alaskan Native & White:	0	0	0	0	0	0	0	0
Asian White:	0	0	0	0	0	0	0	0
Black/African American & White:	0	0	0	0	0	0	0	0
American Indian/Alaskan Native & Black/African American:	0	0	0	0	0	0	0	0
Other multi-racial:	0	0	0	0	0	0	0	0
Asian/Pacific Islander:	0	0	0	0	0	0	0	0
Hispanic:	0	0	0	0	0	0	0	0
								D 00

OSD AND CRABAN DEVELOPMENT		C	Office o Integrate	rtment of Housin If Community Pla ed Disbursement Summary Report ESSEX C	nning and and Infori (GPR) for	Development mation System	nt em				Date: Time: Page:	
Total:				0	0	0	0	0	0	0	0	
Female-headed Househo	olds:			0		0		0				
Income Category:	Owner	Renter	Total	Person								
Extremely Low	0	0	0	0								
Low Mod	0	0	0	0								
Moderate	0	0	0	0								
Non Low Moderate	0	0	0	0								
Total	0	0	0	0								
Percent Low/Mod												

Annual Accomplishments

No data returned for this view. This might be because the applied filter excludes all data.

.

USA RTMENTOR	CDBG Activity Summary	nity Planning and E sement and Inform	Development ation System	Date: 1 Time: 2 Page: 2	
PGM Year:	2017				
Project:	0049 - Home Improvement Program				
IDIS Activity:	2537 - HIP OORP PI/PY17				
Status: Location:	Open 20 Crestmont Rd Verona, NJ 07044-2902	Objective: Outcome: Matrix Code:	Create suitable living environments Availability/accessibility Rehab; Multi-Unit Residential (14B)	National Objective: L	MH

Initial Funding Date:

Description:

06/27/2018

This activity entails covering costs of HIP activities using this program income generated during PY2017.

Financing

	Fund Type	Grant Year	Grant	Funded Amount	Drawn In Program Year	Drawn Thru Program Year
CDBG	PI			\$84,398.53	\$0.00	\$84,398.53
Total	Total			\$84,398.53	\$0.00	\$84,398.53

Proposed Accomplishments

Housing Units: 5

Number and the	C	Owner	Rent	ter		Total	Person	
Number assisted:	Total	Hispanic	Total	Hispanic	Total	Hispanic	Total	Hispanic
White:	0	0	0	0	0	0		0
Black/African American:	0	0	0	0	0	0	0	0
Asian:	0	0	0	0	0	0	0	0
American Indian/Alaskan Native:	0	0	0	0	0	0	0	0
Native Hawaiian/Other Pacific Islander:	0	0	0	0	0	0	0	0
American Indian/Alaskan Native & White:	0	0	0	0	0	0	0	0
Asian White:	0	0	0	0	0	0	0	0
Black/African American & White:	0	0	0	0	0	0	0	0
American Indian/Alaskan Native & Black/African American:	0	0	0	0	0	0	0	0
Other multi-racial:	0	0	0	0	0	0	0	0
Asian/Pacific Islander:	0	0	0	0	0	0	0	0
Hispanic:	0	0	0	0	0	0	0	0
Total:	0	0	0	0	0	0	0	0



U.S. Department of Housing and Urban Development Office of Community Planning and Development Integrated Disbursement and Information System CDBG Activity Summary Report (GPR) for Program Year 2021 ESSEX COUNTY
 Date:
 10-Aug-2022

 Time:
 21:11

 Page:
 23

0

Female-headed Househo	lds:			0	0
Income Category:	Owner	Renter	Total	Person	
Extremely Low	0	0	0	0	
Low Mod	0	0	0	0	
Moderate	0	0	0	0	
Non Low Moderate	0	0	0	0	
Total	0	0	0	0	

Percent Low/Mod

Annual Accomplishments

No data returned for this view. This might be because the applied filter excludes all data.

ST AB AN DEVELO	CDBG Activity Summary R	ty Planning and E ement and Inform	Development nation System		10-Aug-2022 21:11 24
PGM Year:	2018				
Project:	0046 - Home Improvement Program				
IDIS Activity:	2589 - COUNTYWIDE: Home Improvement Program				
Status: Location:	Open 20 Crestmont Rd Verona, NJ 07044-2902	Objective: Outcome: Matrix Code:	Create suitable living environments Availability/accessibility Rehab; Multi-Unit Residential (14B)	National Objective:	LMH

Initial Funding Date:

12/27/2018

Description:

This activity provides deferred loans for eligible Home Improvements to qualified low and moderate income hoe owners occupying a 1 to 3 family home. Maximum loan range is :1 family\$ 25,000.002 family\$ 28,000.003 family\$ 30,000.00Selection is based on the order that the applications are received. Financing

	Fund Type	Grant Year	Grant	Funded Amount	Drawn In Program Year	Drawn Thru Program Year
CDBG	EN	2018	B18UC340101	\$432,933.00	\$0.00	\$0.00
Total	Total			\$432,933.00	\$0.00	\$0.00

Proposed Accomplishments

Housing Units: 10

	C	Dwner	Rent	er		Total	Р	erson
Number assisted:	Total	Hispanic	Total	Hispanic	Total	Hispanic	Total	Hispanic
White:	0	0	0	0	0	0		0
Black/African American:	0	0	0	0	0	0	0	0
Asian:	0	0	0	0	0	0	0	0
American Indian/Alaskan Native:	0	0	0	0	0	0	0	0
Native Hawaiian/Other Pacific Islander:	0	0	0	0	0	0	0	0
American Indian/Alaskan Native & White:	0	0	0	0	0	0	0	0
Asian White:	0	0	0	0	0	0	0	0
Black/African American & White:	0	0	0	0	0	0	0	0
American Indian/Alaskan Native & Black/African American:	0	0	0	0	0	0	0	0
Other multi-racial:	0	0	0	0	0	0	0	0
Asian/Pacific Islander:	0	0	0	0	0	0	0	0
Hispanic:	0	0	0	0	0	0	0	0

OSD AND CRABAN DEVELOPMENT		C	Office o Integrate	rtment of Housin If Community Pla ed Disbursement Summary Report ESSEX C	nning and and Infori (GPR) for	Development mation System	nt em				Date: Time: Page:	
Total:				0	0	0	0	0	0	0	0	
Female-headed Househo	olds:			0		0		0				
Income Category:	Owner	Renter	Total	Person								
Extremely Low	0	0	0	0								
Low Mod	0	0	0	0								
Moderate	0	0	0	0								
Non Low Moderate	0	0	0	0								
Total	0	0	0	0								
Percent Low/Mod												

Annual Accomplishments

No data returned for this view. This might be because the applied filter excludes all data.

.

STI AN URANT OF A	U.S. Department of Ho Office of Community Integrated Disbursem CDBG Activity Summary Re ESSI	Planning and Inform	Development ation System	Date: Time: Page:	10-Aug-2022 21:11 26
PGM Year:	2018				
Project:	0047 - Home Improvement: Program Delivery Costs				
IDIS Activity:	2590 - COUNTYWIDE: Home Improvement Loan delivery Cos	ts Program			
Status: Location:	Open 20 Crestmont Rd Verona, NJ 07044-2902	Objective: Outcome: Matrix Code:	Create suitable living environments Availability/accessibility Rehabilitation Administration (14H)	National Objective:	LMH

Initial Funding Date:

Description:

12/27/2018

This activity entails the delivery costs (including loan review, inspections, environmental reviews, loan servicing) as well as staff. other direct costs, and service costs, directly related to carrying out housing rehabilitation activities.

Financing

	Fund Type	Grant Year	Grant	Funded Amount	Drawn In Program Year	Drawn Thru Program Year
CDBG	EN	2018	B18UC340101	\$280,000.00	\$0.00	\$119,116.83
Total	Total			\$280,000.00	\$0.00	\$119,116.83

Proposed Accomplishments

Housing Units: 10

	C	Owner	Rent	er		Total	Р	erson
Number assisted:	Total	Hispanic	Total	Hispanic	Total	Hispanic	Total	Hispanic
White:	0	0	0	0	0	0		0
Black/African American:	0	0	0	0	0	0	0	0
Asian:	0	0	0	0	0	0	0	0
American Indian/Alaskan Native:	0	0	0	0	0	0	0	0
Native Hawaiian/Other Pacific Islander:	0	0	0	0	0	0	0	0
American Indian/Alaskan Native & White:	0	0	0	0	0	0	0	0
Asian White:	0	0	0	0	0	0	0	0
Black/African American & White:	0	0	0	0	0	0	0	0
American Indian/Alaskan Native & Black/African American:	0	0	0	0	0	0	0	0
Other multi-racial:	0	0	0	0	0	0	0	0
Asian/Pacific Islander:	0	0	0	0	0	0	0	0
Hispanic:	0	0	0	0	0	0	0	0

OSD AND CRABAN DEVELOPMENT		С	Office o Integrate	rtment of Housin of Community Pla ed Disbursement Summary Report ESSEX C	nning and and Infori (GPR) for	Development mation System	nt em				Date: Time: Page:	
Total:				0	0	0	0	0	0	0	0	
Female-headed Househo	lds:			0		0		0				
Income Category:	Owner	Renter	Total	Person								
Extremely Low	0	0	0	0								
Low Mod	0	0	0	0								
Moderate	0	0	0	0								
Non Low Moderate	0	0	0	0								
Total	0	0	0	0								
Percent Low/Mod												

Annual Accomplishments

No data returned for this view. This might be because the applied filter excludes all data.

.

ST AB CRARTMENT OF ST AB CRARTME	CDBG Activity Summary Rep	Planning and Inform	Development nation System		10-Aug-2022 21:11 28
PGM Year:	2019				
Project:	0053 - Planning & Administration				
IDIS Activity:	2624 - COUNTYWIDE: CDBG Planning and Administration				
Status: Location:	Completed 7/28/2021 12:00:00 AM	Objective: Outcome: Matrix Code:	General Program Administration (21A)	National Objective:	

Initial Funding Date: 03/16/2020

Description:

This activity encompasses the planning and execution of the projects, program coordination, evaluation and monitoring, provision of technical assistance and the dissemination of information to municipal officials and the general public. This year, \$ 1,039,263.00 is being recommended for allocation under this category.

Financing

	Fund Type	Grant Year	Grant	Funded Amount	Drawn In Program Year	Drawn Thru Program Year
CDBG	EN	2019	B19UC340101	\$1,039,263.00	\$0.00	\$1,039,263.00
Total	Total			\$1,039,263.00	\$0.00	\$1,039,263.00

Proposed Accomplishments

Number assisted:		Owner	Ren	ter		Total	F	Person
WINDER ASSISTED.	Total	Hispanic	Total	Hispanic	Total	Hispanic	Total	Hispanic
White:					0	0		
Black/African American:					0	0		
Asian:					0	0		
American Indian/Alaskan Native:					0	0		
Native Hawaiian/Other Pacific Islander:					0	0		
American Indian/Alaskan Native & White:					0	0		
Asian White:					0	0		
Black/African American & White:					0	0		
American Indian/Alaskan Native & Black/African American:					0	0		
Other multi-racial:					0	0		
Asian/Pacific Islander:					0	0		
Hispanic:					0	0		
Total:	0	0	0	0	0	0	0	0
								Pana: 28



U.S. Department of Housing and Urban Development Office of Community Planning and Development Integrated Disbursement and Information System CDBG Activity Summary Report (GPR) for Program Year 2021 ESSEX COUNTY
 Date:
 10-Aug-2022

 Time:
 21:11

 Page:
 29

Female-headed Households:

0

Income Category:	Owner	Renter	Total	Person
Extremely Low			0	
Low Mod			0	
Moderate			0	
Non Low Moderate			0	
Total	0	0	0	0
Percent Low/Mod				

Annual Accomplishments

No data returned for this view. This might be because the applied filter excludes all data.



U.S. Department of Housing and Urban Development Office of Community Planning and Development Integrated Disbursement and Information System CDBG Activity Summary Report (GPR) for Program Year 2021 ESSEX COUNTY

PGM Year:	2014									
Project:	0011 - Reprogramming: Township of Montclair- Fire Station Barrier Free Improvements									
IDIS Activity:	2625 - MONTCLAIR: ADA Improvements to Pine St. & Va	alley Rd. Fire Stations								
Status:	Completed 11/24/2021 12:00:00 AM	Objective:	Create suitable living environments							
Location:	205 Claremont Ave Montclair, NJ 07042-3401	Outcome:	Availability/accessibility							
		Matrix Code:	Fire Station/Equipment (030)	National Objective: LMA						

Activity to prevent, prepare for, and respond to Coronavirus: No

Initial Funding Date: 03/16/2020

Description:

This activity entails installing new motion sensor door for the front entrance to Fire Headquarters at 1 Pine Street, plus two sets of new motion sensor doors on the second floor. The building has an elevator but the doors are not barrier free.

These improvements will provide unimpeded access into the building, to the elevator and to the second floor meeting room that is currently used for community events, meetings and as a pooling place.

In addition, a new barrier-free bathroom will be provided for the fire station at 588 Valley Road.

This fire station is used as a poling place and this improvement will ensure that the bathroom facilities are barrier-free.

Financing

	Fund Type	Grant Year	Grant	Funded Amount	Drawn In Program Year	Drawn Thru Program Year
CDBG	EN	2019	B19UC340101	\$28,000.00	\$28,000.00	\$28,000.00
Total	Total			\$28,000.00	\$28,000.00	\$28,000.00

Proposed Accomplishments

Public Facilities: 1,215

Total Population in Service Area: 1,590

Census Tract Percent Low / Mod: 68.20

Annual Accomplishments

Years	Accomplishment Narrative	# Benefitting

2021

ST AB CRARTMENT OR ST AB CRARTME	CDBG Activity Summary	unity Planning and I rsement and Inform	Development nation System		10-Aug-2022 21:11 31
PGM Year: Project:	2020 0013 - Montclair - Strategic Mentoring, Inc DBA Brother to	Brother			
IDIS Activity:	2647 - Montclair-Strategic Mentoring/Brother to Brother St		erment PY20		
Status: Location:	Completed 1/7/2022 12:00:00 AM 11 Pine St Montclair, NJ 07042-4346	Objective: Outcome: Matrix Code:	Create suitable living environments Availability/accessibility Youth Services (05D)	National Objective:	LMC

03/10/2021

Initial Funding Date:

Description:

Summer youth empowerment program to create suitable living environment for low-income disadvantaged youth in Montclair area. Social activity goals include the development of higher self esteem, avoidance of substance abuse & to learn appropriate behavior in a variety of social situations Financing

	Fund Type	Fund Type Grant Year Grant		Funded Amount	Drawn In Program Year	Drawn Thru Program Year	
CDBG	EN	2020	B20UC340101	\$9,486.00	\$2,633.50	\$9,486.00	
Total	Total			\$9,486.00	\$2,633.50	\$9,486.00	

Proposed Accomplishments

People (General): 65

	C)wner	Rent	er		Total	Pe	erson
Number assisted:	Total	Hispanic	Total	Hispanic	Total	Hispanic	Total	Hispanic
White:	0	0	0	0	0	0	0	0
Black/African American:	0	0	0	0	0	0	0	0
Asian:	0	0	0	0	0	0	0	0
American Indian/Alaskan Native:	0	0	0	0	0	0	0	0
Native Hawaiian/Other Pacific Islander:	0	0	0	0	0	0	1	0
American Indian/Alaskan Native & White:	0	0	0	0	0	0	0	0
Asian White:	0	0	0	0	0	0	0	0
Black/African American & White:	0	0	0	0	0	0	0	0
American Indian/Alaskan Native & Black/African American:	0	0	0	0	0	0	0	0
Other multi-racial:	0	0	0	0	0	0	46	2
Asian/Pacific Islander:	0	0	0	0	0	0	0	0
Hispanic:	0	0	0	0	0	0	0	0

STANDENT OF HOUSING LAND		U.S. Department of Housing and Urban Development Office of Community Planning and Development Integrated Disbursement and Information System CDBG Activity Summary Report (GPR) for Program Year 2021 ESSEX COUNTY								Date: 10-Aug-2022 Time: 21:11 Page: 32	
Total:				0	0	0	0	0	0	47	2
Female-headed Househo	olds:			0		0		0			
Income Category:	Owner	Renter	Total	Person							
Extremely Low	0	0	0	18							
Low Mod	0	0	0	9							
Moderate	0	0	0	1							
Non Low Moderate	0	0	0	19							
Total	0	0	0	47							
Percent Low/Mod				59.6%							
Annual Accomplishments	6										
Years Accompl	lishment Na	rrative									# Benefitting

2020

.

ST AS AN DEVELO	CDBG Activity Summary Rej	Planning and I lient and Inform	Development nation System		10-Aug-2022 21:11 33
PGM Year:	2020				
Project:	0051 - 1st Cerebral Palsy of NJ - Facility Expansion				
IDIS Activity:	2656 - CTWY First Cerebral Palsy of NJ - Upgrade HVAC Syst	em PY20			
Status: Location:	Open 9 Sanford Ave Belleville, NJ 07109-1221	Objective: Outcome: Matrix Code:	Create suitable living environments Availability/accessibility Services for Persons with Disabilities (05B)	National Objective:	LMC

Initial Funding Date: 03/11/2021

Description:

Expand existing facility to include new rooms for the adult day care program was indefinitely postponed.PY20 1st Cerebral Palsy was awarded \$300,000 to expand its facility. Due to significantly higher than expected bid costs for this project, the agency has decided to indefinitely postpone this project.

Furthermore, the agency is requesting that the scope of this project be modified to include a major upgrade to an outdated HVAC system, an activity that will ensure the agency can continue to operate more efficiently in its current location and deliver services to a growing consumer base.

Financing

	Fund Type	Grant Year	Grant	Funded Amount	Drawn In Program Year	Drawn Thru Program Year
CDBG	EN	2016	B16UC340101	\$106,540.09	\$0.00	\$0.00
CDBG		2017	B17UC340101	\$193,459.91	\$0.00	\$0.00
Total	Total			\$300,000.00	\$0.00	\$0.00

Proposed Accomplishments

People (General): 60

Number estated	C	Owner	Rent	er		Total	Person	
Number assisted:	Total	Hispanic	Total	Hispanic	Total	Hispanic	Total	Hispanic
White:	0	0	0	0	0	0		0
Black/African American:	0	0	0	0	0	0	0	0
Asian:	0	0	0	0	0	0	0	0
American Indian/Alaskan Native:	0	0	0	0	0	0	0	0
Native Hawaiian/Other Pacific Islander:	0	0	0	0	0	0	0	0
American Indian/Alaskan Native & White:	0	0	0	0	0	0	0	0
Asian White:	0	0	0	0	0	0	0	0
Black/African American & White:	0	0	0	0	0	0	0	0
American Indian/Alaskan Native & Black/African American:	0	0	0	0	0	0	0	0
Other multi-racial:	0	0	0	0	0	0	0	0

OSD AND L'A BAN DEVELOPIN		С	Office of Integrat	artment of Housin of Community Pla ed Disbursement Summary Report ESSEX C	nning and and Inforr (GPR) for	Development mation System	nt em					10-Aug-2022 21:11 34
Asian/Pacific Islander:				0	0	0	0	0	0	0	0	
Hispanic:				0	0	0	0	0	0	0	0	
Total:				0	0	0	0	0	0	0	0	
Female-headed Household	ls:			0		0		0				
Income Category:	Owner	Renter	Total	Person								
Extremely Low	0	0	0	0								
Low Mod	0	0	0	0								
Moderate	0	0	0	0								
Non Low Moderate	0	0	0	0								
Total	0	0	0	0								

Percent Low/Mod

Annual Accomplishments

No data returned for this view. This might be because the applied filter excludes all data.

SN AN DEVEL	CDBG Activity Summary	hity Planning and I sement and Inform	Development nation System	Date: 10-Aug-2022 Time: 21:11 Page: 35
PGM Year:	2020			
Project:	0052 - Northwest Essex - Public Facility Improvement			
IDIS Activity:	2663 - CTWY Northwest Essex - Public Facility Improvement	nt PY20		
Status: Location:	Canceled 1/25/2022 12:00:00 AM 570 Belleville Ave Belleville, NJ 07109-1308	Objective: Outcome: Matrix Code:	Create suitable living environments Availability/accessibility Health Facilities (03P)	National Objective: LMC
Activity to prev	ent, prepare for, and respond to Coronavirus: No			
Initial Funding	Date: 03/11/2021			
Description:				
	acility with energy efficient fixtures. canceled and funds were reallocated to PY19 ADA Ramps of	due to inflated costs	necessary to complete the ADA Ramps proj	ect.

Financing

No data returned for this view. This might be because the applied filter excludes all data.

Proposed Accomplishments

Public Facilities: 897

	Owner		Renter		Total		Person	
Number assisted:	Total	Hispanic	Total	Hispanic	Total	Hispanic	Total	Hispanic
White:	0	0	0	0	0	0		0
Black/African American:	0	0	0	0	0	0	0	0
Asian:	0	0	0	0	0	0	0	0
American Indian/Alaskan Native:	0	0	0	0	0	0	0	0
Native Hawaiian/Other Pacific Islander:	0	0	0	0	0	0	0	0
American Indian/Alaskan Native & White:	0	0	0	0	0	0	0	0
Asian White:	0	0	0	0	0	0	0	0
Black/African American & White:	0	0	0	0	0	0	0	0
American Indian/Alaskan Native & Black/African American:	0	0	0	0	0	0	0	0

OSD AND LAND DEVELOPMU		С	Office of Integrate	rtment of Housin f Community Pla ed Disbursement Summary Report ESSEX C	nning and and Inforr (GPR) for	Development mation System	nt em				Date: Time: Page:	21:11
Other multi-racial:				0	0	0	0	0	0	0	0	
Asian/Pacific Islander:				0	0	0	0	0	0	0	0	
Hispanic:				0	0	0	0	0	0	0	0	
Total:				0	0	0	0	0	0	0	0	
Female-headed Househo	olds:			0		0		0				
Income Category:	Owner	Renter	Total	Person								
Extremely Low	0	0	0	0								
Low Mod	0	0	0	0								
Moderate	0	0	0	0								
Non Low Moderate	0	0	0	0								
Total	0	0	0	0								

Percent Low/Mod

Annual Accomplishments

No data returned for this view. This might be because the applied filter excludes all data.

.

ARTN	ENTOFHOU
A U.S.	5ING 1
CARBAN	DEVELOPH

PGM Year:	2020				
Project:	0053 - Wynona's House - Public Facility Improvement				
IDIS Activity:	2668 - CTWY Wynona's House Public Facility Improven	nents PY20			
Status:		Objective:	Create suitable living environments		
Location:	185 Washington St Newark, NJ 07102-3011	Outcome:	Availability/accessibility		1.110
		Matrix Code:	Abused and Neglected Children Facilities (03Q)	National Objective:	LMC
Activity to prev	vent prenare for and respond to Coronavirus: No				

Activity to prevent, prepare for, and respond to Coronavirus: No

03/11/2021

Initial Funding Date:

Description:

Child Advocacy Center Accessible Entrance

Financing

	Fund Type	Grant Year	Grant	Funded Amount	Drawn In Program Year	Drawn Thru Program Year
CDBG	EN	2018	B18UC340101	\$121,250.00	\$0.00	\$0.00
Total	Total			\$121,250.00	\$0.00	\$0.00

Proposed Accomplishments

Public Facilities: 990

	C	Owner	Renter		Total		Person	
Number assisted:	Total	Hispanic	Total	Hispanic	Total	Hispanic	Total	Hispanic
White:	0	0	0	0	0	0		0
Black/African American:	0	0	0	0	0	0	0	0
Asian:	0	0	0	0	0	0	0	0
American Indian/Alaskan Native:	0	0	0	0	0	0	0	0
Native Hawaiian/Other Pacific Islander:	0	0	0	0	0	0	0	0
American Indian/Alaskan Native & White:	0	0	0	0	0	0	0	0
Asian White:	0	0	0	0	0	0	0	0
Black/African American & White:	0	0	0	0	0	0	0	0
American Indian/Alaskan Native & Black/African American:	0	0	0	0	0	0	0	0
Other multi-racial:	0	0	0	0	0	0	0	0
Asian/Pacific Islander:	0	0	0	0	0	0	0	0
Hispanic:	0	0	0	0	0	0	0	0
Total:	0	0	0	0	0	0	0	0



 Date:
 10-Aug-2022

 Time:
 21:11

 Page:
 38

0

Female-headed Househ	olds:			0	0
Income Category:	Owner	Renter	Total	Person	
Extremely Low	0	0	0	0	
Low Mod	0	0	0	0	
Moderate	0	0	0	0	
Non Low Moderate	0	0	0	0	
Total	0	0	0	0	

Percent Low/Mod

Annual Accomplishments

ST AS CHORNENT OF	Office of Con Integrated Dis	nt of Housing and Urban nmunity Planning and D sbursement and Informa nary Report (GPR) for P ESSEX COUNTY	evelopment ation System		10-Aug-2022 21:11 39
PGM Year:	2020				
Project:	0043 - CDBG Planning & Administration				
IDIS Activity:	2669 - Countywide Planning & Administration PY20				
Status: Location:	Open ,	Objective: Outcome: Matrix Code:	General Program Administration (21A)	National Objective:	

Activity to prevent, prepare for, and respond to Coronavirus: No

Initial Funding Date: 03/11/2021

Description:

This activity encompasses the planning & execution of the projects, program coordination, evaluation & monitoring, provision of technical assistance & the dissemination of information to municipal officials & the general public

Financing

	Fund Type	Grant Year	Grant	Funded Amount	Drawn In Program Year	Drawn Thru Program Year
CDBG	EN	2020	B20UC340101	\$1,093,983.00	\$71,813.93	\$775,117.61
Total	Total			\$1,093,983.00	\$71,813.93	\$775,117.61

Proposed Accomplishments

	(Owner	Ren	ter		Total	Person	
Number assisted:	Total	Hispanic	Total	Hispanic	Total	Hispanic	Total	Hispanic
White:					0	0		
Black/African American:					0	0		
Asian:					0	0		
American Indian/Alaskan Native:					0	0		
Native Hawaiian/Other Pacific Islander:					0	0		
American Indian/Alaskan Native & White:					0	0		
Asian White:					0	0		
Black/African American & White:					0	0		
American Indian/Alaskan Native & Black/African American:					0	0		
Other multi-racial:					0	0		
Asian/Pacific Islander:					0	0		
Hispanic:					0	0		
Total:	0	0	0	0	0	0	0	0



 Date:
 10-Aug-2022

 Time:
 21:11

 Page:
 40

Female-headed Households:

0

Income Category:	Owner	Renter	Total	Person
Extremely Low			0	
Low Mod			0	
Moderate			0	
Non Low Moderate			0	
Total	0	0	0	0
Percent Low/Mod				

Annual Accomplishments

SD AND EVELO	CDBG Activity Summary Rep	Planning and [ent and Inform	Development ation System		10-Aug-2022 21:11 41
PGM Year: Project:	2020 0006 - Montclair - Glenridge Avenue Streetscape Improvement	Project			
IDIS Activity:	2680 - Mont-Glenridge Avenue Streetscape Improvement PY20				
Status: Location:	Open 205 Claremont Ave Montclair, NJ 07042-3401	Objective: Outcome: Matrix Code:	Create suitable living environments Availability/accessibility Street Improvements (03K)	National Objective:	LMA

Activity to prevent, prepare for, and respond to Coronavirus: No

Initial Funding Date:

05/12/2021

Description:

Financing

	Fund Type	Grant Year	Grant	Funded Amount	Drawn In Program Year	Drawn Thru Program Year
CDBG	EN	2019	B19UC340101	\$140,946.00	\$0.00	\$0.00
Total	Total			\$140,946.00	\$0.00	\$0.00

Proposed Accomplishments

People (General) : 2,620 Total Population in Service Area: 1,100 Census Tract Percent Low / Mod: 60.00

Annual Accomplishments

STAN AND EVELO	U.S. Department of Housing and Urban Development D Office of Community Planning and Development Ti Integrated Disbursement and Information System Pa CDBG Activity Summary Report (GPR) for Program Year 2021 ESSEX COUNTY				Date: Time: Page:	10-Aug-2022 21:11 42		
PGM Year:	2020							
Project:	0007 - Montclair -	Maple Avenue Sev	ver Repair - Phase 2					
IDIS Activity:	2681 - Montclair-N	/laple/Woodland Av	ve. Sewer Repair PHII PY20)				
Status: Location:	Completed 5/25/2022 12:00:00 AM 205 Claremont Ave Montclair, NJ 07042-3401		Objective: Outcome: Matrix Code:	Create suitable living Availability/accessib Water/Sewer Improv	ility	tional Objective:	LMA	
Activity to prev	ent, prepare for, ar	nd respond to Cor	ronavirus: No					
Initial Funding	Date:	05/26/2021						
Description:								
Water Main relin Financing	ing Phase II							
	Fund Type	Grant Year	Grant	Fu	nded Amount	Drawn In Program Year	Drawn Thru P	rogram Year
CDBG	EN	2019	B19UC340101		\$52,927.20	\$52,927.20		\$52,927.20
Total	Total				\$52,927.20	\$52,927.20		\$52,927.20
•	mplishments ation in Service Area ct Percent Low / Mo							

Annual Accomplishments

Years	Accomplishment Narrative	# Benefitting
2020		

- - - -

.

ST AB AN DEVELO	★ 6Integrated Disbursement and Information SystemPag≿CDBG Activity Summary Report (GPR) for Program Year 2021				Date: Time: Page:	10-Aug-2022 21:11 43		
PGM Year:	2019							
Project:	0007 - Montclair - N	Maple & Woodland	Avenue Sewer Improveme	ent PHI				
IDIS Activity:	2685 - Montclair-M	aple/Woodland Av	ve. Sewer Repair PHI PY19					
Status: Location:	Completed 6/15/2021 12:00:00 AM 205 Claremont Ave Montclair, NJ 07042-3401		Objective: Outcome: Matrix Code:	Create suitable living Availability/accessibi Water/Sewer Improv	lity	ational Objective:	LMA	
Activity to prev	ent, prepare for, an	d respond to Cor	onavirus: No					
Initial Funding	Date:	05/26/2021						
Description:								
Flushing, scoping and lining of 1925 LF of a 24" sewer pipe. This pipe is a major collection point for the sewer system that serves the neighborhood. Financing								
	Fund Type	Grant Year	Grant	Eu	nded Amount	Drawn In Program Year	Drawn Thru Pr	ogram Vear
CDBG	EN	2019	B19UC340101	Fu	\$133,617.50	\$0.00		\$133,617.50
Total	Total	2010	2.0000.0.01		\$133,617.50	\$0.00		\$133,617.50
Proposed Acco						, ,,,,,,,,,,,,,,,,,,,,,,,,,,,,,,,,,,,		

Proposed Accomplishments

Total Population in Service Area: 2,405 Census Tract Percent Low / Mod: 64.45

Annual Accomplishments

ST ARTMENT OF	U.S. Department Office of Comn Integrated Disb CDBG Activity Summa	of Housing and Urba nunity Planning and I ursement and Inform Iry Report (GPR) for F ESSEX COUNTY	Development nation System		10-Aug-2022 21:11 44
PGM Year: Project:	2019 0016 - Orange - Central Park Playground Improvements				
IDIS Activity:	2687 - Orange-Central Park Playground Improvements F				
Status: Location:	Completed 6/2/2021 12:00:00 AM 29 N Day St Orange, NJ 07050-3608	Objective: Outcome: Matrix Code:	Create suitable living environments Availability/accessibility Parks, Recreational Facilities (03F)	National Objective:	LMA
Activity to prev	vent, prepare for, and respond to Coronavirus: No				
Initial Funding	Date: 05/27/2021				

Description:

This activity entails implementing various improvements to the playground along the Central Avenue frontage that is very old and in need of replacement. Resurfacing the tennis courts and intallation of a handball court will be part of this project.

Financing

	Fund Type	Grant Year	Grant	Funded Amount	Drawn In Program Year	Drawn Thru Program Year
CDBG	EN	2019	B19UC340101	\$139,996.18	\$0.00	\$139,996.18
Total	Total			\$139,996.18	\$0.00	\$139,996.18

Proposed Accomplishments

Public Facilities : 8,250 Total Population in Service Area: 1,560 Census Tract Percent Low / Mod: 71.79

Annual Accomplishments

Years	Accomplishment Narrative	# Benefitting
0000		

2020

ST AD CR BAN DEVEL	Lintegrated Disburs CDBG Activity Summary I	nity Planning and E ement and Inform	Development ation System		10-Aug-2022 21:11 45		
PGM Year:	2019						
Project:	0017 - Orange - Colgate Park Pool Improvements						
IDIS Activity:	2688 - Orange-Colgate Park Pool Improvements PY19						
Status: Location:	Completed 10/8/2021 12:00:00 AM 29 N Day St Orange, NJ 07050-3608	Objective: Outcome: Matrix Code:	Create suitable living environments Availability/accessibility Neighborhood Facilities (03E)	National Objective:	LMA		
Activity to prevent, prepare for, and respond to Coronavirus: No							
Initial Funding	Date: 05/27/2021						
Description:							
This activity entails rehabilitating the pool, which consists of sandblasting & resurfacing the granite pool, as well as upgrading all of the equipment plumbing & chemical tanks to the latest standards.							

Financing

	Fund Type	Grant Year	Grant	Funded Amount	Drawn In Program Year	Drawn Thru Program Year
CDBG	EN	2019	B19UC340101	\$115,000.00	\$115,000.00	\$115,000.00
Total	Total			\$115,000.00	\$115,000.00	\$115,000.00

Proposed Accomplishments

Public Facilities : 1,615 Total Population in Service Area: 2,275 Census Tract Percent Low / Mod: 70.99

Annual Accomplishments

Years	Accomplishment Narrative	# Benefitting
2024		

2021



PGM Year:	2020				
Project:	0016 - Orange - Central Playground Improvements PY20				
IDIS Activity:	2689 - Orange-Central Park Play Ground Improvements PY20				
Status: Location:	Open 29 N Day St Orange, NJ 07050-3608	Objective: Outcome: Matrix Code:	Create suitable living environments Availability/accessibility Parks, Recreational Facilities (03F)	National Objective:	LMA

Activity to prevent, prepare for, and respond to Coronavirus: No

Initial Funding Date:

Description:

this activity entrails implementing various improvements to the play ground along the Central Ave.

05/27/2021

Financing

	Fund Type	Grant Year	Grant	Funded Amount	Drawn In Program Year	Drawn Thru Program Year
CDBG	EN	2019	B19UC340101	\$140,000.00	\$0.00	\$0.00
Total	Total			\$140,000.00	\$0.00	\$0.00

Proposed Accomplishments

Public Facilities : 4,500 Total Population in Service Area: 1,560 Census Tract Percent Low / Mod: 71.79

Annual Accomplishments

ARTMENT OF	Integrated Disbursen CDBG Activity Summary Re	y Planning and [nent and Inform	Development nation System		10-Aug-2022 21:11 47				
PGM Year:	2020								
Project:	0017 - Orange - Colgate Park Pool Improvements								
IDIS Activity:	2691 - Orange-Colgate Park Pool PY20								
Status: Location:	Open 29 N Day St Orange, NJ 07050-3608	Objective: Outcome: Matrix Code:	Create suitable living environments Availability/accessibility Neighborhood Facilities (03E)	National Objective:	LMA				
Activity to prevent, prepare for, and respond to Coronavirus: No									
Initial Funding	Date: 05/27/2021								
Description:									
This activity inclu	udes the purposed Colgate Park Pool improvements will be refu	hishing the eviction	na pool while improving the conditions of the	e plumbing and amonities fo	or the				

This activity includes the purposed Colgate Park Pool improvements will be refurbishing the existing pool while improving the conditions of the plumbing and amenities for the community to use.

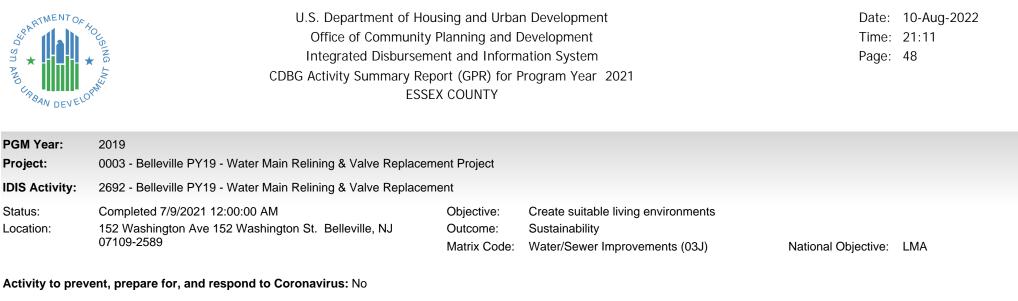
Financing

	Fund Type	Grant Year	Grant	Funded Amount	Drawn In Program Year	Drawn Thru Program Year
CDBG	EN	2019	B19UC340101	\$140,500.00	\$0.00	\$0.00
Total	Total			\$140,500.00	\$0.00	\$0.00

Proposed Accomplishments

Public Facilities : 30,731 Total Population in Service Area: 2,275 Census Tract Percent Low / Mod: 70.99

Annual Accomplishments



Initial Funding Date: 06/22/2021

Description:

Relining existing water mains in the main area by cleaning the walls of the pipes & then relining them with a cement mortar lining mix.

All insufficient valves will be replaced as well as any deficient fire hydrants.

Where applicable, roadways are to be excavated for the project & then reconstructed.

Financing

	Fund Type	Grant Year	Grant	Funded Amount	Drawn In Program Year	Drawn Thru Program Year
		Pre-2015		\$42,300.00	\$0.00	\$0.00
		2014	B14UC340101		\$42,300.00	\$42,300.00
CDBG	EN	2016	B16UC340101	\$7,700.00	\$7,700.00	\$7,700.00
		2018	B18UC340101	\$31,488.11	\$31,488.11	\$31,488.11
		2019	B19UC340101	\$253,271.89	\$253,271.89	\$253,271.89
Total	Total			\$334,760.00	\$334,760.00	\$334,760.00

Proposed Accomplishments

People (General): 168

Total Population in Service Area: 2,345

Census Tract Percent Low / Mod: 44.78

Annual Accomplishments

Years	Accomplishment Narrative	# Benefitting
2024		

2021

STA BAN DEVELO	U.S. Department of Housing and Urban Development Date: 1 Office of Community Planning and Development Time: 2 Integrated Disbursement and Information System Page: 4 CDBG Activity Summary Report (GPR) for Program Year 2021 ESSEX COUNTY							
PGM Year:	2019							
Project:	0027 - West Orang	ge - Walkway Impr	ovements					
IDIS Activity:	2694 - West Orang	ge PY19 Walkway	Improvements 34-38 Main	St. Parking Yar	Ł			
Status: Location:	Completed 7/8/20: 66 Main St 66 Mai		nge, NJ 07052-5404	Objective: Outcome: Matrix Code:	utcome: Availability/accessibility			LMA
Activity to prev	ent, prepare for, ar	nd respond to Cor	onavirus: No					
Initial Funding	Date:	07/07/2021						
Description:								
A new ADA com	ils replacing the det pliant curb will be in ns and striping will b	stalled for handica	walkway with a new brick b accessibility.	paver walkway.				
	Fund Type	Grant Year	Grant	Fu	nded Amount	Drawn In Program Year	Drawn Thru P	rogram Year
CDBG	EN	2019	B19UC340101		\$64,600.00	\$64,600.00		\$64,600.00
Total	Total				\$64,600.00	\$64,600.00		\$64,600.00
•	neral) : 635 ation in Service Area ct Percent Low / Mo							

Years Accomplishment Narrative # Benefitting

2021



PGM Year:	2019				
Project:	0021 - Verona - ADA & Pavement Improvements at Communit	y Development C	Center		
IDIS Activity:	2695 - Verona ADA Improvement at Community Development	Center PY19			
Status:	Completed 10/25/2021 12:00:00 AM	Objective:	Create suitable living environments		
Location:	10 Commerce Ct 10 Commerce Court Verona, NJ 07044- 1903	Outcome:	Availability/accessibility		
		Matrix Code:	Sidewalks (03L)	National Objective:	LMC

Activity to prevent, prepare for, and respond to Coronavirus: No

Initial Funding Date: 07/29/2021

Description:

This activity entails bringing the sidewalks & crosswalks up to currant ADA standards & ensure the accessible route is within the required grade. This will provide a ramp to the field levels & lower level parking lot.

Financing

	Fund Type	Grant Year	Grant	Funded Amount	Drawn In Program Year	Drawn Thru Program Year
CDBG	EN	2019	B19UC340101	\$55,020.00	\$55,020.00	\$55,020.00
Total	Total			\$55,020.00	\$55,020.00	\$55,020.00

Proposed Accomplishments

People (General): 536

	Owner		Renter		Total		Person	
Number assisted:	Total	Hispanic	Total	Hispanic	Total	Hispanic	Total	Hispanic
White:	0	0	0	0	0	0	522	0
Black/African American:	0	0	0	0	0	0	0	0
Asian:	0	0	0	0	0	0	7	0
American Indian/Alaskan Native:	0	0	0	0	0	0	0	0
Native Hawaiian/Other Pacific Islander:	0	0	0	0	0	0	0	0
American Indian/Alaskan Native & White:	0	0	0	0	0	0	0	0
Asian White:	0	0	0	0	0	0	0	0
Black/African American & White:	0	0	0	0	0	0	0	0
American Indian/Alaskan Native & Black/African American:	0	0	0	0	0	0	0	0
Other multi-racial:	0	0	0	0	0	0	7	7
Asian/Pacific Islander:	0	0	0	0	0	0	0	0
Hispanic:	0	0	0	0	0	0	0	0

ST AND LABOR AND DEVELOPMENT OF HOUSING LA	U.S. Department of Housing and Urban Development Office of Community Planning and Development Integrated Disbursement and Information System CDBG Activity Summary Report (GPR) for Program Year 2021 ESSEX COUNTY						Date: 10-Aug-2022 Time: 21:11 Page: 51				
Total:				0	0	0	0	0	0	536	7
Female-headed Househol	ds:			0		0		0			
Income Category:	Owner	Renter	Total	Person							
Extremely Low	0	0	0	0							
Low Mod	0	0	0	0							
Moderate	0	0	0	536							
Non Low Moderate	0	0	0	0							
Total	0	0	0	536							
Percent Low/Mod				100.0%							
Annual Accomplishments											
Years Accompl	ishment Na	rrative									# Benefitting

2019

.

ST ARTMENT OF	U.S. Department of Ho Office of Community Integrated Disbursen CDBG Activity Summary Re ESS	Planning and I nent and Inform	Development nation System		10-Aug-2022 21:11 52
PGM Year:	2019 0022 Vorona ADA Ramos at Various Intersections BV10				
Project:	0022 - Verona - ADA Ramps at Various Intersections PY19				
IDIS Activity:	2696 - Verona-ADA Ramps at Various Intersections PY19				
Status: Location:	Completed 11/29/2021 12:00:00 AM 10 Commerce Ct 10 Commerce Court Verona, NJ 07044- 1903	Objective: Outcome: Matrix Code:	Create suitable living environments Availability/accessibility Street Improvements (03K)	National Objective:	LMC

Activity to prevent, prepare for, and respond to Coronavirus: No

Initial Funding Date:

Description:

This activity entails installing ADA compliant curb ramps at various intersections throughout the township.

07/29/2021

Financing

	Fund Type	Grant Year	Grant	Funded Amount	Drawn In Program Year	Drawn Thru Program Year
CDBG	EN	2019	B19UC340101	\$49,412.00	\$49,412.00	\$49,412.00
Total	Total			\$49,412.00	\$49,412.00	\$49,412.00

Proposed Accomplishments

People (General): 1,365

Lunch and a state of	C	Owner	Renter		Total		Person	
Number assisted:	Total	Hispanic	Total	Hispanic	Total	Hispanic	Total	Hispanic
White:	0	0	0	0	0	0	1,281	14
Black/African American:	0	0	0	0	0	0	0	0
Asian:	0	0	0	0	0	0	62	23
American Indian/Alaskan Native:	0	0	0	0	0	0	0	0
Native Hawaiian/Other Pacific Islander:	0	0	0	0	0	0	0	0
American Indian/Alaskan Native & White:	0	0	0	0	0	0	0	0
Asian White:	0	0	0	0	0	0	0	0
Black/African American & White:	0	0	0	0	0	0	0	0
American Indian/Alaskan Native & Black/African American:	0	0	0	0	0	0	7	7
Other multi-racial:	0	0	0	0	0	0	15	0
Asian/Pacific Islander:	0	0	0	0	0	0	0	0
Hispanic:	0	0	0	0	0	0	0	0
Total:	0	0	0	0	0	0	1,365	44

ST AND L'A BAN DEVELOPMU	U.S. Department of Housing and Urban Development Office of Community Planning and Development Integrated Disbursement and Information System CDBG Activity Summary Report (GPR) for Program Year 2021 ESSEX COUNTY									
Female-headed Household	s:			0	0	0				
Income Category:	Owner	Renter	Total	Person						
Extremely Low	0	0	0	0						
Low Mod	0	0	0	0						
Moderate	0	0	0	1,365						
Non Low Moderate	0	0	0	0						
Total	0	0	0	1,365						
Percent Low/Mod				100.0%						
Annual Accomplishments										
Years Accomplis	hment Na	rrative								

2019

Date: 10-Aug-2022

Benefitting

Time: 21:11 Page: 53

ST AN DEVELO	CDBG Activity Summary Report (GPR) for Program Year 2021								
PGM Year:	2020								
Project:	0059 - CDBG-CV Public Services Non-Profit COVID Related Se	ervices							
IDIS Activity:	2697 - Essex County Legal Aid Association PY20 CDBG-CV								
Status: Location:	Open 465 Mlk Jr Blvd Newark, NJ 07102-1735	Objective: Outcome: Matrix Code:	Create suitable living environments Sustainability Legal Services (05C)	National Objective:	LMC				
Activity to prev	activity to prevent prepare for and respond to Coronavirus. Yes								

Activity to prevent, prepare for, and respond to Coronavirus: Yes

Initial Funding Date: 11/23/2021

Description:

Non profit Agency for COVID related activities by providing legal aid for low income tenants facing potential eviction during the pandemic.

Financing

	Fund Type	Grant Year	Grant	Funded Amount	Drawn In Program Year	Drawn Thru Program Year
CDBG	EN	2020	B20UW340101	\$45,000.00	\$0.00	\$0.00
Total	Total			\$45,000.00	\$0.00	\$0.00

Proposed Accomplishments

People (General): 4,000

	C	Owner	Rent	Renter		Total		Person	
Number assisted:	Total	Hispanic	Total	Hispanic	Total	Hispanic	Total	Hispanic	
White:	0	0	0	0	0	0		0	
Black/African American:	0	0	0	0	0	0	0	0	
Asian:	0	0	0	0	0	0	0	0	
American Indian/Alaskan Native:	0	0	0	0	0	0	0	0	
Native Hawaiian/Other Pacific Islander:	0	0	0	0	0	0	0	0	
American Indian/Alaskan Native & White:	0	0	0	0	0	0	0	0	
Asian White:	0	0	0	0	0	0	0	0	
Black/African American & White:	0	0	0	0	0	0	0	0	
American Indian/Alaskan Native & Black/African American:	0	0	0	0	0	0	0	0	
Other multi-racial:	0	0	0	0	0	0	0	0	
Asian/Pacific Islander:	0	0	0	0	0	0	0	0	
Hispanic:	0	0	0	0	0	0	0	0	
Total:	0	0	0	0	0	0	0	0	



 Date:
 10-Aug-2022

 Time:
 21:11

 Page:
 55

0

Female-headed Househo	olds:			0	0
Income Category:	Owner	Renter	Total	Person	
Extremely Low	0	0	0	0	
Low Mod	0	0	0	0	
Moderate	0	0	0	0	
Non Low Moderate	0	0	0	0	
Total	0	0	0	0	

Percent Low/Mod

Annual Accomplishments

SON AND EVEL	Integrated	ent of Housing and Urba ommunity Planning and Disbursement and Inforn nmary Report (GPR) for ESSEX COUNTY		10-Aug-2022 21:11 56	
PGM Year:	2020				
Project:	0059 - CDBG-CV Public Services Non-Profit COVIE	Related Services			
IDIS Activity:	2698 - Family Connections - Counseling Services -	PY20 CDBG-CV			
Status: Location:	Open 7 Glenwood Ave Ste 101 East Orange, NJ 07017	Objective: 1041 Outcome: Matrix Code:	Create economic opportunities Sustainability Mental Health Services (05O)	National Objective:	LMC

Activity to prevent, prepare for, and respond to Coronavirus: Yes

Initial Funding Date:

Description:

11/23/2021

Counseling services to low mod clientele due to COVID related issues during the pandemic

Financing

	Fund Type	Grant Year	Grant	Funded Amount	Drawn In Program Year	Drawn Thru Program Year
CDBG	EN	2020	B20UW340101	\$45,000.00	\$30,600.00	\$30,600.00
Total	Total			\$45,000.00	\$30,600.00	\$30,600.00

Proposed Accomplishments

People (General): 90

	Owner		Renter		Total		Person	
Number assisted:	Total	Hispanic	Total	Hispanic	Total	Hispanic	Total	Hispanic
White:	0	0	0	0	0	0		0
Black/African American:	0	0	0	0	0	0	0	0
Asian:	0	0	0	0	0	0	0	0
American Indian/Alaskan Native:	0	0	0	0	0	0	0	0
Native Hawaiian/Other Pacific Islander:	0	0	0	0	0	0	0	0
American Indian/Alaskan Native & White:	0	0	0	0	0	0	0	0
Asian White:	0	0	0	0	0	0	0	0
Black/African American & White:	0	0	0	0	0	0	0	0
American Indian/Alaskan Native & Black/African American:	0	0	0	0	0	0	0	0
Other multi-racial:	0	0	0	0	0	0	0	0
Asian/Pacific Islander:	0	0	0	0	0	0	0	0
Hispanic:	0	0	0	0	0	0	0	0
Total:	0	0	0	0	0	0	0	0



Date: 10-Aug-2022 Time: 21:11 Page: 57

0

Female-headed Househ	olds:			0	0
Income Category:	Owner	Renter	Total	Person	
Extremely Low	0	0	0	0	
Low Mod	0	0	0	0	
Moderate	0	0	0	0	
Non Low Moderate	0	0	0	0	
Total	0	0	0	0	

Percent Low/Mod

Annual Accomplishments

SO A RTMENTOR	U.S. Department of Office of Commu Integrated Disbur CDBG Activity Summary		10-Aug-2022 21:11 58		
PGM Year:	2020				
Project:	0059 - CDBG-CV Public Services Non-Profit COVID Relat	ted Services			
IDIS Activity:	2699 - Family Promise - Case Mgmt for homeless/at risk of	of homelessness perso	ons PY20 CDBG-CV		
Status: Location:	Open 46 Park St Montclair, NJ 07042-3441	Objective: Outcome: Matrix Code:	Provide decent affordable housing Sustainability Neighborhood Facilities (03E)	National Objective:	LMC
Activity to prov	rent prepare for and respond to Coronavirus. Ves				

Activity to prevent, prepare for, and respond to Coronavirus: Yes

11/23/2021

Initial Funding Date:

Description:

Case management for homelessat risk of homelessness persons due to COVID related issues during the pandemic

Financing

	Fund Type	Grant Year	Grant	Funded Amount	Drawn In Program Year	Drawn Thru Program Year
CDBG	EN	2020	B20UW340101	\$45,000.00	\$13,406.16	\$13,406.16
Total	Total			\$45,000.00	\$13,406.16	\$13,406.16

Proposed Accomplishments

Public Facilities: 60

	Owner		Renter		Total		Person	
lumber assisted:	Total	Hispanic	Total	Hispanic	Total	Hispanic	Total	Hispanic
White:	0	0	0	0	0	0		0
Black/African American:	0	0	0	0	0	0	0	0
Asian:	0	0	0	0	0	0	0	0
American Indian/Alaskan Native:	0	0	0	0	0	0	0	0
Native Hawaiian/Other Pacific Islander:	0	0	0	0	0	0	0	0
American Indian/Alaskan Native & White:	0	0	0	0	0	0	0	0
Asian White:	0	0	0	0	0	0	0	0
Black/African American & White:	0	0	0	0	0	0	0	0
American Indian/Alaskan Native & Black/African American:	0	0	0	0	0	0	0	0
Other multi-racial:	0	0	0	0	0	0	0	0
Asian/Pacific Islander:	0	0	0	0	0	0	0	0
Hispanic:	0	0	0	0	0	0	0	0
Total:	0	0	0	0	0	0	0	0



 Date:
 10-Aug-2022

 Time:
 21:11

 Page:
 59

0

Female-headed Househo	olds:			0	0
Income Category:	Owner	Renter	Total	Person	
Extremely Low	0	0	0	0	
Low Mod	0	0	0	0	
Moderate	0	0	0	0	
Non Low Moderate	0	0	0	0	
Total	0	0	0	0	

Percent Low/Mod

Annual Accomplishments



PGM Year:	2020								
Project:	0059 - CDBG-CV Public Services Non-Profit COVID Related Services								
IDIS Activity:	2700 - Family Service League - counseling for domestic violence victims - PY20 CDBG-CV								
Status: Location:	Open 440 Franklin St Ste 200 Suite 200 Bloomfield, NJ 07003-	Objective: Outcome:	Create suitable living environments Sustainability						
Activity to prov	4379	Matrix Code:	Services for victims of domestic violence, dating violence, sexual assault or stalking (05G)	National Objective:	LMC				

Activity to prevent, prepare for, and respond to Coronavirus: Yes

11/23/2021

Initial Funding Date:

Description:

Non Profit CDBG-CV COVID related activity, Counseling for domestic violence victims due to the pandemic

Financing

	Fund Type	Grant Year	Grant	Funded Amount	Drawn In Program Year	Drawn Thru Program Year
CDBG	EN	2020	B20UW340101	\$43,831.00	\$21,148.66	\$21,148.66
Total	Total			\$43,831.00	\$21,148.66	\$21,148.66

Proposed Accomplishments

People (General): 35

Number essisted	Owner		Renter		Total		Person	
Number assisted:	Total	Hispanic	Total	Hispanic	Total	Hispanic	Total	Hispanic
White:	0	0	0	0	0	0		0
Black/African American:	0	0	0	0	0	0	0	0
Asian:	0	0	0	0	0	0	0	0
American Indian/Alaskan Native:	0	0	0	0	0	0	0	0
Native Hawaiian/Other Pacific Islander:	0	0	0	0	0	0	0	0
American Indian/Alaskan Native & White:	0	0	0	0	0	0	0	0
Asian White:	0	0	0	0	0	0	0	0
Black/African American & White:	0	0	0	0	0	0	0	0
American Indian/Alaskan Native & Black/African American:	0	0	0	0	0	0	0	0
Other multi-racial:	0	0	0	0	0	0	0	0
Asian/Pacific Islander:	0	0	0	0	0	0	0	0
Hispanic:	0	0	0	0	0	0	0	0
Total:	0	0	0	0	0	0	0	0



 Date:
 10-Aug-2022

 Time:
 21:11

 Page:
 61

0

Female-headed Househ	olds:			0	0
Income Category:	Owner	Renter	Total	Person	
Extremely Low	0	0	0	0	
Low Mod	0	0	0	0	
Moderate	0	0	0	0	
Non Low Moderate	0	0	0	0	
Total	0	0	0	0	

Percent Low/Mod

Annual Accomplishments

ST AS UR BAN DEVELO	CDBG Activity Summary Rep	Planning and I ent and Inform	ing and Urban Development lanning and Development nt and Information System rt (GPR) for Program Year 2021 COUNTY				
PGM Year:	2020						
Project:	0059 - CDBG-CV Public Services Non-Profit COVID Related Se	ervices					
IDIS Activity:	2701 - Housing & Neighborhood Development Services (HANDS	S)-Financial Co	nsulting -PY20-CDBG-CV				
Status: Location:	Open 15 S Essex Ave Orange, NJ 07050-2975	Objective: Outcome: Matrix Code:	Create economic opportunities Sustainability Neighborhood Facilities (03E)	National Objective:	LMC		

Activity to prevent, prepare for, and respond to Coronavirus: Yes

11/23/2021

Initial Funding Date:

Description:

Non Profit Covid related activity - Financial consulting for low income residents of the City of Orange due to the pandemic

Financing

	Fund Type	Grant Year	Grant	Funded Amount	Drawn In Program Year	Drawn Thru Program Year
CDBG	EN	2020	B20UW340101	\$20,000.00	\$6,150.00	\$6,150.00
Total	Total			\$20,000.00	\$6,150.00	\$6,150.00

Proposed Accomplishments

Public Facilities: 137

- -	Owner		Renter		Total		Person	
Number assisted:	Total	Hispanic	Total	Hispanic	Total	Hispanic	Total	Hispanic
White:	0	0	0	0	0	0		0
Black/African American:	0	0	0	0	0	0	0	0
Asian:	0	0	0	0	0	0	0	0
American Indian/Alaskan Native:	0	0	0	0	0	0	0	0
Native Hawaiian/Other Pacific Islander:	0	0	0	0	0	0	0	0
American Indian/Alaskan Native & White:	0	0	0	0	0	0	0	0
Asian White:	0	0	0	0	0	0	0	0
Black/African American & White:	0	0	0	0	0	0	0	0
American Indian/Alaskan Native & Black/African American:	0	0	0	0	0	0	0	0
Other multi-racial:	0	0	0	0	0	0	0	0
Asian/Pacific Islander:	0	0	0	0	0	0	0	0
Hispanic:	0	0	0	0	0	0	0	0
Total:	0	0	0	0	0	0	0	0



 Date:
 10-Aug-2022

 Time:
 21:11

 Page:
 63

0

Female-headed Househo	lds:		0	0	
Income Category:	Owner	Renter	Total	Person	
Extremely Low	0	0	0	0	
Low Mod	0	0	0	0	
Moderate	0	0	0	0	
Non Low Moderate	0	0	0	0	
Total	0	0	0	0	

Percent Low/Mod

Annual Accomplishments



PGM Year:	2020						
Project:	0059 - CDBG-CV Public Services Non-Profit COVID Related Services						
IDIS Activity:	2702 - Isaiah House - Managing Shelter during pandemic- PY20-CDBG-CV						
Status: Location:	Open 238 N Munn Ave East Orange, NJ 07017-4208	Objective: Outcome:	Create suitable living environments Sustainability	National Objectives			
		Matrix Code:	Homeless Facilities (not operating costs) (03C)	National Objective:	LIMC		

Activity to prevent, prepare for, and respond to Coronavirus: Yes

Initial Funding Date:

Description:

CDBG-CV non profit agency managing shelter during the Covid pandemic

11/23/2021

Financing

	Fund Type	Grant Year	Grant	Funded Amount	Drawn In Program Year	Drawn Thru Program Year
CDBG	EN	2020	B20UW340101	\$42,000.00	\$0.00	\$0.00
Total	Total			\$42,000.00	\$0.00	\$0.00

Proposed Accomplishments

Public Facilities: 80

Number excited	C)wner	Rent	ter		Total	Person	
Number assisted:	Total	Hispanic	Total	Hispanic	Total	Hispanic	Total	Hispanic
White:	0	0	0	0	0	0		0
Black/African American:	0	0	0	0	0	0	0	0
Asian:	0	0	0	0	0	0	0	0
American Indian/Alaskan Native:	0	0	0	0	0	0	0	0
Native Hawaiian/Other Pacific Islander:	0	0	0	0	0	0	0	0
American Indian/Alaskan Native & White:	0	0	0	0	0	0	0	0
Asian White:	0	0	0	0	0	0	0	0
Black/African American & White:	0	0	0	0	0	0	0	0
American Indian/Alaskan Native & Black/African American:	0	0	0	0	0	0	0	0
Other multi-racial:	0	0	0	0	0	0	0	0
Asian/Pacific Islander:	0	0	0	0	0	0	0	0
Hispanic:	0	0	0	0	0	0	0	0
Total:	0	0	0	0	0	0	0	0



 Date:
 10-Aug-2022

 Time:
 21:11

 Page:
 65

0

Female-headed Househo	lds:			0	0
Income Category:	Owner	Renter	Total	Person	
Extremely Low	0	0	0	0	
Low Mod	0	0	0	0	
Moderate	0	0	0	0	
Non Low Moderate	0	0	0	0	
Total	0	0	0	0	

Percent Low/Mod

Annual Accomplishments



PGM Year:	2020					
Project:	0059 - CDBG-CV Public Services Non-Profit COVID Related Services					
IDIS Activity:	2703 - Main Street Counseling Ctr counseling underserved Hi	ispanic populatic	n - PY20 CDBG-CV			
Status:	Completed 5/9/2022 12:00:00 AM	Objective:	Create suitable living environments			
Location:	8 Marcella Ave West Orange, NJ 07052-4164	Outcome:	Sustainability			
		Matrix Code:	Mental Health Services (050)	National Objective:	LMC	

Activity to prevent, prepare for, and respond to Coronavirus: Yes

Initial Funding Date:

Description:

CDBG CV non profit counseling underserved Hispanic population dur COVID pandemic

11/23/2021

Financing

	Fund Type	Grant Year	Grant	Funded Amount	Drawn In Program Year	Drawn Thru Program Year
CDBG	EN	2020	B20UW340101	\$42,000.00	\$42,000.00	\$42,000.00
Total	Total			\$42,000.00	\$42,000.00	\$42,000.00

Proposed Accomplishments

People (General): 225

Number essisted	Owner		Rent	er	Total		Person	
Number assisted:	Total	Hispanic	Total	Hispanic	Total	Hispanic	Total	Hispanic
White:	0	0	0	0	0	0	126	123
Black/African American:	0	0	0	0	0	0	101	47
Asian:	0	0	0	0	0	0	0	0
American Indian/Alaskan Native:	0	0	0	0	0	0	0	0
Native Hawaiian/Other Pacific Islander:	0	0	0	0	0	0	0	0
American Indian/Alaskan Native & White:	0	0	0	0	0	0	0	0
Asian White:	0	0	0	0	0	0	0	0
Black/African American & White:	0	0	0	0	0	0	0	0
American Indian/Alaskan Native & Black/African American:	0	0	0	0	0	0	0	0
Other multi-racial:	0	0	0	0	0	0	0	0
Asian/Pacific Islander:	0	0	0	0	0	0	0	0
Hispanic:	0	0	0	0	0	0	0	0
Total:	0	0	0	0	0	0	227	170

U.S. Department of Housing and Urban Development	Date: 10-Aug-2022
Office of Community Planning and Development	Time: 21:11
Integrated Disbursement and Information System	Page: 67
CDBG Activity Summary Report (GPR) for Program Year 2021 ESSEX COUNTY	

0

Female-headed Househ	olds:			0	0
Income Category:	Owner	Renter	Total	Person	
Extremely Low	0	0	0	11	
Low Mod	0	0	0	216	
Moderate	0	0	0	0	
Non Low Moderate	0	0	0	0	
Total	0	0	0	227	
Percent Low/Mod				100.0%	

Annual Accomplishments

OSD AND

CAPBAN DEVE

Years **Accomplishment Narrative** 2020 This project aligns with the public improvement need priority by removing barriers to mental health treatment for Low income, Hispanics/Latino residents of Essex County during and in the aftermath of the Pandemic. Also this project will provide immediate, accessible, individual & family counseling in our main facility in West Orange to help prepare, prevent & respond to the pandemic.

Benefitting



PGM Year:	2020						
Project:	0059 - CDBG-CV Public Services Non-Profit COVID Related Services						
IDIS Activity:	2704 - NJ Citizen Action Education Fund- Housing & Economic	c Security project	-PY20 CDBG-CV				
Status:	Open	Objective:	Create economic opportunities				
Location:	625 Broad St Ste 270 Newark, NJ 07102-4418	Outcome:	Sustainability				
		Matrix Code:	Housing Counseling only, under 24 CFR 5.100 (05U)	National Objective:	LMC		

Activity to prevent, prepare for, and respond to Coronavirus: Yes

Initial Funding Date:

Description:

CDBG-CV non profit COVID related Housing & Economic Security Project due to pandemic

11/23/2021

Financing

	Fund Type	Grant Year	Grant	Funded Amount	Drawn In Program Year	Drawn Thru Program Year
CDBG	EN	2020	B20UW340101	\$34,859.00	\$670.73	\$670.73
Total	Total			\$34,859.00	\$670.73	\$670.73

Proposed Accomplishments

People (General): 40

Number assisted	C	Owner	Rent	nter		Total	Person	
Number assisted:	Total	Hispanic	Total	Hispanic	Total	Hispanic	Total	Hispanic
White:	0	0	0	0	0	0		0
Black/African American:	0	0	0	0	0	0	0	0
Asian:	0	0	0	0	0	0	0	0
American Indian/Alaskan Native:	0	0	0	0	0	0	0	0
Native Hawaiian/Other Pacific Islander:	0	0	0	0	0	0	0	0
American Indian/Alaskan Native & White:	0	0	0	0	0	0	0	0
Asian White:	0	0	0	0	0	0	0	0
Black/African American & White:	0	0	0	0	0	0	0	0
American Indian/Alaskan Native & Black/African American:	0	0	0	0	0	0	0	0
Other multi-racial:	0	0	0	0	0	0	0	0
Asian/Pacific Islander:	0	0	0	0	0	0	0	0
Hispanic:	0	0	0	0	0	0	0	0
Total:	0	0	0	0	0	0	0	0



 Date:
 10-Aug-2022

 Time:
 21:11

 Page:
 69

0

Female-headed Househ	olds:			0	0
Income Category:	Owner	Renter	Total	Person	
Extremely Low	0	0	0	0	
Low Mod	0	0	0	0	
Moderate	0	0	0	0	
Non Low Moderate	0	0	0	0	
Total	0	0	0	0	

Percent Low/Mod

Annual Accomplishments

OUR ARTMENT OF		U.S. Department of Housing and Urban Development Office of Community Planning and Development Integrated Disbursement and Information System CDBG Activity Summary Report (GPR) for Program Year 2021 ESSEX COUNTY						
PGM Year:	2020							
Project:	0059 - CDBG-CV Public Services Non-Profit COVID Related	Services						
IDIS Activity:	2705 - National Center for Civic Innovation-legal asst. persor	ns re housing issue	s PY20 CDBG-CV					
Status: Location:	Open 31 Green St Newark, NJ 07102-3614	Objective: Outcome: Matrix Code:	Create economic opportunities Availability/accessibility Legal Services (05C)	National Objective:	LMC			
Activity to prev	rent, prepare for, and respond to Coronavirus: Yes							

Activity to prevent, prepare for, and respond to Coronavirus: Yes

Initial Funding Date: 11/23/2021

Description:

CDBG-CV non profit COVID related legal assistance to low income persons re housing situations during the pandemic

Financing

	Fund Type	Grant Year	Grant	Funded Amount	Drawn In Program Year	Drawn Thru Program Year
CDBG	EN	2020	B20UW340101	\$23,760.00	\$0.00	\$0.00
Total	Total			\$23,760.00	\$0.00	\$0.00

Proposed Accomplishments

People (General): 50

Number and the	C	Owner	Rent	Renter		Total		Person	
Number assisted:	Total	Hispanic	Total	Hispanic	Total	Hispanic	Total	Hispanic	
White:	0	0	0	0	0	0		0	
Black/African American:	0	0	0	0	0	0	0	0	
Asian:	0	0	0	0	0	0	0	0	
American Indian/Alaskan Native:	0	0	0	0	0	0	0	0	
Native Hawaiian/Other Pacific Islander:	0	0	0	0	0	0	0	0	
American Indian/Alaskan Native & White:	0	0	0	0	0	0	0	0	
Asian White:	0	0	0	0	0	0	0	0	
Black/African American & White:	0	0	0	0	0	0	0	0	
American Indian/Alaskan Native & Black/African American:	0	0	0	0	0	0	0	0	
Other multi-racial:	0	0	0	0	0	0	0	0	
Asian/Pacific Islander:	0	0	0	0	0	0	0	0	
Hispanic:	0	0	0	0	0	0	0	0	
Total:	0	0	0	0	0	0	0	0	



 Date:
 10-Aug-2022

 Time:
 21:11

 Page:
 71

0

Female-headed Househ	olds:			0	0
Income Category:	Owner	Renter	Total	Person	
Extremely Low	0	0	0	0	
Low Mod	0	0	0	0	
Moderate	0	0	0	0	
Non Low Moderate	0	0	0	0	
Total	0	0	0	0	

Percent Low/Mod

Annual Accomplishments

No data returned for this view. This might be because the applied filter excludes all data.

ST AB CR BAN DEVELO	CDBG Activity Summary	U.S. Department of Housing and Urban Development Office of Community Planning and Development Integrated Disbursement and Information System CDBG Activity Summary Report (GPR) for Program Year 2021 ESSEX COUNTY							
PGM Year:	2020								
Project:	0059 - CDBG-CV Public Services Non-Profit COVID Relate	ed Services							
IDIS Activity:	2706 - NW Essex Community Healthcare Network-help per	rsons w/behavioral di	isabPY20 CDBG-CV						
Status: Location:	Open 570 Belleville Ave Belleville, NJ 07109-1308	Objective: Outcome: Matrix Code:	Create suitable living environments Sustainability Health Facilities (03P)	National Objective:	LMC				
Activity to prev	Activity to prevent, prepare for, and respond to Coronavirus: Yes								

Activity to prevent, prepare for, and respond to Coronavirus: Yes

Initial Funding Date: 11/23/2021

Description:

CDBG-CV non profit COVID related counseling services to help persons with behavioral disabilities to address pandemic health issues

Financing

	Fund Type	Grant Year	Grant	Funded Amount	Drawn In Program Year	Drawn Thru Program Year
CDBG	EN	2020	B20UW340101	\$38,000.00	\$0.00	\$0.00
Total	Total			\$38,000.00	\$0.00	\$0.00

Proposed Accomplishments

Public Facilities : 500

- -	Owner		Rent	Renter		Total		Person	
Number assisted:	Total	Hispanic	Total	Hispanic	Total	Hispanic	Total	Hispanic	
White:	0	0	0	0	0	0		0	
Black/African American:	0	0	0	0	0	0	0	0	
Asian:	0	0	0	0	0	0	0	0	
American Indian/Alaskan Native:	0	0	0	0	0	0	0	0	
Native Hawaiian/Other Pacific Islander:	0	0	0	0	0	0	0	0	
American Indian/Alaskan Native & White:	0	0	0	0	0	0	0	0	
Asian White:	0	0	0	0	0	0	0	0	
Black/African American & White:	0	0	0	0	0	0	0	0	
American Indian/Alaskan Native & Black/African American:	0	0	0	0	0	0	0	0	
Other multi-racial:	0	0	0	0	0	0	0	0	
Asian/Pacific Islander:	0	0	0	0	0	0	0	0	
Hispanic:	0	0	0	0	0	0	0	0	
Total:	0	0	0	0	0	0	0	0	



 Date:
 10-Aug-2022

 Time:
 21:11

 Page:
 73

0

Female-headed Househo	lds:		0	0	
Income Category:	Owner	Renter	Total	Person	
Extremely Low	0	0	0	0	
Low Mod	0	0	0	0	
Moderate	0	0	0	0	
Non Low Moderate	0	0	0	0	
Total	0	0	0	0	

Percent Low/Mod

Annual Accomplishments

No data returned for this view. This might be because the applied filter excludes all data.

OST AN DEVELO	U.S. Department Office of Comn Integrated Disb CDBG Activity Summa	Date: 10-Aug-2022 Time: 21:11 Page: 74							
PGM Year: Project:									
IDIS Activity:	2707 - The ARC of Essex County-service developmenta	lly disabled residents of	f group home-PY20 CDBG-CV						
Status: Location:	Completed 2/15/2022 12:00:00 AM 123 Naylon Ave Livingston, NJ 07039-1005	Objective: Outcome: Matrix Code:	Create suitable living environments Availability/accessibility Services for Persons with Disabilities (05B)	National Objective: LMC					
Activity to prev	ent, prepare for, and respond to Coronavirus: Yes								
Initial Funding Description: CDBG-CV non p Financing	Date: 11/23/2021 profit COVID related services for developmentally disabled	residents of group hom	es during the pandemic						

	Fund Type	Grant Year	Grant	Funded Amount	Drawn In Program Year	Drawn Thru Program Year
CDBG	EN	2020	B20UW340101	\$45,000.00	\$45,000.00	\$45,000.00
Total	Total			\$45,000.00	\$45,000.00	\$45,000.00

Proposed Accomplishments

People (General): 145

	Owner		Renter		Total		Person	
Number assisted:	Total	Hispanic	Total	Hispanic	Total	Hispanic	Total	Hispanic
White:	0	0	0	0	0	0	81	9
Black/African American:	0	0	0	0	0	0	53	0
Asian:	0	0	0	0	0	0	2	0
American Indian/Alaskan Native:	0	0	0	0	0	0	0	0
Native Hawaiian/Other Pacific Islander:	0	0	0	0	0	0	0	0
American Indian/Alaskan Native & White:	0	0	0	0	0	0	1	0
Asian White:	0	0	0	0	0	0	0	0
Black/African American & White:	0	0	0	0	0	0	0	0
American Indian/Alaskan Native & Black/African American:	0	0	0	0	0	0	0	0
Other multi-racial:	0	0	0	0	0	0	8	0
Asian/Pacific Islander:	0	0	0	0	0	0	0	0
Hispanic:	0	0	0	0	0	0	0	0
Total:	0	0	0	0	0	0	145	9

ST AND LA RATINE NT OF HOLES	Integrated Disbursemen CDBG Activity Summary Repor	anning and Developmer t and Information Syste	nt m	10-Aug-2022 21:11 75
Female-headed Households:	0	0	0	

Income Category:					
	Owner	Renter	Total	Person	
Extremely Low	0	0	0	0	
Low Mod	0	0	0	145	
Moderate	0	0	0	0	
Non Low Moderate	0	0	0	0	
Total	0	0	0	145	
Percent Low/Mod				100.0%	

Annual Accomplishments

Years	Accomplishment Narrative	# Benefitting
2020	This proposed project will help prevent, prepare and respond to our persons with disabilities, enhance and increase capability of the ARC to provide a consistent & qualified workforce on behalf of adults living with intellectual & developmental disabilities in their care. This will undoubtedly improve the quality of life for their consumers & provide an added layer of safety during the pandemic.	

- - - - - -



PGM Year:	2020							
Project:	0059 - CDBG-CV Public Services Non-Profit COVID Related Services							
IDIS Activity:	2708 - United Community Corp- servicing seniors during pan	demic PY20-CDB	GCV					
Status:	Open	Objective:	Create suitable living environments					
Location:	31 Fulton St Newark, NJ 07102-4506	Outcome:	Availability/accessibility					
		Matrix Code:	Senior Centers (03A)	National Objective:	LMC			

Activity to prevent, prepare for, and respond to Coronavirus: Yes

Initial Funding Date:

Description:

CDBG-CV non profit COVID related activity servicing senior citizens during the pandemic

11/23/2021

Financing

	Fund Type	Grant Year	Grant	Funded Amount	Drawn In Program Year	Drawn Thru Program Year
CDBG	EN	2020	B20UW340101	\$30,000.00	\$8,757.84	\$8,757.84
Total	Total			\$30,000.00	\$8,757.84	\$8,757.84

Proposed Accomplishments

Public Facilities: 40

Number conisted	Owner Renter			Total Person		erson		
Number assisted:	Total	Hispanic	Total	Hispanic	Total	Hispanic	Total	Hispanic
White:	0	0	0	0	0	0		0
Black/African American:	0	0	0	0	0	0	0	0
Asian:	0	0	0	0	0	0	0	0
American Indian/Alaskan Native:	0	0	0	0	0	0	0	0
Native Hawaiian/Other Pacific Islander:	0	0	0	0	0	0	0	0
American Indian/Alaskan Native & White:	0	0	0	0	0	0	0	0
Asian White:	0	0	0	0	0	0	0	0
Black/African American & White:	0	0	0	0	0	0	0	0
American Indian/Alaskan Native & Black/African American:	0	0	0	0	0	0	0	0
Other multi-racial:	0	0	0	0	0	0	0	0
Asian/Pacific Islander:	0	0	0	0	0	0	0	0
Hispanic:	0	0	0	0	0	0	0	0
Total:	0	0	0	0	0	0	0	0



Date:10-Aug-2022Time:21:11Page:77

0

Female-headed Househo	olds:			0	0
Income Category:	Owner	Renter	Total	Person	
Extremely Low	0	0	0	0	
Low Mod	0	0	0	0	
Moderate	0	0	0	0	
Non Low Moderate	0	0	0	0	
Total	0	0	0	0	

Percent Low/Mod

Annual Accomplishments

No data returned for this view. This might be because the applied filter excludes all data.



PGM Year:	2021							
Project:	0001 - Belleville - Water Main Relining & Valve Replacement Project 2021							
IDIS Activity:	2709 - Belleville PY21 Water Main Relining & Valve Replacement							
Status: Location:	Open 152 Washington Ave 152 Washington St. Belleville, NJ 07109-2589	Objective: Outcome: Matrix Code:	Create suitable living environments Sustainability Water/Sewer Improvements (03J)	National Objective:	LMA			

Activity to prevent, prepare for, and respond to Coronavirus: No

Initial Funding Date: 01/31/2022

Description:

Water Main Relining & Valve replacements for roads contained within Census Tract 147 that require water main rehabilitation, including sections along Newark Ave(Magnolia St. to Watsessing Av), Rocco St.

(Newark Ave to Newcomb St), Cuozzo St, Brighton Ave (Sanford Av to Newark Av), Watsessing Av (Newark Av to Sanford Av), Kimball St, Forest Ave & Highland Av. Current water mains are experiencing a reduction in internal diameter due to various corrosion by products.

This improvement will improve the water quality, increase the water system's resiliency & longevity of the aging pipes, decrease the likelyhood of future water main breaks & improve the overall water system maintenance.

There will be an improvement in the hydraulic capacity of the distribution system which improves flow to fire hydrants & overall water quality & reliability.

Financing

	Fund Type	Grant Year	Grant	Funded Amount	Drawn In Program Year	Drawn Thru Program Year
CDBG	EN	2019	B19UC340101	\$335,000.00	\$0.00	\$0.00
Total	Total			\$335,000.00	\$0.00	\$0.00

Proposed Accomplishments

People (General) : 535 Total Population in Service Area: 6,205 Census Tract Percent Low / Mod: 51.33

Annual Accomplishments

No data returned for this view. This might be because the applied filter excludes all data.

ST ARTMENT OF	\exists \downarrow \downarrow \exists \downarrow \exists \downarrow \exists						
PGM Year:	2021						
Project:	0016 - Countywide Montclair Shared Housing Association	patio reconstruction s	senior housing complex				
IDIS Activity:	2710 - Montclair Shared Housing Association PY21						
Status: Location:	Open 27 Hillside Ave Montclair, NJ 07042-2164	Objective: Outcome: Matrix Code:	Create suitable living environments Availability/accessibility Rehab; Multi-Unit Residential (14B)	National Objective:	LMH		
Activity to prev	rent, prepare for, and respond to Coronavirus: No						
Initial Funding	Date: 01/31/2022						

Description:

Reconstruction outdoor patio for senior residential home at 27 Hillside Ave., Montclair; current patio is in major disrepair and is not accommodating for senior residents. **Financing**

	Fund Type	Grant Year	Grant	Funded Amount	Drawn In Program Year	Drawn Thru Program Year
CDBG	EN	2018	B18UC340101	\$8,000.00	\$0.00	\$0.00
Total	Total			\$8,000.00	\$0.00	\$0.00

Proposed Accomplishments

Housing Units: 22

	Owner		Rent	Renter		Total	Person	
lumber assisted:	Total	Hispanic	Total	Hispanic	Total	Hispanic	Total	Hispanic
White:	0	0	0	0	0	0		0
Black/African American:	0	0	0	0	0	0	0	0
Asian:	0	0	0	0	0	0	0	0
American Indian/Alaskan Native:	0	0	0	0	0	0	0	0
Native Hawaiian/Other Pacific Islander:	0	0	0	0	0	0	0	0
American Indian/Alaskan Native & White:	0	0	0	0	0	0	0	0
Asian White:	0	0	0	0	0	0	0	0
Black/African American & White:	0	0	0	0	0	0	0	0
American Indian/Alaskan Native & Black/African American:	0	0	0	0	0	0	0	0
Other multi-racial:	0	0	0	0	0	0	0	0
Asian/Pacific Islander:	0	0	0	0	0	0	0	0
Hispanic:	0	0	0	0	0	0	0	0
Total:	0	0	0	0	0	0	0	0



 Date:
 10-Aug-2022

 Time:
 21:11

 Page:
 80

0

Female-headed Househo	olds:			0	0
Income Category:	Owner	Renter	Total	Person	
Extremely Low	0	0	0	0	
Low Mod	0	0	0	0	
Moderate	0	0	0	0	
Non Low Moderate	0	0	0	0	
Total	0	0	0	0	

Percent Low/Mod

Annual Accomplishments

No data returned for this view. This might be because the applied filter excludes all data.

OSN AB BAN DEVELO	CDBG Activity Summary Re	U.S. Department of Housing and Urban Development Office of Community Planning and Development Integrated Disbursement and Information System CDBG Activity Summary Report (GPR) for Program Year 2021 ESSEX COUNTY						
PGM Year: Project:	2021 0030 - Countywide ARC of Essex - ADA Accessible Vehicle							
IDIS Activity:	2711 - CTWY ARC of Essex County - Vehicle Acquisition PY2 ²	1						
Status: Location:	Completed 5/31/2022 12:00:00 AM 123 Naylon Ave Livingston, NJ 07039-1005	Objective: Outcome: Matrix Code:	Create suitable living environments Availability/accessibility Transportation Services (05E)	National Objective:	LMC			

Activity to prevent, prepare for, and respond to Coronavirus: No

01/31/2022

Initial Funding Date:

Description:

Purchase ADA 12 passenger handicap accessible vehicle to transport its day program clients who have intellectual & developmental disabilities.

Financing

	Fund Type	Grant Year	Grant	Funded Amount	Drawn In Program Year	Drawn Thru Program Year
CDBG	EN	2019	B19UC340101	\$35,000.00	\$35,000.00	\$35,000.00
Total	Total			\$35,000.00	\$35,000.00	\$35,000.00

Proposed Accomplishments

People (General): 115

	C)wner	Renter		Total		Person	
lumber assisted:	Total	Hispanic	Total	Hispanic	Total	Hispanic	Total	Hispanic
White:	0	0	0	0	0	0		0
Black/African American:	0	0	0	0	0	0	0	0
Asian:	0	0	0	0	0	0	0	0
American Indian/Alaskan Native:	0	0	0	0	0	0	0	0
Native Hawaiian/Other Pacific Islander:	0	0	0	0	0	0	0	0
American Indian/Alaskan Native & White:	0	0	0	0	0	0	0	0
Asian White:	0	0	0	0	0	0	0	0
Black/African American & White:	0	0	0	0	0	0	0	0
American Indian/Alaskan Native & Black/African American:	0	0	0	0	0	0	0	0
Other multi-racial:	0	0	0	0	0	0	115	0
Asian/Pacific Islander:	0	0	0	0	0	0	0	0
Hispanic:	0	0	0	0	0	0	0	0
Total:	0	0	0	0	0	0	115	0

SN AND LA BAN DEVELOPMUS		U.S. Department of Housing and Urban Development Office of Community Planning and Development Integrated Disbursement and Information System CDBG Activity Summary Report (GPR) for Program Year 2021 ESSEX COUNTY							
Female-headed Househ	olds:			0	0				
Income Category:	Owner	Renter	Total	Person					
Extremely Low	0	0	0	0					
Low Mod	0	0	0	115					
Moderate	0	0	0	0					
Non Low Moderate	0	0	0	0					
Total	0	0	0	115					
Percent Low/Mod				100.0%					

0

Date: 10-Aug-2022 Time: 21:11 Page: 82

Annual Accomplishments

Years **Accomplishment Narrative**

2021

Benefitting

- - - - -

.

CRARTMENT OF	CDBG Activity Summary Rep	Planning and E ent and Inform	Development nation System		10-Aug-2022 21:11 83
PGM Year: Project:	2021 0031 - Countywide Big Brothers Big Sisters of Essex , Hudson a				
IDIS Activity:	2712 - CTWY- Big Brother Big Sisters Mentoring Program PY21				
Status: Location:	Open 500 Broad St Newark, NJ 07102-3112	Objective: Outcome: Matrix Code:	Create suitable living environments Sustainability Youth Services (05D)	National Objective:	LMC

Activity to prevent, prepare for, and respond to Coronavirus: No

Initial Funding Date:

Description:

02/01/2022

Mentoring Program for youths aged 5 to 18 from low to moderate income families. Program will serve 30 youths in mentoring relationships & their parentguardian who meet CDBG income eligibility & reside in Essex County and are struggling with various risk factors. Financing

	Fund Type	Fund Type Grant Year Grant		Funded Amount	Drawn In Program Year	Drawn Thru Program Year	
CDBG	EN	2018	B18UC340101	\$10,000.00	\$4,700.85	\$4,700.85	
Total	Total			\$10,000.00	\$4,700.85	\$4,700.85	

Proposed Accomplishments

People (General): 30

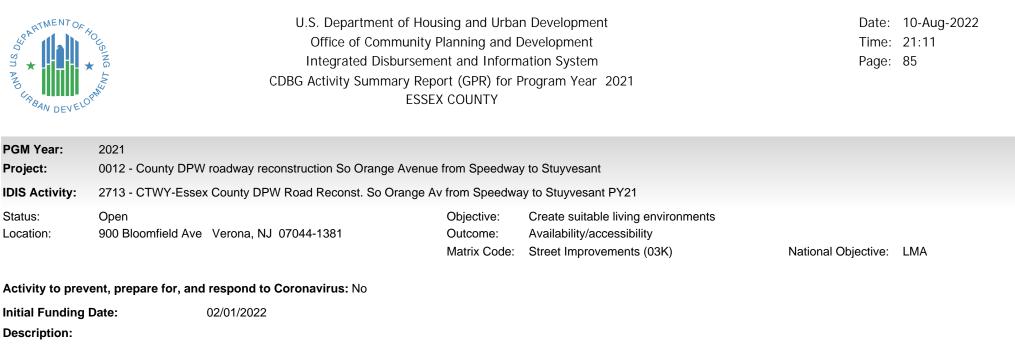
	C	Owner	Renter			Total	Person	
Number assisted:	Total	Hispanic	Total	Hispanic	Total	Hispanic	Total	Hispanic
White:	0	0	0	0	0	0		0
Black/African American:	0	0	0	0	0	0	0	0
Asian:	0	0	0	0	0	0	0	0
American Indian/Alaskan Native:	0	0	0	0	0	0	0	0
Native Hawaiian/Other Pacific Islander:	0	0	0	0	0	0	0	0
American Indian/Alaskan Native & White:	0	0	0	0	0	0	0	0
Asian White:	0	0	0	0	0	0	0	0
Black/African American & White:	0	0	0	0	0	0	0	0
American Indian/Alaskan Native & Black/African American:	0	0	0	0	0	0	0	0
Other multi-racial:	0	0	0	0	0	0	0	0
Asian/Pacific Islander:	0	0	0	0	0	0	0	0
Hispanic:	0	0	0	0	0	0	0	0

OSD AND CRABAN DEVELOPMENT	CDBG Activity Summary Report (GPR) for Program Year 2021									Date: Time: Page:		
Total:				0	0	0	0	0	0	0	0	
Female-headed Househo	lds:			0		0		0				
Income Category:	Owner	Renter	Total	Person								
Extremely Low	0	0	0	0								
Low Mod	0	0	0	0								
Moderate	0	0	0	0								
Non Low Moderate	0	0	0	0								
Total	0	0	0	0								
Percent Low/Mod												

Annual Accomplishments

No data returned for this view. This might be because the applied filter excludes all data.

.



Mill & pave various E.C.

roads, replacing existing pavement markings, sidewalk & curb work necessary for installation of handicap ramps & detectable warning surfaces, loop detector work, sawing & sealing of joints in Hot Mix Asphalt overlay, drainage improvements including but not limited to reset, repair & reconstruct inlets & manholes, cleaning of drainage structures & other incidental improvements.

Financing

	Fund Type	Grant Year	Grant	Funded Amount	Drawn In Program Year	Drawn Thru Program Year
CDBG	EN	2020	B20UC340101	\$1,200,000.00	\$0.00	\$0.00
Total	Total			\$1,200,000.00	\$0.00	\$0.00

Proposed Accomplishments

People (General) : 6,870 Total Population in Service Area: 9,415 Census Tract Percent Low / Mod: 72.90

Annual Accomplishments

No data returned for this view. This might be because the applied filter excludes all data.

ST AN DEVELO	Office of Community Integrated Disbursem CDBG Activity Summary Rep	U.S. Department of Housing and Urban Development Office of Community Planning and Development Integrated Disbursement and Information System CDBG Activity Summary Report (GPR) for Program Year 2021 ESSEX COUNTY						
PGM Year: Project:	2021 0022 Countrauido Esmily Connections Montal Health Services	、						
IDIS Activity:	 0032 - Countywide Family Connections Mental Health Services 2714 - CTWY-Family Connections -Mental Health Services PY 							
Status: Location:	Completed 5/10/2022 12:00:00 AM 395 S Center St Orange, NJ 07050-3205	Objective: Outcome: Matrix Code:	Create suitable living environments Availability/accessibility Mental Health Services (05O)	National Objective:	LMC			

Activity to prevent, prepare for, and respond to Coronavirus: No

Initial Funding Date:

Description:

02/01/2022

Provide access to licensed psychiatrics care which is fundamental to outpatient services. Provide services & counseling to low to moderate income residents countywide via its psychiatric outpatient program.

Financing

	Fund Type	Grant Year	Grant	Funded Amount	Drawn In Program Year	Drawn Thru Program Year
CDBG	EN	2019	B19UC340101	\$29,000.00	\$29,000.00	\$29,000.00
Total	Total			\$29,000.00	\$29,000.00	\$29,000.00

Proposed Accomplishments

People (General): 98

	C	Owner	Renter		Total		Person	
Number assisted:	Total	Hispanic	Total	Hispanic	Total	Hispanic	Total	Hispanic
White:	0	0	0	0	0	0	13	5
Black/African American:	0	0	0	0	0	0	60	3
Asian:	0	0	0	0	0	0	0	0
American Indian/Alaskan Native:	0	0	0	0	0	0	0	0
Native Hawaiian/Other Pacific Islander:	0	0	0	0	0	0	0	0
American Indian/Alaskan Native & White:	0	0	0	0	0	0	0	0
Asian White:	0	0	0	0	0	0	1	0
Black/African American & White:	0	0	0	0	0	0	0	0
American Indian/Alaskan Native & Black/African American:	0	0	0	0	0	0	0	0
Other multi-racial:	0	0	0	0	0	0	24	10
Asian/Pacific Islander:	0	0	0	0	0	0	0	0
Hispanic:	0	0	0	0	0	0	0	0

ST AND URBANN DEVELOPM		U.S. Department of Housing and Urban Development Office of Community Planning and Development Integrated Disbursement and Information System CDBG Activity Summary Report (GPR) for Program Year 2021 ESSEX COUNTY									Date: 10-Aug-2022 Time: 21:11 Page: 87
Total:				0	0	0	0	0	0	98	18
Female-headed Househ	nolds:			0		0		0			
Income Category:	Owner	Renter	Total	Person							
Extremely Low	0	0	0	77							
Low Mod	0	0	0	0							
Moderate	0	0	0	0							
Non Low Moderate	0	0	0	21							
Total	0	0	0	98							
Percent Low/Mod				78.6%							
Annual Accomplishment	ts										
Years Accom	plishment Na	rrative									# Benefitting

ST AS L'S BAN DEVELO	U.S. Department of Housi Office of Community Pl Integrated Disbursemen CDBG Activity Summary Repor ESSEX	lanning and [nt and Inform	Development ation System		10-Aug-2022 21:11 88				
PGM Year:	2021								
Project:	0033 - Countywide Family Service League								
IDIS Activity:	2715 - CTWY Family Service League - Rape Victim Service & Far	mily Counselir	ig PY21						
Status: Location:	Address Suppressed	Objective: Outcome: Matrix Code:	Create suitable living environments Availability/accessibility Services for victims of domestic	National Objective:	LMC				
Activity to prev	ent, prepare for, and respond to Coronavirus: No		violence, dating violence, sexual assault or stalking (05G)						
Initial Funding	Date: 02/01/2022								
Description:									
Family Service L SAVE provides	eague consists of 2 programs; Counseling Program & SAVE of Ess a 24 hr.	-		e program for Essex C	county.				

emergency hotline, victim accompaniments, counseling for sexualdomestic violence survivors & their significant others. Crisis intervention services will also be provided to victims via a 24 hour emergency hotline & victim accompaniments at hospitals & police departments.

Financing

	Fund Type	Grant Year	Grant	Funded Amount	Drawn In Program Year	Drawn Thru Program Year
CDBG	EN	2019	B19UC340101	\$48,000.00	\$48,000.00	\$48,000.00
Total	Total			\$48,000.00	\$48,000.00	\$48,000.00

Proposed Accomplishments

People (General): 395

Number assisted:	Owner		Renter		Total		Person	
Number assisted.	Total	Hispanic	Total	Hispanic	Total	Hispanic	Total	Hispanic
White:	0	0	0	0	0	0	244	153
Black/African American:	0	0	0	0	0	0	146	0
Asian:	0	0	0	0	0	0	10	0
American Indian/Alaskan Native:	0	0	0	0	0	0	0	0
Native Hawaiian/Other Pacific Islander:	0	0	0	0	0	0	3	0
American Indian/Alaskan Native & White:	0	0	0	0	0	0	0	0
Asian White:	0	0	0	0	0	0	0	0
Black/African American & White:	0	0	0	0	0	0	1	0
American Indian/Alaskan Native & Black/African American:	0	0	0	0	0	0	0	0
Other multi-racial:	0	0	0	0	0	0	2	1
Asian/Pacific Islander:	0	0	0	0	0	0	0	0

STAND STAND			U.S. Depa	rtment of Housir	ng and Urb	an Developr	ment				Date: 10-Aug-202
Strath Stores			Office o	of Community Pla	inning and	Developme	nt				Time: 21:11
Su 🔸			Integrate	ed Disbursement	and Infor	mation Syst	em				Page: 89
AND		С									
CHARAN DEVELORM				ESSEX (COUNTY						
Hispanic:				0	0	0	0	0	0	0	0
Total:				0	0	0	0	0	0	406	154
Female-headed Househol	ds:			0		0		0			
Income Category:											
	Owner	Renter	Total	Person							
Extremely Low	0	0	0	277							
Low Mod	0	0	0	102							
Moderate	0	0	0	27							
Non Low Moderate	0	0	0	0							
Total	0	0	0	406							
Percent Low/Mod				100.0%							
Annual Accomplishments											
Years Accompli	ishment Na	rrative									# Benefitting

.



PGM Year:	2021			
Project:	0034 - Countywide Jewish Family Service of MetroWest NJ	: House Calls Servic	e for Frail Homebound Adults	
IDIS Activity:	2716 - CTWY-Jewish Family Service-House Calls Service f	or Frail Homebound	Adults PY21	
Status:	Completed 5/31/2022 12:00:00 AM	Objective:	Create suitable living environments	
Location:	219 S Orange Ave South Orange, NJ 07079-2200	Outcome:	Sustainability	
		Matrix Code:	Senior Services (05A)	National Objective: LMC

Activity to prevent, prepare for, and respond to Coronavirus: No

02/01/2022

Initial Funding Date:

Description:

House Calls is an integrated approach to the provisions of case management, mental health, health education & healthcare services for frail, homebound older adults. **Financing**

	Fund Type	Grant Year	Grant	Funded Amount	Drawn In Program Year	Drawn Thru Program Year
CDBG	EN	2018	B18UC340101	\$10,000.00	\$10,000.00	\$10,000.00
Total	Total			\$10,000.00	\$10,000.00	\$10,000.00

Proposed Accomplishments

People (General): 166

	C)wner	Renter		Total		Person	
Number assisted:	Total	Hispanic	Total	Hispanic	Total	Hispanic	Total	Hispanic
White:	0	0	0	0	0	0	104	0
Black/African American:	0	0	0	0	0	0	18	13
Asian:	0	0	0	0	0	0	4	0
American Indian/Alaskan Native:	0	0	0	0	0	0	0	0
Native Hawaiian/Other Pacific Islander:	0	0	0	0	0	0	1	0
American Indian/Alaskan Native & White:	0	0	0	0	0	0	0	0
Asian White:	0	0	0	0	0	0	0	0
Black/African American & White:	0	0	0	0	0	0	0	0
American Indian/Alaskan Native & Black/African American:	0	0	0	0	0	0	0	0
Other multi-racial:	0	0	0	0	0	0	0	0
Asian/Pacific Islander:	0	0	0	0	0	0	0	0
Hispanic:	0	0	0	0	0	0	0	0
Total:	0	0	0	0	0	0	127	13

RANTMENT OF HOLD IN THE NT OF HOLD IN THE NT OF HOLD IN THE NT OF HOLD IN THE NEW FLOPMUS	Office of Community Planning and Development Integrated Disbursement and Information System CDBG Activity Summary Report (GPR) for Program Year 2021 ESSEX COUNTY									
Female-headed Households	s:			0	0	0				
Income Category:	Owner	Renter	Total	Person						
Extremely Low	0	0	0	74						
Low Mod	0	0	0	19						
Moderate	0	0	0	34						
Non Low Moderate	0	0	0	0						
Total	0	0	0	127						
Percent Low/Mod				100.0%						

Years Accomplishment Narrative

2021

Date: 10-Aug-2022

Benefitting

Time: 21:11 Page: 91

OST AN URANT OF AN DEVELO	CDBG Activity Summary Rep	Planning and E ent and Inform	Development nation System		10-Aug-2022 21:11 92
PGM Year:	2021				
Project:	0035 - Countywide Jewish Vocational Services of MetroWest				
IDIS Activity:	2717 - CTWY-Jewish Vocational Services of MetroWest - Vocat	ional Rehab Sei	rvices PY21		
Status: Location:	Completed 5/31/2022 12:00:00 AM 83 Walnut St Montclair, NJ 07042-4026	Objective: Outcome: Matrix Code:	Create suitable living environments Availability/accessibility Senior Services (05A)	National Objective:	LMC

Activity to prevent, prepare for, and respond to Coronavirus: No

02/01/2022

Initial Funding Date:

Description:

JVS provides vocational rehabilitation services to help adults who have physical, intellectual andor developmental disabilities prepare for, searchfindgetkeep and excel in a job. At least 75% of our program participants are low-income & 90% are residents of Essex County.

Financing

	Fund Type	Grant Year	Grant	Funded Amount	Drawn In Program Year	Drawn Thru Program Year
CDBG	EN	2019	B19UC340101	\$35,000.00	\$35,000.00	\$35,000.00
Total	Total			\$35,000.00	\$35,000.00	\$35,000.00

Proposed Accomplishments

People (General): 347

	C)wner	Renter		Total		Person	
Number assisted:	Total	Hispanic	Total	Hispanic	Total	Hispanic	Total	Hispanic
White:	0	0	0	0	0	0	246	86
Black/African American:	0	0	0	0	0	0	99	8
Asian:	0	0	0	0	0	0	5	1
American Indian/Alaskan Native:	0	0	0	0	0	0	0	0
Native Hawaiian/Other Pacific Islander:	0	0	0	0	0	0	0	0
American Indian/Alaskan Native & White:	0	0	0	0	0	0	0	0
Asian White:	0	0	0	0	0	0	0	0
Black/African American & White:	0	0	0	0	0	0	0	0
American Indian/Alaskan Native & Black/African American:	0	0	0	0	0	0	0	0
Other multi-racial:	0	0	0	0	0	0	141	16
Asian/Pacific Islander:	0	0	0	0	0	0	0	0
Hispanic:	0	0	0	0	0	0	0	0

KOSN AND LABOR AND EVELOPHIC		U.S. Department of Housing and Urban Development Office of Community Planning and Development Integrated Disbursement and Information System CDBG Activity Summary Report (GPR) for Program Year 2021 ESSEX COUNTY									Date: 10-Aug-2022 Time: 21:11 Page: 93
Total:				0	0	0	0	0	0	491	111
Female-headed Househol	ds:			0		0		0			
Income Category:	Owner	Renter	Total	Person							
Extremely Low	0	0	0	352							
Low Mod	0	0	0	104							
Moderate	0	0	0	23							
Non Low Moderate	0	0	0	12							
Total	0	0	0	491							
Percent Low/Mod				97.6%							
Annual Accomplishments											
Years Accompl	ishment Na	rrative									# Benefitting

.

ST ARTMENT OF	★ 6 Integrated Disbursem CDBG Activity Summary Rep	Planning and I ent and Inform	Development nation System		10-Aug-2022 21:11 94
PGM Year: Project:	2021 0036 - Countywide Mental Health Association ADA Vehicle Pur	chase			
IDIS Activity:	2718 - CTWY Mental Health Association of Essex & Morris, Inc		acement PY21		
Status: Location:	Completed 5/31/2022 12:00:00 AM 33 S Fullerton Ave Montclair, NJ 07042-3358	Objective: Outcome: Matrix Code:	Create suitable living environments Availability/accessibility Transportation Services (05E)	National Objective:	LMC
Activity to prev	vent, prepare for, and respond to Coronavirus: No				

Initial Funding Date:

Description:

Vehicle replacement will assure the sustainability of critical transportation needs for those with severe and persistent mental illness.

02/01/2022

Financing

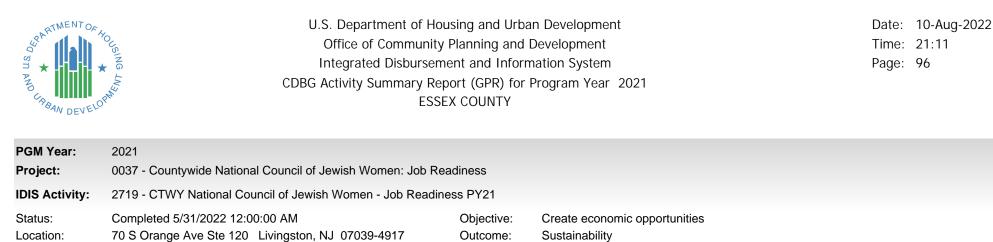
	Fund Type	Grant Year	Grant	Funded Amount	Drawn In Program Year	Drawn Thru Program Year
CDBG	EN	2018	B18UC340101	\$2,000.00	\$2,000.00	\$2,000.00
CDBG	EIN	2019	B19UC340101	\$27,000.00	\$27,000.00	\$27,000.00
Total	Total			\$29,000.00	\$29,000.00	\$29,000.00

Proposed Accomplishments

People (General): 668

	C	Owner	Rent	er		Total	P	erson
Number assisted:	Total	Hispanic	Total	Hispanic	Total	Hispanic	Total	Hispanic
White:	0	0	0	0	0	0	257	67
Black/African American:	0	0	0	0	0	0	314	0
Asian:	0	0	0	0	0	0	0	0
American Indian/Alaskan Native:	0	0	0	0	0	0	0	0
Native Hawaiian/Other Pacific Islander:	0	0	0	0	0	0	0	0
American Indian/Alaskan Native & White:	0	0	0	0	0	0	2	0
Asian White:	0	0	0	0	0	0	10	0
Black/African American & White:	0	0	0	0	0	0	20	0
American Indian/Alaskan Native & Black/African American:	0	0	0	0	0	0	3	0
Other multi-racial:	0	0	0	0	0	0	38	0
Asian/Pacific Islander:	0	0	0	0	0	0	0	0
Hispanic:	0	0	0	0	0	0	0	0

STARTMENT OF HOUSING LAND	U.S. Department of Housing and Urban Development Office of Community Planning and Development Integrated Disbursement and Information System CDBG Activity Summary Report (GPR) for Program Year 2021 ESSEX COUNTY								Date: 10-Aug-2022 Time: 21:11 Page: 95		
Total:				0	0	0	0	0	0	644	67
Female-headed Househ	olds:			0		0		0			
Income Category:	Owner	Renter	Total	Person							
Extremely Low	0	0	0	644							
Low Mod	0	0	0	0							
Moderate	0	0	0	0							
Non Low Moderate	0	0	0	0							
Total	0	0	0	644							
Percent Low/Mod				100.0%							
Annual Accomplishment											
Years Accom	olishment Na	rrative									# Benefitting



Matrix Code:

Employment Training (05H)

Activity to prevent, prepare for, and respond to Coronavirus: No

Initial Funding Date: 02/01/2022

Description:

NCJW provides job readiness, career planning & job training to lower income displaced homemakers & their families throughout Essex County. Most clients are single heads of households and are raising their families without any spousal support.

They must improve their skills in order to find adequate employment.

Financing

	Fund Type	Grant Year	Grant	Funded Amount	Drawn In Program Year	Drawn Thru Program Year
CDBG	EN	2019	B19UC340101	\$10,000.00	\$10,000.00	\$10,000.00
Total	Total			\$10,000.00	\$10,000.00	\$10,000.00

Proposed Accomplishments

People (General): 69

Actual Accomplishments

Number assisted:	Owner		Rent	er		Total	Person	
Number assisted.	Total	Hispanic	Total	Hispanic	Total	Hispanic	Total	Hispanic
White:	0	0	0	0	0	0	38	11
Black/African American:	0	0	0	0	0	0	81	17
Asian:	0	0	0	0	0	0	6	0
American Indian/Alaskan Native:	0	0	0	0	0	0	0	0
Native Hawaiian/Other Pacific Islander:	0	0	0	0	0	0	0	0
American Indian/Alaskan Native & White:	0	0	0	0	0	0	1	0
Asian White:	0	0	0	0	0	0	4	0
Black/African American & White:	0	0	0	0	0	0	0	0
American Indian/Alaskan Native & Black/African American:	0	0	0	0	0	0	0	0
Other multi-racial:	0	0	0	0	0	0	2	1
Asian/Pacific Islander:	0	0	0	0	0	0	0	0
Hispanic:	0	0	0	0	0	0	0	0

National Objective: LMC

STANDEVELOPHUS		С	Date: 10-Aug-2022 Time: 21:11 Page: 97								
Total:				0	0	0	0	0	0	132	29
Female-headed Househo	lds:			0		0		0			
Income Category:	Owner	Renter	Total	Person							
Extremely Low	0	0	0	87							
Low Mod	0	0	0	25							
Moderate	0	0	0	11							
Non Low Moderate	0	0	0	9							
Total	0	0	0	132							
Percent Low/Mod				93.2%							
Annual Accomplishments	;										
Years Accompl	lishment Na	rrative									# Benefitting

.

ST AN DEVEL	CDBG Activity Summary Rep	Planning and I ent and Inform	Development nation System	Date: Time: Page:	21:11
PGM Year: Project:	2021 0038 - Countywide NJ Citizen Action Education Fund: Housing	& Foreclosure P	Prevention & Counseling		
IDIS Activity:	2720 - CTWY NJCAEF Housing & Foreclosure Prevention Educ	cation PY21			
Status: Location:	Completed 5/31/2022 12:00:00 AM 625 Broad St Ste 270 Newark, NJ 07102-4418	Objective: Outcome: Matrix Code:	Provide decent affordable housing Affordability Housing Counseling only, under 24 CFR 5.100 (05U)	National Objective:	LMC

Activity to prevent, prepare for, and respond to Coronavirus: No

02/01/2022

Initial Funding Date:

Description:

NJCAEF Housing & Foreclosure prevention education, outreach & counseling project for Essex County Residents provides free direct housing & foreclosure education, outreach & counseling services to promote & help LMI renters, homebuyers & homeowners get access fair & affordable housing. **Financing**

	Fund Type	Grant Year	Grant	Funded Amount	Drawn In Program Year	Drawn Thru Program Year
CDBG	EN	2019	B19UC340101	\$40,000.00	\$40,000.00	\$40,000.00
Total	Total			\$40,000.00	\$40,000.00	\$40,000.00

Proposed Accomplishments

People (General): 150

• •	C	Owner	Rent	er		Total	Pe	erson
Number assisted:	Total	Hispanic	Total	Hispanic	Total	Hispanic	Total	Hispanic
White:	0	0	0	0	0	0	21	13
Black/African American:	0	0	0	0	0	0	130	7
Asian:	0	0	0	0	0	0	0	0
American Indian/Alaskan Native:	0	0	0	0	0	0	0	0
Native Hawaiian/Other Pacific Islander:	0	0	0	0	0	0	0	0
American Indian/Alaskan Native & White:	0	0	0	0	0	0	0	0
Asian White:	0	0	0	0	0	0	0	0
Black/African American & White:	0	0	0	0	0	0	0	0
American Indian/Alaskan Native & Black/African American:	0	0	0	0	0	0	0	0
Other multi-racial:	0	0	0	0	0	0	24	18
Asian/Pacific Islander:	0	0	0	0	0	0	0	0
Hispanic:	0	0	0	0	0	0	0	0

SO SU AND US AND		С	DBG Activity	Summary Report		Program Ye	ear 2021				
CARAN DEVELOPMEN				ESSEX (JUUNTY						
Total:				0	0	0	0	0	0	175	38
Female-headed Househ	olds:			0		0		0			
Income Category:	Owner	Renter	Total	Person							
Extremely Low	0	0	0	36							
Low Mod	0	0	0	61							
Moderate	0	0	0	60							
Non Low Moderate	0	0	0	18							
Total	0	0	0	175							
Percent Low/Mod				89.7%							

ST AN DEVEL	CDBG Activity Summar	f Housing and Urba unity Planning and I rsement and Inform y Report (GPR) for F ESSEX COUNTY	Development nation System		10-Aug-2022 21:11 100
PGM Year:	2021				
Project:	0039 - Countywide North Ward Center - Casa Israel Adult	Medical Daycare			
IDIS Activity:	2721 - CTWY North Ward Center dba Casa Israel Medica	l Day Program PY21			
Status: Location:	Completed 5/31/2022 12:00:00 AM 346 Mount Prospect Ave Newark, NJ 07104-5788	Objective: Outcome: Matrix Code:	Create suitable living environments Availability/accessibility Senior Services (05A)	National Objective:	LMC
Activity to prev	rent, prepare for, and respond to Coronavirus: Yes				
Initial Funding	Date: 02/01/2022				

Description:

Medical Day Program based on individual's medicalhealth condition is designed to meet the needs of the population served. The ongoing monitoring of our nursing staff insures that medicalclinical needs of our elderlydisabled clients are met.

Financing

	Fund Type	Grant Year	Grant	Funded Amount	Drawn In Program Year	Drawn Thru Program Year
CDBG	EN	2019	B19UC340101	\$48,000.00	\$48,000.00	\$48,000.00
Total	Total			\$48,000.00	\$48,000.00	\$48,000.00

Proposed Accomplishments

People (General): 232

	Owner		Rent	er		Total	Person	
Number assisted:	Total	Hispanic	Total	Hispanic	Total	Hispanic	Total	Hispanic
White:	0	0	0	0	0	0	126	118
Black/African American:	0	0	0	0	0	0	26	13
Asian:	0	0	0	0	0	0	0	0
American Indian/Alaskan Native:	0	0	0	0	0	0	0	0
Native Hawaiian/Other Pacific Islander:	0	0	0	0	0	0	0	0
American Indian/Alaskan Native & White:	0	0	0	0	0	0	0	0
Asian White:	0	0	0	0	0	0	1	0
Black/African American & White:	0	0	0	0	0	0	0	0
American Indian/Alaskan Native & Black/African American:	0	0	0	0	0	0	0	0
Other multi-racial:	0	0	0	0	0	0	0	0
Asian/Pacific Islander:	0	0	0	0	0	0	0	0
Hispanic:	0	0	0	0	0	0	0	0

ST AND LABOR AND DEVELOPMENT		U.S. Department of Housing and Urban Development Office of Community Planning and Development Integrated Disbursement and Information System CDBG Activity Summary Report (GPR) for Program Year 2021 ESSEX COUNTY										10-Aug-2022 21:11 101
Total:				0	0	0	0	0	0	153	131	
Female-headed Househo	lds:			0		0		0				
Income Category:	Owner	Renter	Total	Person								
Extremely Low	0	0	0	153								
Low Mod	0	0	0	0								
Moderate	0	0	0	0								
Non Low Moderate	0	0	0	0								
Total	0	0	0	153								
Percent Low/Mod				100.0%								
Annual Accomplishments												

Accomplishment Narrative Medical Day Program based on individual's medical/health condition is designed to meet the needs of the population served. The ongoing monitoring of our nursing staff insures that medical/clinical needs of our elderly/disabled clients are met. 2021

Years

.

Benefitting



PGM Year:	2021			
Project:	0017 - Countywide Northwest Essex Community Healthcare	Roof Rehabilitation	n	
IDIS Activity:	2722 - CTWY-Northwest Essex Community Healthcare-Roof	Rehabilitation PY2	21	
Status:	Open	Objective:	Create economic opportunities	
Location:	570 Belleville Ave Belleville, NJ 07109-1308	Outcome:	Availability/accessibility	
		Matrix Code:	Health Facilities (03P)	National Objective: LMC

Activity to prevent, prepare for, and respond to Coronavirus: No

02/01/2022

Initial Funding Date:

Description:

Rehabilitate roof to seal and eliminate water leaks for the Northwest Essex Community Healthcare facility Belleville site.

Financing

	Fund Type	Grant Year	Grant	Funded Amount	Drawn In Program Year	Drawn Thru Program Year
CDBG	EN	2019	B19UC340101	\$35,000.00	\$0.00	\$0.00
Total	Total			\$35,000.00	\$0.00	\$0.00

Proposed Accomplishments

Public Facilities: 950

Number cosisted	C)wner	Rent	er		Total	Person	
Number assisted:	Total	Hispanic	Total	Hispanic	Total	Hispanic	Total	Hispanic
White:	0	0	0	0	0	0		0
Black/African American:	0	0	0	0	0	0	0	0
Asian:	0	0	0	0	0	0	0	0
American Indian/Alaskan Native:	0	0	0	0	0	0	0	0
Native Hawaiian/Other Pacific Islander:	0	0	0	0	0	0	0	0
American Indian/Alaskan Native & White:	0	0	0	0	0	0	0	0
Asian White:	0	0	0	0	0	0	0	0
Black/African American & White:	0	0	0	0	0	0	0	0
American Indian/Alaskan Native & Black/African American:	0	0	0	0	0	0	0	0
Other multi-racial:	0	0	0	0	0	0	0	0
Asian/Pacific Islander:	0	0	0	0	0	0	0	0
Hispanic:	0	0	0	0	0	0	0	0
Total:	0	0	0	0	0	0	0	0



Date: 10-Aug-2022 Time: 21:11 Page: 103

0

Female-headed Household	ds:			0	0
Income Category:	Owner	Renter	Total	Person	
Extremely Low	0	0	0	0	
Low Mod	0	0	0	0	
Moderate	0	0	0	0	
Non Low Moderate	0	0	0	0	
Total	0	0	0	0	

Percent Low/Mod

Annual Accomplishments

No data returned for this view. This might be because the applied filter excludes all data.

O'SN ABO URBAN DEVEN	CDBG Activity Summary	f Housing and Urba unity Planning and I rsement and Inform y Report (GPR) for I ESSEX COUNTY	Development nation System		10-Aug-2022 21:11 104
PGM Year:	2021				
Project:	0040 - Countywide Opportunity project Pre Vocational Pro	ogram			
IDIS Activity:	2723 - CTWY Opportunity Project, Inc. Pre-Vocational Pro	ogram PY21			
Status: Location:	Completed 5/31/2022 12:00:00 AM 60 E Willow St Millburn, NJ 07041-1438	Objective: Outcome: Matrix Code:	Create economic opportunities Availability/accessibility Mental Health Services (05O)	National Objective:	LMC
Activity to pre	vent, prepare for, and respond to Coronavirus: No				
Initial Funding	Date: 02/01/2022				
Description:					
	ith brain injuries. such disabilities are in great need of repetition, high level of	findividual support an	d structure.		

Financing

	Fund Type	Grant Year	Grant	Funded Amount	Drawn In Program Year	Drawn Thru Program Year
CDBG	EN	2019	B19UC340101	\$14,000.00	\$14,000.00	\$14,000.00
Total	Total			\$14,000.00	\$14,000.00	\$14,000.00

Proposed Accomplishments

People (General): 62

N. web an a second state	Owner		Rent	ter		Total	Person	
Number assisted:	Total	Hispanic	Total	Hispanic	Total	Hispanic	Total	Hispanic
White:	0	0	0	0	0	0	28	9
Black/African American:	0	0	0	0	0	0	14	0
Asian:	0	0	0	0	0	0	3	0
American Indian/Alaskan Native:	0	0	0	0	0	0	0	0
Native Hawaiian/Other Pacific Islander:	0	0	0	0	0	0	0	0
American Indian/Alaskan Native & White:	0	0	0	0	0	0	0	0
Asian White:	0	0	0	0	0	0	0	0
Black/African American & White:	0	0	0	0	0	0	0	0
American Indian/Alaskan Native & Black/African American:	0	0	0	0	0	0	0	0
Other multi-racial:	0	0	0	0	0	0	0	0
Asian/Pacific Islander:	0	0	0	0	0	0	0	0
Hispanic:	0	0	0	0	0	0	0	0

ST AND L'A BAN DEVELOPMU	U.S. Department of Housing and Urban Development Office of Community Planning and Development Integrated Disbursement and Information System CDBG Activity Summary Report (GPR) for Program Year 2021 ESSEX COUNTY									Date: 10-Aug-2022 Time: 21:11 Page: 105	
Total:				0	0	0	0	0	0	45	9
Female-headed Househol	lds:			0		0		0			
Income Category:	Owner	Renter	Total	Person							
Extremely Low	0	0	0	44							
Low Mod	0	0	0	1							
Moderate	0	0	0	0							
Non Low Moderate	0	0	0	0							
Total	0	0	0	45							
Percent Low/Mod				100.0%							
Annual Accomplishments											
Years Accompl	ishment Na	rrative									# Benefitting



U.S. Department of Housing and Urban Development Office of Community Planning and Development Integrated Disbursement and Information System CDBG Activity Summary Report (GPR) for Program Year 2021 ESSEX COUNTY

PGM Year:	2021								
Project:	0041 - Countywide Planned Parenthood HIV Prevention, Testing & Counseling								
IDIS Activity:	2724 - CTWY Planned Parenthood HIV Testing PY21								
Status:	Completed 3/29/2022 12:00:00 AM	Objective:	Create suitable living environments						
Location:	29 N Fullerton Ave Montclair, NJ 07042-3464	Outcome:	Availability/accessibility						
		Matrix Code:	Health Services (05M)	National Objective:	LMC				

Activity to prevent, prepare for, and respond to Coronavirus: No

Initial Funding Date:

Description:

STI or HIV testing for patients who do not have access to these types of testing

02/01/2022

Financing

	Fund Type	Grant Year	Grant	Funded Amount	Drawn In Program Year	Drawn Thru Program Year
CDBG	EN	2019	B19UC340101	\$9,800.00	\$9,800.00	\$9,800.00
Total	Total			\$9,800.00	\$9,800.00	\$9,800.00

Proposed Accomplishments

People (General): 4,600

Owner		Renter		Total		Person	
Total	Hispanic	Total	Hispanic	Total	Hispanic	Total	Hispanic
0	0	0	0	0	0	677	293
0	0	0	0	0	0	703	22
0	0	0	0	0	0	51	1
0	0	0	0	0	0	1	0
0	0	0	0	0	0	4	0
0	0	0	0	0	0	0	0
0	0	0	0	0	0	0	0
0	0	0	0	0	0	0	0
0	0	0	0	0	0	0	0
0	0	0	0	0	0	177	104
0	0	0	0	0	0	0	0
0	0	0	0	0	0	0	0
0	0	0	0	0	0	1,613	420
		Total Hispanic 0 0 0 0 0 0 0 0 0 0 0 0 0 0 0 0 0 0 0 0 0 0 0 0 0 0 0 0 0 0	Total Hispanic Total 0 0 0 0 0 0 0 0 0 0 0 0 0 0 0 0 0 0 0 0 0 0 0 0 0 0 0 0 0 0 0 0 0 0 0 0 0 0 0 0 0 0	TotalHispanicTotalHispanic00	TotalHispanicTotalHispanicTotal000	TotalHispanicTotalHispanicTotalHispanic000	TotalHispanicTotalHispanicTotalHispanicTotal0000006770000007030000007030000005100000010000001000

VSA RTMENT OF 40USING LAW STA AN DEVELOPM		U.S. Department of Housing and Urban Development Office of Community Planning and Development Integrated Disbursement and Information System CDBG Activity Summary Report (GPR) for Program Year 2021 ESSEX COUNTY						
Female-headed Househ	olds:			0	0	0		
Income Category:	Owner	Renter	Total	Person				
Extremely Low	0	0	0	795				
Low Mod	0	0	0	353				
Moderate	0	0	0	193				
Non Low Moderate	0	0	0	272				
Total	0	0	0	1,613				
Percent Low/Mod				83.1%				
Annual Accomplishment	S							

Years Accomplishment Narrative

2021

Benefitting

.

CARANTMENT OF A	U.S. Department of Hou Office of Community Integrated Disburseme CDBG Activity Summary Rep ESSE		10-Aug-2022 21:11 108		
PGM Year: Project:	2021 0044 - Countywide Tenant Resource Center				
IDIS Activity:	2725 - CTWY- Tenant Resource Center - Tenant Landlord Cour	nseling PY21			
Status: Location:	Completed 5/31/2022 12:00:00 AM 50 S Clinton St East Orange, NJ 07018-3120	Objective: Outcome: Matrix Code:	Create suitable living environments Availability/accessibility Tenant/Landlord Counseling (05K)	National Objective:	LMC

02/01/2022

Initial Funding Date:

Description:

Provides information, counseling & referrals to consumers as to their rights, and establishing workable relationships between tenants and landlords.

Financing

	Fund Type	Grant Year	Grant	Funded Amount	Drawn In Program Year	Drawn Thru Program Year
CDBG	EN	2019	B19UC340101	\$100,000.00	\$100,000.00	\$100,000.00
Total	Total			\$100,000.00	\$100,000.00	\$100,000.00

Proposed Accomplishments

People (General): 360

	Owner		Renter		Total		Person	
Number assisted:	Total	Hispanic	Total	Hispanic	Total	Hispanic	Total	Hispanic
White:	0	0	0	0	0	0	14	12
Black/African American:	0	0	0	0	0	0	340	32
Asian:	0	0	0	0	0	0	0	0
American Indian/Alaskan Native:	0	0	0	0	0	0	0	0
Native Hawaiian/Other Pacific Islander:	0	0	0	0	0	0	0	0
American Indian/Alaskan Native & White:	0	0	0	0	0	0	0	0
Asian White:	0	0	0	0	0	0	0	0
Black/African American & White:	0	0	0	0	0	0	0	0
American Indian/Alaskan Native & Black/African American:	0	0	0	0	0	0	0	0
Other multi-racial:	0	0	0	0	0	0	5	5
Asian/Pacific Islander:	0	0	0	0	0	0	0	0
Hispanic:	0	0	0	0	0	0	0	0
Total:	0	0	0	0	0	0	359	49

AND LAR AND DEVELOPMENT OF HOUSING LAW	U.S. Department of Housing and Urban Development Office of Community Planning and Development Integrated Disbursement and Information System CDBG Activity Summary Report (GPR) for Program Year 2021 ESSEX COUNTY								
Female-headed Househ	olds:			0	0	0			
Income Category:	Owner	Renter	Total	Person					
Extremely Low	0	0	0	180					
Low Mod	0	0	0	85					
Moderate	0	0	0	69					
Non Low Moderate	0	0	0	25					
Total	0	0	0	359					
Percent Low/Mod				93.0%					
Annual Accomplishment	S								

Years Accomplishment Narrative

2021

Benefitting

10-Aug-2022

21:11 109

.

ST ARTMENTOR	CDBG Activity Summary Rep	Planning and [ent and Inform	Development ation System	Date: Time: Page:	21:11
PGM Year: Project:	2021 0042 - Countywide The Bridge, Inc: Behavioral Health Counseli	ng			
IDIS Activity:	2726 - CTWY-The Bridge, Inc - Behavioral Health Counseling P	Y21			
Status: Location:	Completed 3/29/2022 12:00:00 AM 860 Bloomfield Ave West Caldwell, NJ 07006-7106	Objective: Outcome: Matrix Code:	Create suitable living environments Affordability Mental Health Services (05O)	National Objective:	LMC

02/02/2022

Initial Funding Date:

Description:

The Bridge delivers mental health services for Essex County residents with low to moderate income that have no insurance or other funding source.

Financing

	Fund Type	Grant Year	Grant	Funded Amount	Drawn In Program Year	Drawn Thru Program Year
CDBG	EN	2019	B19UC340101	\$15,000.00	\$15,000.00	\$15,000.00
Total	Total			\$15,000.00	\$15,000.00	\$15,000.00

Proposed Accomplishments

People (General): 57

	Owner		Renter			Total	Person	
Number assisted:	Total	Hispanic	Total	Hispanic	Total	Hispanic	Total	Hispanic
White:	0	0	0	0	0	0	37	13
Black/African American:	0	0	0	0	0	0	13	2
Asian:	0	0	0	0	0	0	2	1
American Indian/Alaskan Native:	0	0	0	0	0	0	0	0
Native Hawaiian/Other Pacific Islander:	0	0	0	0	0	0	0	0
American Indian/Alaskan Native & White:	0	0	0	0	0	0	0	0
Asian White:	0	0	0	0	0	0	0	0
Black/African American & White:	0	0	0	0	0	0	0	0
American Indian/Alaskan Native & Black/African American:	0	0	0	0	0	0	0	0
Other multi-racial:	0	0	0	0	0	0	5	2
Asian/Pacific Islander:	0	0	0	0	0	0	0	0
Hispanic:	0	0	0	0	0	0	0	0
Total:	0	0	0	0	0	0	57	18

STAND L'ABAN DEVELOPM	Lintegrated Disbursement and Information System CDBG Activity Summary Report (GPR) for Program Year 2021						Date: 10-Aug-2022 Time: 21:11 Page: 111
Female-headed Househ	olds:			0	0	0	
Income Category:	Owner	Renter	Total	Person			
Extremely Low	0	0	0	55			
Low Mod	0	0	0	2			
Moderate	0	0	0	0			

Moderate	0	0	0	0	
Non Low Moderate	0	0	0	0	
Total	0	0	0	57	
Percent Low/Mod				100.0%	

Annual Accomplishments

Years Accomplishment Narrative

2022

Benefitting



U.S. Department of Housing and Urban Development Office of Community Planning and Development Integrated Disbursement and Information System CDBG Activity Summary Report (GPR) for Program Year 2021 ESSEX COUNTY

PGM Year:	2021								
Project:	0018 - Countywide - Wynona's House: Family Resource Center	Masonry 2021							
IDIS Activity:	2727 - Countywide - Wynonas House - Family Resource Center Masonry PY21								
Status:	Open	Objective:	Create suitable living environments						
Location:	185 Washington St Newark, NJ 07102-3011	Outcome:	Affordability						
		Matrix Code:	Abused and Neglected Children Facilities (03Q)	National Objective:	LMC				

Activity to prevent, prepare for, and respond to Coronavirus: No

Initial Funding Date:

Description:

Rehabilitation of masonry along West & South sides of facility at 185 Washington St. to mitigate water intrusion at Wynona's Child Advocacy Center.

02/02/2022

Financing

	Fund Type	Grant Year	Grant	Funded Amount	Drawn In Program Year	Drawn Thru Program Year
CDBG	EN	2019	B19UC340101	\$50,000.00	\$0.00	\$0.00
Total	Total			\$50,000.00	\$0.00	\$0.00

Proposed Accomplishments

Public Facilities: 900

	C)wner	Rent	er		Total	Person	
Number assisted:	Total	Hispanic	Total	Hispanic	Total	Hispanic	Total	Hispanic
White:	0	0	0	0	0	0		0
Black/African American:	0	0	0	0	0	0	0	0
Asian:	0	0	0	0	0	0	0	0
American Indian/Alaskan Native:	0	0	0	0	0	0	0	0
Native Hawaiian/Other Pacific Islander:	0	0	0	0	0	0	0	0
American Indian/Alaskan Native & White:	0	0	0	0	0	0	0	0
Asian White:	0	0	0	0	0	0	0	0
Black/African American & White:	0	0	0	0	0	0	0	0
American Indian/Alaskan Native & Black/African American:	0	0	0	0	0	0	0	0
Other multi-racial:	0	0	0	0	0	0	0	0
Asian/Pacific Islander:	0	0	0	0	0	0	0	0
Hispanic:	0	0	0	0	0	0	0	0

OSD AND CRABAN DEVELOPMENT		U.S. Department of Housing and Urban Development Office of Community Planning and Development Integrated Disbursement and Information System CDBG Activity Summary Report (GPR) for Program Year 2021 ESSEX COUNTY									Date: Time: Page:	
Total:				0	0	0	0	0	0	0	0	
Female-headed Househo	lds:			0		0		0				
Income Category:	Owner	Renter	Total	Person								
Extremely Low	0	0	0	0								
Low Mod	0	0	0	0								
Moderate	0	0	0	0								
Non Low Moderate	0	0	0	0								
Total	0	0	0	0								
Percent Low/Mod												

Annual Accomplishments

No data returned for this view. This might be because the applied filter excludes all data.

ST AD CLABBAN DEVELS	tousing Ing	U.S. Department of Hou Office of Community Integrated Disbursem CDBG Activity Summary Rep ESSE	Planning and E ent and Inform	Development ation System		10-Aug-2022 21:11 114					
PGM Year: 2019 Project: 0041 - COUNTYWIDE - Northwest Essex Community Healthcare: ADA Ramp at Entrance											
Project:	0041 - COUNTYWIDE	- Northwest Essex Community Healthca	re: ADA Ramp a	t Entrance							
IDIS Activity:	2728 - CTWY- Northwe	est Essex ADA Ramp at Entrance (Bellev	/ille site) PY19								
Status: Location:	Open 570 Belleville Ave Bel	lleville, NJ 07109-1308	Objective: Outcome: Matrix Code:	Create suitable living environments Availability/accessibility Health Facilities (03P)	National Objective:	LMC					
Activity to prevent, prepare for, and respond to Coronavirus: No											
Initial Funding	Date: 02	/02/2022									
Description:											

Northwest Essex Community Healthcare facility ADA Ramp & railing replacement to the entrance of the Belleville Ave site to ensure stairs & ramp remain fully functional & safety compliant.

Financing

	Fund Type	Grant Year	Grant	Funded Amount	Drawn In Program Year	Drawn Thru Program Year
CDBG	EN	2019	B19UC340101	\$65,000.00	\$0.00	\$0.00
Total	Total			\$65,000.00	\$0.00	\$0.00

Proposed Accomplishments

Public Facilities: 900

Actual Accomplishments

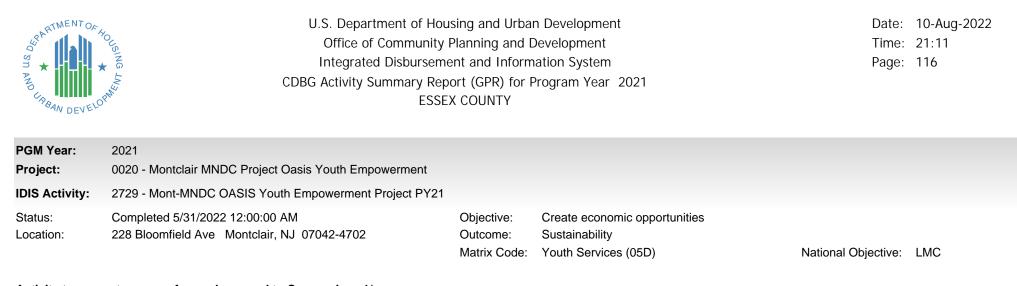
	C)wner	Rent	er		Total	P	Person	
Number assisted:	Total	Hispanic	Total	Hispanic	Total	Hispanic	Total	Hispanic	
White:	0	0	0	0	0	0		0	
Black/African American:	0	0	0	0	0	0	0	0	
Asian:	0	0	0	0	0	0	0	0	
American Indian/Alaskan Native:	0	0	0	0	0	0	0	0	
Native Hawaiian/Other Pacific Islander:	0	0	0	0	0	0	0	0	
American Indian/Alaskan Native & White:	0	0	0	0	0	0	0	0	
Asian White:	0	0	0	0	0	0	0	0	
Black/African American & White:	0	0	0	0	0	0	0	0	
American Indian/Alaskan Native & Black/African American:	0	0	0	0	0	0	0	0	
Other multi-racial:	0	0	0	0	0	0	0	0	
Asian/Pacific Islander:	0	0	0	0	0	0	0	0	
Hispanic:	0	0	0	0	0	0	0	0	

.

OSD AND CRABAN DEVELOPMENT		U.S. Department of Housing and Urban Development Office of Community Planning and Development Integrated Disbursement and Information System CDBG Activity Summary Report (GPR) for Program Year 2021 ESSEX COUNTY									Date: Time: Page:	
Total:				0	0	0	0	0	0	0	0	
Female-headed Househo	olds:			0		0		0				
Income Category:	Owner	Renter	Total	Person								
Extremely Low	0	0	0	0								
Low Mod	0	0	0	0								
Moderate	0	0	0	0								
Non Low Moderate	0	0	0	0								
Total	0	0	0	0								
Percent Low/Mod												

Annual Accomplishments

No data returned for this view. This might be because the applied filter excludes all data.



Initial Funding Date:

Description:

Project Oasis Youth Empowerment Projects targets the youth ages 13-21 years of age.

02/02/2022

Programs are designed to develop our youth through classroom instruction, internships, employment, recreation, education & cultural awareness.

Financing

	Fund Type	Grant Year	Grant	Funded Amount	Drawn In Program Year	Drawn Thru Program Year
CDBG	EN	2019	B19UC340101	\$15,000.00	\$15,000.00	\$15,000.00
Total	Total			\$15,000.00	\$15,000.00	\$15,000.00

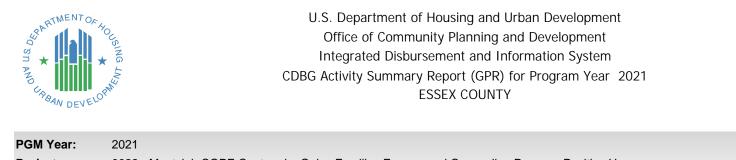
Proposed Accomplishments

People (General): 255

Number assisted:	C	Owner	Rent	er		Total	Person	
Number assisted.	Total	Hispanic	Total	Hispanic	Total	Hispanic	Total	Hispanic
White:	0	0	0	0	0	0	16	14
Black/African American:	0	0	0	0	0	0	59	8
Asian:	0	0	0	0	0	0	0	0
American Indian/Alaskan Native:	0	0	0	0	0	0	0	0
Native Hawaiian/Other Pacific Islander:	0	0	0	0	0	0	0	0
American Indian/Alaskan Native & White:	0	0	0	0	0	0	0	0
Asian White:	0	0	0	0	0	0	0	0
Black/African American & White:	0	0	0	0	0	0	0	0
American Indian/Alaskan Native & Black/African American:	0	0	0	0	0	0	0	0
Other multi-racial:	0	0	0	0	0	0	0	0
Asian/Pacific Islander:	0	0	0	0	0	0	0	0
Hispanic:	0	0	0	0	0	0	0	0

STANDEVELOPING		U.S. Department of Housing and Urban Development Office of Community Planning and Development Integrated Disbursement and Information System CDBG Activity Summary Report (GPR) for Program Year 2021 ESSEX COUNTY								Date: 10-Aug-2022 Time: 21:11 Page: 117	
Total:				0	0	0	0	0	0	75	22
Female-headed Househo	lds:			0		0		0			
Income Category:	Owner	Renter	Total	Person							
Extremely Low	0	0	0	46							
Low Mod	0	0	0	18							
Moderate	0	0	0	11							
Non Low Moderate	0	0	0	0							
Total	0	0	0	75							
Percent Low/Mod				100.0%							
Annual Accomplishments	;										
Years Accompl	lishment Na	rrative									# Benefitting

.



PGM Year:	2021				
Project:	0022 - Montclair COPE Center aka Oaks: Families Empowered	Counseling Pro	gram Positive Hope		
IDIS Activity:	2730 - Mont- Oaks Integrated Care, Inc Families Empowered C	Counseling Prog	ram PY21		
Status:	Completed 5/31/2022 12:00:00 AM	Objective:	Create suitable living environments		
Location:	104 Bloomfield Ave Montclair, NJ 07042-4723	Outcome:	Sustainability		
		Matrix Code:	Health Services (05M)	National Objective:	LMC

Initial Funding Date: 02/02/2022

Description:

Cope was merged into Oaks Intergrated Care, Inc after the application was submitted approved. Counseling program is an intense targeted intervention and support program for extremely low and low income Montclair residents who are homeless or at risk of becoming homeless who are struggling with substance abuse & mental health issues which interfere with their ability to function effectively consistently.

The goal is to strengthen family stability and reduce the risk of homelessness.

Financing

	Fund Type	Grant Year	Grant	Funded Amount	Drawn In Program Year	Drawn Thru Program Year
CDBG	EN	2019	B19UC340101	\$19,600.00	\$19,600.00	\$19,600.00
Total	Total			\$19,600.00	\$19,600.00	\$19,600.00

Proposed Accomplishments

People (General): 110

Number essisted	C)wner	Rent	er		Total	Pe	erson
Number assisted:	Total	Hispanic	icTotalHispanicTotalHispanicTotal0000006800000910000009100000010000000000000000000010000000000000000000000000000	Hispanic				
White:	0	0	0	0	0	0	68	39
Black/African American:	0	0	0	0	0	0	91	46
Asian:	0	0	0	0	0	0	1	1
American Indian/Alaskan Native:	0	0	0	0	0	0	0	0
Native Hawaiian/Other Pacific Islander:	0	0	0	0	0	0	0	0
American Indian/Alaskan Native & White:	0	0	0	0	0	0	1	1
Asian White:	0	0	0	0	0	0	1	0
Black/African American & White:	0	0	0	0	0	0	0	0
American Indian/Alaskan Native & Black/African American:	0	0	0	0	0	0	0	0
Other multi-racial:	0	0	0	0	0	0	0	0
Asian/Pacific Islander:	0	0	0	0	0	0	0	0

VI A RTMENT OF LOUSING LAND		С	Office o Integrate	rtment of Housir f Community Pla ed Disbursement Summary Report ESSEX (inning and and Infor	Developme mation Syste	nt em				Date: 10-Aug-2022 Time: 21:11 Page: 119
Hispanic:				0	0	0	0	0	0	0	0
Total:				0	0	0	0	0	0	162	87
Female-headed Househol	lds:			0		0		0			
Income Category:	Owner	Renter	Total	Person							
Extremely Low	0	0	0	97							
Low Mod	0	0	0	36							
Moderate	0	0	0	29							
Non Low Moderate	0	0	0	0							
Total	0	0	0	162							
Percent Low/Mod				100.0%							
Annual Accomplishments											
Years Accompl	ishment Na	rrative									# Benefitting

.



U.S. Department of Housing and Urban Development Office of Community Planning and Development Integrated Disbursement and Information System CDBG Activity Summary Report (GPR) for Program Year 2021 ESSEX COUNTY

PGM Year:	2021				
Project:	0023 - Montclair Family Promise Transitional Housing Service (2	2021)			
IDIS Activity:	2731 - Montclair-Family Promise of Essex County -Transitional H	Housing PY21			
Status: Location:	Completed 5/31/2022 12:00:00 AM 46 Park St Montclair, NJ 07042-3441	Objective: Outcome: Matrix Code:	Create suitable living environments Availability/accessibility Health Services (05M)	National Objective:	LMC

Activity to prevent, prepare for, and respond to Coronavirus: No

Initial Funding Date: 02/02/2022

Description:

Having lost their home, parents & children com to Family Promise in crisis needing a safe place to sleep, meals to eat and compassion.

Their network provides resources so that families can focus on moving forward.

Case management team works with families to set milestones & connect them with the resources they need to get back on their feet such as job referral, housing assistance, budget workshop or counseling.

The goal is to help families find a home as quickly as possible while providing the services they need to become stable enough to secure and maintain it.

Financing

	Fund Type	Grant Year	Grant	Funded Amount	Drawn In Program Year	Drawn Thru Program Year
CDBG	EN	2019	B19UC340101	\$24,500.00	\$24,500.00	\$24,500.00
Total	Total			\$24,500.00	\$24,500.00	\$24,500.00

Proposed Accomplishments

People (General): 117

Number cosisted	C)wner	Rent	er		Total	Pe	erson
Number assisted:	Total	Hispanic	Total	Hispanic	Total	Hispanic	Total	Hispanic
White:	0	0	0	0	0	0	22	18
Black/African American:	0	0	0	0	0	0	228	26
Asian:	0	0	0	0	0	0	0	0
American Indian/Alaskan Native:	0	0	0	0	0	0	0	0
Native Hawaiian/Other Pacific Islander:	0	0	0	0	0	0	0	0
American Indian/Alaskan Native & White:	0	0	0	0	0	0	0	0
Asian White:	0	0	0	0	0	0	0	0
Black/African American & White:	0	0	0	0	0	0	0	0
American Indian/Alaskan Native & Black/African American:	0	0	0	0	0	0	0	0
Other multi-racial:	0	0	0	0	0	0	0	0

ST AND LING AND DEVELOPMENT		С	Office o Integrate	rtment of Housir f Community Pla ed Disbursement Summary Report ESSEX (anning and and Inform (GPR) for	Developme mation System	nt em				Date: Time: Page:	
Asian/Pacific Islander:				0	0	0	0	0	0	0	0	
Hispanic:				0	0	0	0	0	0	0	0	
Total:				0	0	0	0	0	0	250	44	
Female-headed Househo	olds:			0		0		0				
Income Category:	Owner	Renter	Total	Person								
Extremely Low	0	0	0	151								
Low Mod	0	0	0	87								
Moderate	0	0	0	12								
Non Low Moderate	0	0	0	0								
Total	0	0	0	250								
Percent Low/Mod				100.0%								
Annual Accomplishments	5											
Years Accomp	lishment Na	rrative									# F	Benefitting

.

STI AND LAND AND DEVELO	CDBG Activity Summary Rep	Planning and I ent and Inform	Development nation System		10-Aug-2022 21:11 122
PGM Year:	2021				
Project:	0024 - Montclair Start Out Fresh Intervention Services (SOFIA)				
IDIS Activity:	2732 - Mont- Start Out Fresh (SOFIA) PY21				
Status: Location: Activity to prev	Completed 5/31/2022 12:00:00 AM 11 Pine St Montclair, NJ 07042-4346 ent, prepare for, and respond to Coronavirus: No	Objective: Outcome: Matrix Code:	Create suitable living environments Availability/accessibility Services for victims of domestic violence, dating violence, sexual assault or stalking (05G)	National Objective:	LMC
Initial Funding	Date: 02/02/2022				

Description:

Sofia's Soar to Success Program provides free workshops to Domestic Violence victims & survivors to help in the process of emotional healing & building financial independence. Motivational & Financial Independence speakers help clients in building self esteem & to stimulate creativity.

Financing

	Fund Type	Grant Year	Grant	Funded Amount	Drawn In Program Year	Drawn Thru Program Year
CDBG	EN	2019	B19UC340101	\$15,000.00	\$15,000.00	\$15,000.00
Total	Total			\$15,000.00	\$15,000.00	\$15,000.00

Proposed Accomplishments

People (General): 340

	C	Owner	Rent	er		Total	Pe	erson
Number assisted:	Total	Hispanic	Total	Hispanic	Total	Hispanic	Total	Hispanic
White:	0	0	0	0	0	0	395	159
Black/African American:	0	0	0	0	0	0	506	58
Asian:	0	0	0	0	0	0	0	0
American Indian/Alaskan Native:	0	0	0	0	0	0	0	0
Native Hawaiian/Other Pacific Islander:	0	0	0	0	0	0	0	0
American Indian/Alaskan Native & White:	0	0	0	0	0	0	0	0
Asian White:	0	0	0	0	0	0	0	0
Black/African American & White:	0	0	0	0	0	0	0	0
American Indian/Alaskan Native & Black/African American:	0	0	0	0	0	0	0	0
Other multi-racial:	0	0	0	0	0	0	0	0
Asian/Pacific Islander:	0	0	0	0	0	0	0	0
Hispanic:	0	0	0	0	0	0	0	0

40 ST AND L'A BAN DEVELOPMU		С	Office o Integrate	rtment of Housir f Community Pla ed Disbursement Summary Report ESSEX (nning and and Infori (GPR) for	Developmen mation Syste	nt em				Date: 10-Aug-2022 Time: 21:11 Page: 123
Total:				0	0	0	0	0	0	901	217
Female-headed Househol	lds:			0		0		0			
Income Category:	Owner	Renter	Total	Person							
Extremely Low	0	0	0	76							
Low Mod	0	0	0	198							
Moderate	0	0	0	461							
Non Low Moderate	0	0	0	166							
Total	0	0	0	901							
Percent Low/Mod				81.6%							
Annual Accomplishments											
Years Accompl	ishment Na	rrative									# Benefitting

.

ST AB CREAT OF R	CDBG Activity Summary Rep	Planning and E ent and Inform	Development ation System		10-Aug-2022 21:11 124
PGM Year:	2021				
Project:	0025 - Montclair Strategic Mentoring Brother to Brother				
IDIS Activity:	2733 - Mont-Strategic Mentoring/Brother to Brother-Summer Yo	outh Empowerme	ent PY21		
Status: Location:	Completed 5/31/2022 12:00:00 AM 11 Pine St Montclair, NJ 07042-4346	Objective: Outcome: Matrix Code:	Create suitable living environments Availability/accessibility Youth Services (05D)	National Objective:	LMC

Initial Funding Date: 02/02/2022

Description:

Provides a Youth Mentoring & Enrichment program for disadvantaged youths providing them opportunities to obtain life skills that will enable them to become productive members of society and improve their lives.

Success of the program will be measured by improvement in graduation rates, grades & behavior.

Additional measures of success will include improved self esteem, healthier relationships and life choices.

Financing

	Fund Type	Grant Year	Grant	Funded Amount	Drawn In Program Year	Drawn Thru Program Year
CDBG	EN	2019	B19UC340101	\$5,000.00	\$5,000.00	\$5,000.00
Total	Total			\$5,000.00	\$5,000.00	\$5,000.00

Proposed Accomplishments

People (General): 65

Number assisted	C	Owner		Renter		Total		Person	
Number assisted:	Total	Hispanic	Total	Hispanic	Total	Hispanic	Total	Hispanic	
White:	0	0	0	0	0	0	4	0	
Black/African American:	0	0	0	0	0	0	31	0	
Asian:	0	0	0	0	0	0	0	0	
American Indian/Alaskan Native:	0	0	0	0	0	0	0	0	
Native Hawaiian/Other Pacific Islander:	0	0	0	0	0	0	0	0	
American Indian/Alaskan Native & White:	0	0	0	0	0	0	0	0	
Asian White:	0	0	0	0	0	0	0	0	
Black/African American & White:	0	0	0	0	0	0	0	0	
American Indian/Alaskan Native & Black/African American:	0	0	0	0	0	0	0	0	
Other multi-racial:	0	0	0	0	0	0	3	0	
Asian/Pacific Islander:	0	0	0	0	0	0	0	0	

U.S. Department of Housing and Urban Development Office of Community Planning and Development Integrated Disbursement and Information System CDBG Activity Summary Report (GPR) for Program Year 2021									Date: 10-Aug-202		
Strath 1015			Office o	of Community Pla	inning and	Developme	nt				Time: 21:11
S'n										Page: 125	
AND	CDBG Activity Summary Report (GPR) for Program Year 2021										
CARRAN DEVELOPMEN			5		COUNTY	5					
Hispanic:				0	0	0	0	0	0	0	2
										0	0
Total:				0	0	0	0	0	0	38	0
Female-headed Househol	ds:			0		0		0			
Income Category:											
	Owner	Renter	Total	Person							
Extremely Low	0	0	0	10							
Low Mod	0	0	0	11							
Moderate	0	0	0	7							
Non Low Moderate	0	0	0	10							
Total	0	0	0	38							
Percent Low/Mod				73.7%							
Annual Accomplishments											
Years Accompli	ishment Na	rrative									# Benefitting

.

SPARTMENT OF S	CDBG Activity Summary Rep	Planning and E ent and Inform	Development nation System		10-Aug-2022 21:11 126
PGM Year: Project:	2021 0026 - Montclair Succeed2gether After School Tutoring Program	ı			
IDIS Activity:	2734 - Mont-Succeed2gether After School Tutoring Program PY	21			
Status: Location:	Completed 5/31/2022 12:00:00 AM 11 Pine St Montclair, NJ 07042-4346	Objective: Outcome: Matrix Code:	Create suitable living environments Availability/accessibility Youth Services (05D)	National Objective:	LMC

02/02/2022

Initial Funding Date:

Description:

Academic Recovery After Pandemic program includes after school Tutoring and both after school & summer enrichment programs for students from low income families **Financing**

	Fund Type	Grant Year	Grant	Funded Amount	Drawn In Program Year	Drawn Thru Program Year
CDBG	EN	2019	B19UC340101	\$15,000.00	\$15,000.00	\$15,000.00
Total	Total			\$15,000.00	\$15,000.00	\$15,000.00

Proposed Accomplishments

People (General): 297

	C	Owner	Rent	ter		Total	Person	
Number assisted:	Total	Hispanic	Total	Hispanic	Total	Hispanic	Total	Hispanic
White:	0	0	0	0	0	0	122	51
Black/African American:	0	0	0	0	0	0	86	11
Asian:	0	0	0	0	0	0	34	2
American Indian/Alaskan Native:	0	0	0	0	0	0	0	0
Native Hawaiian/Other Pacific Islander:	0	0	0	0	0	0	1	0
American Indian/Alaskan Native & White:	0	0	0	0	0	0	0	0
Asian White:	0	0	0	0	0	0	4	0
Black/African American & White:	0	0	0	0	0	0	8	0
American Indian/Alaskan Native & Black/African American:	0	0	0	0	0	0	2	0
Other multi-racial:	0	0	0	0	0	0	50	40
Asian/Pacific Islander:	0	0	0	0	0	0	0	0
Hispanic:	0	0	0	0	0	0	0	0
Total:	0	0	0	0	0	0	307	104

U.S. Department of Housing and Urban Development	Date:	10-Aug-2022
Office of Community Planning and Development	Time:	21:11
Integrated Disbursement and Information System	Page:	127
CDBG Activity Summary Report (GPR) for Program Year 2021		
ESSEX COUNTY		

Female-headed Househ	nolds:		0	0	
Income Category:	Owner	Renter	Total	Person	
Extremely Low	0	0	0	96	
Low Mod	0	0	0	50	
Moderate	0	0	0	21	
Non Low Moderate	0	0	0	140	
Total	0	0	0	307	
Percent Low/Mod				54.4%	

Annual Accomplishments

SPARTMENT,

5

Years	Accomplishment Narrative	# Benefitting
2021	Academic Recovery After Pandemic program includes after school Tutoring and both after school & summer enrichment programs for students from low income families	

- - - - -

OSD AS CAN DEVELO	Office of Commu Integrated Disbui CDBG Activity Summary	f Housing and Urbai unity Planning and E rsement and Inform y Report (GPR) for F ESSEX COUNTY	Development ation System		10-Aug-2022 21:11 128
PGM Year:	2021				
Project:	0028 - West Orange Bethany Center: Outreach for At-Risk	k Youth Academic Ass	sistance		
IDIS Activity:	2735 - West Orange-Bethany Center - Outreach for At-Ris	k Youth Academic As	sistance PY21		
Status: Location:	Completed 5/31/2022 12:00:00 AM 30 Ashwood Ter West Orange, NJ 07052-5902	Objective: Outcome: Matrix Code:	Create suitable living environments Availability/accessibility Youth Services (05D)	National Objective:	LMC

02/02/2022

Initial Funding Date:

Description:

The Bethany Center is starting a formal academic assistance program that can effectively improve the reading, language arts and mathematic standing of at-risk students in the urban rim of West Orange.Pre and post program skills assessments and self reported information help to evaluate youth's behavior & success.

Financing

	Fund Type	Grant Year	Grant	Funded Amount	Drawn In Program Year	Drawn Thru Program Year
CDBG	EN	2019	B19UC340101	\$49,000.00	\$49,000.00	\$49,000.00
Total	Total			\$49,000.00	\$49,000.00	\$49,000.00

Proposed Accomplishments

People (General): 12

	C)wner	Rent	er		Total	Person	
Number assisted:	Total	Hispanic	Total	Hispanic	Total	Hispanic	Total	Hispanic
White:	0	0	0	0	0	0	3	3
Black/African American:	0	0	0	0	0	0	13	2
Asian:	0	0	0	0	0	0	0	0
American Indian/Alaskan Native:	0	0	0	0	0	0	0	0
Native Hawaiian/Other Pacific Islander:	0	0	0	0	0	0	0	0
American Indian/Alaskan Native & White:	0	0	0	0	0	0	0	0
Asian White:	0	0	0	0	0	0	0	0
Black/African American & White:	0	0	0	0	0	0	0	0
American Indian/Alaskan Native & Black/African American:	0	0	0	0	0	0	0	0
Other multi-racial:	0	0	0	0	0	0	0	0
Asian/Pacific Islander:	0	0	0	0	0	0	0	0
Hispanic:	0	0	0	0	0	0	0	0

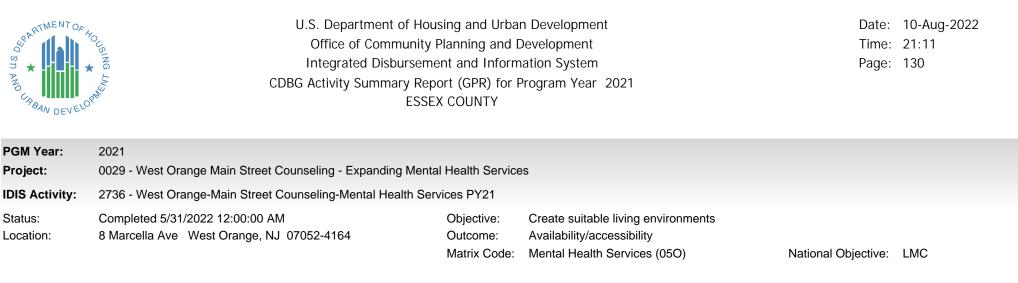
ST AN DEVELOPMU		C	Date: Time: Page:									
Total:				0	0	0	0	0	0	16	5	
Female-headed Househol	ds:			0		0		0				
Income Category:	Owner	Renter	Total	Person								
Extremely Low	0	0	0	2								
Low Mod	0	0	0	5								
Moderate	0	0	0	8								
Non Low Moderate	0	0	0	1								
Total	0	0	0	16								
Percent Low/Mod				93.8%								
Annual Accomplishments												

Years Accomplishment Narrative

Benefitting

2021 The Bethany Center is starting a formal academic assistance program that can effectively improve the reading, language arts and mathematic standing of at-risk students in the urban rim of West Orange.Pre and post program skills assessments and self reported information help to evaluate youth's behavior & success.

.



02/02/2022

Initial Funding Date:

Description:

Main Street Counseling delivers accessible mental health services for low income residents from West Orange who are connected with main facility, the James A. Degnan Senior House & Valley Settlement House a social service agency

Financing

	Fund Type	Grant Year	Grant	Funded Amount	Drawn In Program Year	Drawn Thru Program Year
CDBG	EN	2019	B19UC340101	\$25,000.00	\$25,000.00	\$25,000.00
Total	Total			\$25,000.00	\$25,000.00	\$25,000.00

Proposed Accomplishments

People (General): 209

	C)wner	Rent	er	·	Total	Person	
Number assisted:	Total	Hispanic	Total	Hispanic	Total	Hispanic	Total	Hispanic
White:	0	0	0	0	0	0	109	97
Black/African American:	0	0	0	0	0	0	138	81
Asian:	0	0	0	0	0	0	0	0
American Indian/Alaskan Native:	0	0	0	0	0	0	0	0
Native Hawaiian/Other Pacific Islander:	0	0	0	0	0	0	0	0
American Indian/Alaskan Native & White:	0	0	0	0	0	0	0	0
Asian White:	0	0	0	0	0	0	0	0
Black/African American & White:	0	0	0	0	0	0	0	0
American Indian/Alaskan Native & Black/African American:	0	0	0	0	0	0	0	0
Other multi-racial:	0	0	0	0	0	0	0	0
Asian/Pacific Islander:	0	0	0	0	0	0	0	0
Hispanic:	0	0	0	0	0	0	0	0

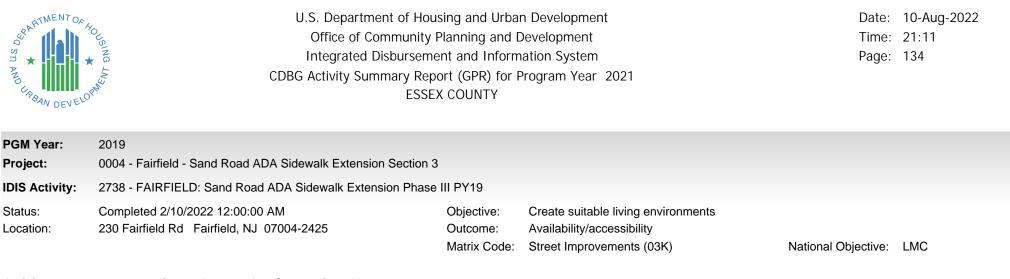
SO AN DEVELOPMENT OF HOLES ING LAND		С		Date: 10-Aug-2022 Time: 21:11 Page: 131							
Total:				0	0	0	0	0	0	247	178
Female-headed Househo	olds:			0		0		0			
Income Category:	Owner	Renter	Total	Person							
Extremely Low	0	0	0	16							
Low Mod	0	0	0	231							
Moderate	0	0	0	0							
Non Low Moderate	0	0	0	0							
Total	0	0	0	247							
Percent Low/Mod				100.0%							
Annual Accomplishments	5										
Years Accomp	lishment Na	ment Narrative									# Benefitting

.

SD AN DEVE	U.S. Department of Housing and Urban Development Office of Community Planning and Development Integrated Disbursement and Information System CDBG Activity Summary Report (GPR) for Program Year 2021 ESSEX COUNTY											10-Aug-2022 21:11 132
PGM Year: Project:	2020 0054 - Millburn - A	DA Improvements	Curb Cuts									
IDIS Activity:			ous Intersections (Wy	vomina	St Area) PV	20						
				yonning								
Status: Location:	Completed 2/10/20 375 Millburn Ave		11-1377		Objective: Outcome: Matrix Code	Availal	e suitable living bility/accessibi Improvements	lity	ents	Nation	al Objective:	LMC
	event, prepare for, an	-	r onavirus: No									
Initial Funding	g Date:	02/07/2022										
Description:												
Area at various	along the Wyoming S intersections.	St.										
ADA Curb cuts Area at various Financing	intersections.		Grant			Funded An	nount	Drawn I	n Program Ye	ar F	Drawn Thru P	rogram Year
Area at various	Fund Type	St. Grant Year 2019	Grant B19UC340101		F	Funded An	nount \$34,055.00	Drawn I	n Program Ye \$34,09		Drawn Thru Pi	rogram Year \$34,055.00
Area at various Financing	Fund Type	Grant Year			F			Drawn I		55.00	Drawn Thru P	-
Area at various Financing CDBG Total	Fund Type	Grant Year			F		\$34,055.00	Drawn I	\$34,0	55.00	Drawn Thru P	\$34,055.00
Area at various Financing CDBG Total Proposed Acc	Fund Type EN Total	Grant Year			F		\$34,055.00	Drawn I	\$34,0	55.00	Drawn Thru P	\$34,055.00
Area at various Financing CDBG Total Proposed Acc	Fund Type EN Total complishments eneral) : 891	Grant Year					\$34,055.00 \$34,055.00		\$34,04 \$34,0 9	55.00 55.00		\$34,055.00
Area at various Financing CDBG Total Proposed Acc People (G	Fund Type EN Total complishments eneral) : 891 plishments	Grant Year	B19UC340101		/ner	Rent	\$34,055.00 \$34,055.00 er		\$34,04 \$34,0 4 \$34,0 4	55.00 55.00 P	erson	\$34,055.00
Area at various Financing CDBG Total Proposed Acc People (G Actual Accom Number assist	Fund Type EN Total complishments eneral) : 891 plishments	Grant Year	B19UC340101	otal I	/ner Hispanic	Rent Total	\$34,055.00 \$34,055.00 er Hispanic	Total	\$34,04 \$34,0 9 Total Hispanic	55.00 55.00 P Total	' erson Hispanic	\$34,055.00
Area at various Financing CDBG Total Proposed Acc People (G Actual Accom Number assist White:	Fund Type EN Total complishments eneral) : 891 pplishments ed:	Grant Year	B19UC340101	otal H 0	/ner Hispanic 0	Rent Total 0	\$34,055.00 \$34,055.00 er Hispanic 0	Total 0	\$34,04 \$34,0 9 Total Hispanic 0	55.00 55.00 P Total 259	' erson Hispanic 0	\$34,055.00
Area at various Financing CDBG Total Proposed Acc People (G Actual Accom Number assist White: Black/African	Fund Type EN Total complishments eneral) : 891 pplishments ed:	Grant Year	B19UC340101	otal H 0 0	/ner Hispanic 0 0	Rent Total 0 0	\$34,055.00 \$34,055.00 er Hispanic 0 0	Total 0 0	\$34,04 \$34,05 Total Hispanic 0 0	55.00 55.00 P Total 259 0	P erson Hispanic 0 0	\$34,055.00
Area at various Financing CDBG Total Proposed Acc People (G Actual Accom Number assist White: Black/African Asian:	Fund Type EN Total complishments eneral) : 891 aplishments ed:	Grant Year	B19UC340101	otal H 0	/ner Hispanic 0 0 0	Rent Total 0 0 0	\$34,055.00 \$34,055.00 er Hispanic 0 0 0 0	Total 0 0 0	\$34,04 \$34,05 Total Hispanic 0 0 0	55.00 55.00 P Total 259 0 13	Yerson Hispanic 0 0 0	\$34,055.00
Area at various Financing CDBG Total Proposed Acc People (G Actual Accom Number assist White: Black/Africar Asian: American Ind	Fund Type EN Total complishments eneral) : 891 aplishments ed: n American: dian/Alaskan Native:	Grant Year 2019	B19UC340101	otal H 0 0 0 0	/ner Hispanic 0 0 0 0	Rent Total 0 0 0 0	\$34,055.00 \$34,055.00 er Hispanic 0 0 0 0 0	Total 0 0 0 0	\$34,04 \$34,05 Total Hispanic 0 0 0 0 0	55.00 P Total 259 0 13 0	P erson Hispanic 0 0 0 0	\$34,055.00
Area at various Financing CDBG Total Proposed Acc People (G Actual Accom Number assist White: Black/Africar Asian: American Ind Native Hawa	Fund Type EN EN Total complishments eneral) : 891 plishments ed: n American: dian/Alaskan Native: iiian/Other Pacific Isla	Grant Year 2019	B19UC340101	otal H 0 0 0 0 0	vner Hispanic 0 0 0 0 0 0	Rent Total 0 0 0 0 0	\$34,055.00 \$34,055.00 er Hispanic 0 0 0 0 0 0 0 0 0 0 0 0 0	Total 0 0 0 0 0	\$34,09 \$34,09 Total Hispanic 0 0 0 0 0 0 0	55.00 P Total 259 0 13 0 0	Yerson Hispanic 0 0 0 0 0	\$34,055.00
Area at various Financing CDBG Total Proposed Acc People (G Actual Accom Number assist White: Black/African Asian: American Ind Native Hawa American Ind	Fund Type EN EN Total complishments eneral) : 891 plishments ed: n American: dian/Alaskan Native: uian/Other Pacific Isla dian/Alaskan Native &	Grant Year 2019	B19UC340101	otal H 0 0 0 0	vner Hispanic 0 0 0 0 0 0 0 0	Rent Total 0 0 0 0 0 0 0	\$34,055.00 \$34,055.00 er Hispanic 0 0 0 0 0 0 0 0 0 0 0 0 0	Total 0 0 0 0	\$34,09 \$34,09 Total Hispanic 0 0 0 0 0 0 0 0 0	55.00 55.00 Total 259 0 13 0 0 0 0 0	Y erson Hispanic 0 0 0 0 0 0 0	\$34,055.00
Area at various Financing CDBG Total Proposed Acc People (G Actual Accom Number assist White: Black/African Asian: American Ind Asian White:	Fund Type EN EN Total complishments eneral) : 891 plishments ed: n American: dian/Alaskan Native: uian/Other Pacific Isla dian/Alaskan Native &	Grant Year 2019	B19UC340101	otal H 0 0 0 0 0 0	vner Hispanic 0 0 0 0 0 0	Rent Total 0 0 0 0 0	\$34,055.00 \$34,055.00 er Hispanic 0 0 0 0 0 0 0 0 0 0 0 0 0	Total 0 0 0 0 0 0 0	\$34,09 \$34,09 Total Hispanic 0 0 0 0 0 0 0	55.00 P Total 259 0 13 0 0	Yerson Hispanic 0 0 0 0 0	\$34,055.00
Area at various Financing CDBG Total Proposed Acco People (G Actual Accom Number assist White: Black/Africar American Ind Asian White: Black/Africar	Fund Type EN EN Total complishments eneral) : 891 plishments ed: n American: dian/Alaskan Native: uian/Other Pacific Isla dian/Alaskan Native &	Grant Year 2019 nder: White:	B19UC340101	otal H 0 0 0 0 0 0 0	ner Hispanic 0 0 0 0 0 0 0 0 0 0	Rent Total 0 0 0 0 0 0 0 0	\$34,055.00 \$34,055.00 er Hispanic 0 0 0 0 0 0 0 0 0 0 0 0 0	Total 0 0 0 0 0 0 0	\$34,08 \$34,08 Total Hispanic 0 0 0 0 0 0 0 0 0 0 0 0	55.00 55.00 Total 259 0 13 0 0 0 0 0 0	e rson Hispanic 0 0 0 0 0 0 0 0 0	\$34,055.00
Area at various Financing CDBG Total Proposed Acco People (G Actual Accom Number assist White: Black/Africar American Ind Asian White: Black/Africar	Fund Type EN EN Total complishments eneral) : 891 plishments ed: h American: dian/Alaskan Native: hian/Other Pacific Isla dian/Alaskan Native & h American & White: dian/Alaskan Native &	Grant Year 2019 nder: White:	B19UC340101	otal H 0 0 0 0 0 0 0 0 0	vner Hispanic 0 0 0 0 0 0 0 0 0 0	Rent Total 0 0 0 0 0 0 0 0 0	\$34,055.00 \$34,055.00 er Hispanic 0 0 0 0 0 0 0 0 0 0 0 0 0	Total 0 0 0 0 0 0 0 0 0 0	\$34,09 \$34,09 Total Hispanic 0 0 0 0 0 0 0 0 0 0 0 0 0 0 0 0 0	55.00 55.00 Total 259 0 13 0 0 0 0 0 0 0 0 0 0 0 0 0	Yerson Hispanic 0 0 0 0 0 0 0 0 0 0 0 0 0 0 0 0 0 0	\$34,055.00
Area at various Financing CDBG Total Proposed Acco People (G Actual Accom Number assist White: Black/African American Ind Asian White: Black/African American Ind Asian White: Black/African American Ind	Fund Type EN EN Total complishments eneral) : 891 aplishments ed: h American: dian/Alaskan Native: hian/Other Pacific Isla dian/Alaskan Native & h American & White: dian/Alaskan Native &	Grant Year 2019 nder: White:	B19UC340101	otal H 0 0 0 0 0 0 0 0 0 0 0	ner Hispanic 0 0 0 0 0 0 0 0 0 0 0 0 0 0 0 0	Rent Total 0 0 0 0 0 0 0 0 0 0 0 0 0 0	\$34,055.00 \$34,055.00 er Hispanic 0 0 0 0 0 0 0 0 0 0 0 0 0	Total 0 0 0 0 0 0 0 0 0 0 0	\$34,08 \$34,08 Total Hispanic 0 0 0 0 0 0 0 0 0 0 0 0 0 0 0 0 0 0 0	55.00 55.00 Total 259 0 13 0 0 0 0 0 0 0 0 0 0 0 0 0	Person Hispanic 0 0 0 0 0 0 0 0 0 0 0 0 0 0 0 0 0 0 0	\$34,055.00

.

STO AND LA BAN DEVELOPMUS		С		Date: 10-Aug-2022 Time: 21:11 Page: 133							
Total:				0	0	0	0	0	0	272	0
Female-headed Househol	ds:			0		0		0			
Income Category:	Owner	Renter	Total	Person							
Extremely Low	0	0	0	0							
Low Mod	0	0	0	272							
Moderate	0	0	0	0							
Non Low Moderate	0	0	0	0							
Total	0	0	0	272							
Percent Low/Mod				100.0%							
Annual Accomplishments											
Years Accompli	shment Na	rrative									# Benefitting



Initial Funding Date: 02/07/2022

Description:

This activity encompasses the third phase of the extension of the existing sidewalk on Sand Road from the current terminus Charles St.

to Shaw Ct.

located on the south side of Sand Road.

The project involves new sidewalk constructed along with handicap curb ramps with detectable warning surfaces, landscaping and pavement markings. Project completed as of first week of December 2021.

Financing

	Fund Type	Grant Year	Grant	Funded Amount	Drawn In Program Year	Drawn Thru Program Year
CDBG	EN	2019	B19UC340101	\$45,379.00	\$45,379.00	\$45,379.00
Total	Total			\$45,379.00	\$45,379.00	\$45,379.00

Proposed Accomplishments

People (General): 1,895

	C)wner	Rent	er		Total	Person	
Number assisted:	Total	Hispanic	Total	Hispanic	Total	Hispanic	Total	Hispanic
White:	0	0	0	0	0	0	781	0
Black/African American:	0	0	0	0	0	0	0	0
Asian:	0	0	0	0	0	0	8	0
American Indian/Alaskan Native:	0	0	0	0	0	0	0	0
Native Hawaiian/Other Pacific Islander:	0	0	0	0	0	0	0	0
American Indian/Alaskan Native & White:	0	0	0	0	0	0	0	0
Asian White:	0	0	0	0	0	0	0	0
Black/African American & White:	0	0	0	0	0	0	0	0
American Indian/Alaskan Native & Black/African American:	0	0	0	0	0	0	0	0
Other multi-racial:	0	0	0	0	0	0	33	0

ST AND US BAN DEVELOPMENT		U.S. Department of Housing and Urban Development Office of Community Planning and Development Integrated Disbursement and Information System CDBG Activity Summary Report (GPR) for Program Year 2021 ESSEX COUNTY											
Asian/Pacific Islander:				0	0	0	0	0	0	0	0		
Hispanic:				0	0	0	0	0	0	0	0		
Total:				0	0	0	0	0	0	822	0		
Female-headed Househo	lds:			0		0		0					
Income Category:	Owner	Renter	Total	Person									
Extremely Low	0	0	0	0									
Low Mod	0	0	0	822									
Moderate	0	0	0	0									
Non Low Moderate	0	0	0	0									
Total	0	0	0	822									
Percent Low/Mod				100.0%									
Annual Accomplishments	;												
Years Accomp	lishment Na	rrative									# B	enefitting	

.

OS A RIMENTOR	CDBG Activity Summary Rep	Planning and E ent and Inform	Development nation System		10-Aug-2022 21:11 136
PGM Year: Project:	2020 0003 - Fairfield - Sand Road Sidewalks PH4				
IDIS Activity:	2739 - Fairfield-Sand Rd PH4 ADA Sidewalks PY20				
Status: Location:	Completed 2/10/2022 12:00:00 AM 230 Fairfield Rd Fairfield, NJ 07004-2425	Objective: Outcome: Matrix Code:	Create suitable living environments Availability/accessibility Sidewalks (03L)	National Objective:	LMC

02/07/2022

Initial Funding Date:

Description:

This activity encompasses the Fourth phase of the extension of the existing sidewalk on Sand Road from the current terminus Bates Dr to Hollywood Ave located on the south side of Sand Road.

The project involves new sidewalk constructed along with handicap curb ramps with detectable warning surfaces, landscaping and pavement markings. Project completed as of first week of December 2021.

Financing

	Fund Type	Grant Year	Grant	Funded Amount	Drawn In Program Year	Drawn Thru Program Year
CDBG	EN	2019	B19UC340101	\$45,379.00	\$45,379.00	\$45,379.00
Total	Total			\$45,379.00	\$45,379.00	\$45,379.00

Proposed Accomplishments

People (General): 750

Number	C)wner	Renter		Total		Person	
Number assisted:	Total	Hispanic	Total	Hispanic	Total	Hispanic	Total	Hispanic
White:	0	0	0	0	0	0	781	0
Black/African American:	0	0	0	0	0	0	0	0
Asian:	0	0	0	0	0	0	8	0
American Indian/Alaskan Native:	0	0	0	0	0	0	0	0
Native Hawaiian/Other Pacific Islander:	0	0	0	0	0	0	0	0
American Indian/Alaskan Native & White:	0	0	0	0	0	0	0	0
Asian White:	0	0	0	0	0	0	0	0
Black/African American & White:	0	0	0	0	0	0	0	0
American Indian/Alaskan Native & Black/African American:	0	0	0	0	0	0	0	0
Other multi-racial:	0	0	0	0	0	0	33	0
Asian/Pacific Islander:	0	0	0	0	0	0	0	0

WORNALD LAND DEVELOPMUS		U.S. Department of Housing and Urban Development Office of Community Planning and Development Integrated Disbursement and Information System CDBG Activity Summary Report (GPR) for Program Year 2021 ESSEX COUNTY									
Hispanic:				0	0	0	0	0	0	0	0
Total:				0	0	0	0	0	0	822	0
Female-headed Househo	olds:			0		0		0			
Income Category:	Owner	Renter	Total	Person							
Extremely Low	0	0	0	0							
Low Mod	0	0	0	822							
Moderate	0	0	0	0							
Non Low Moderate	0	0	0	0							
Total	0	0	0	822							
Percent Low/Mod				100.0%							
Annual Accomplishments	5										
Years Accomp	lishment Na	rrative									# Benefitting

SO ARTMENTO,	+ HOUSING LANS	U.S. Department of Housing and Urban Development Date: Office of Community Planning and Development Time: Integrated Disbursement and Information System Page: CDBG Activity Summary Report (GPR) for Program Year 2021 ESSEX COUNTY											
GM Year:	2020												
Project:	0015 - Nutley - En	twistle Street Reco	onstruction and Resurfacir	ng									
DIS Activity:	2740 - Nutley-Entv	10 - Nutley-Entwistle Ave. Reconstruction & Resurfacing PY20											
Status: .ocation:	Completed 3/25/20 1 Kennedy Dr Nu	itley, NJ 07110-27		Objective: Outcome: Matrix Code:	Create suitable living Availability/accessibil Sidewalks (03L)	tional Objective: LMA							
ctivity to pre	event, prepare for, an g Date:	02/09/2022	onavirus: No										
escription:													
	n & roadway resurfacir milling and paving and												
	Fund Type	Grant Year	Grant	Fu	inded Amount	Drawn In Program Year	Drawn Thru Program Year						
CDBG	EN	2019	B19UC340101		\$153,873.82	\$153,873.82	\$153,873.82						
0000	Total	2020	B20UC340101		\$3,140.28	\$3,140.28	\$3,140.28						
Total					\$157,014.10	\$157,014.10	\$157,014.10						

People (General) : 1,000 Total Population in Service Area: 370 Census Tract Percent Low / Mod: 52.70

Annual Accomplishments

Years	Accomplishment Narrative	# Benefitting
0000		

2022

ST AB CRARTMENT OR ST AB CRARTME	CDBG Activity Summary Rep	Planning and E ent and Inform	Development nation System		10-Aug-2022 21:11 139
PGM Year:	2020				
Project:	0005 - Maplewood ADA-Compliant Curb Cuts				
IDIS Activity:	2741 - Maplewood-ADA Compliant Curb Cuts Various Sidewalk	s PY20			
Status: Location:	Completed 5/31/2022 12:00:00 AM 574 Valley St Maplewood, NJ 07040-2669	Objective: Outcome: Matrix Code:	Create suitable living environments Availability/accessibility Street Improvements (03K)	National Objective:	LMC
Activity to prev	ent, prepare for, and respond to Coronavirus: No				

F

02/09/2022

Initial Funding Date:

Description:

ADA Compliant Curb Cut improvements various sidewalks

Financing

	Fund Type	Grant Year	Grant	Funded Amount	Drawn In Program Year	Drawn Thru Program Year
CDBG	EN	2020	B20UC340101	\$214,292.00	\$214,292.00	\$214,292.00
Total	Total			\$214,292.00	\$214,292.00	\$214,292.00

Proposed Accomplishments

People (General): 8,500

	C)wner	Renter		Total		Person	
lumber assisted:	Total	Hispanic	Total	Hispanic	Total	Hispanic	Total	Hispanic
White:	0	0	0	0	0	0	1,821	128
Black/African American:	0	0	0	0	0	0	954	0
Asian:	0	0	0	0	0	0	68	0
American Indian/Alaskan Native:	0	0	0	0	0	0	0	0
Native Hawaiian/Other Pacific Islander:	0	0	0	0	0	0	0	0
American Indian/Alaskan Native & White:	0	0	0	0	0	0	0	0
Asian White:	0	0	0	0	0	0	0	0
Black/African American & White:	0	0	0	0	0	0	0	0
American Indian/Alaskan Native & Black/African American:	0	0	0	0	0	0	0	0
Other multi-racial:	0	0	0	0	0	0	186	0
Asian/Pacific Islander:	0	0	0	0	0	0	0	0
Hispanic:	0	0	0	0	0	0	0	0
Total:	0	0	0	0	0	0	3,029	128

ST AND LAS AND DEVELOPMENT OF HOUSING LAS	Integrated Disbursement and Information System CDBG Activity Summary Report (GPR) for Program Year 2021							
Female-headed Househ	olds:			0	0	0		
Income Category:	Owner	Renter	Total	Person				
Extremely Low	0	0	0	0				
Low Mod	0	0	0	3,029				
Moderate	0	0	0	0				
Non Low Moderate	0	0	0	0				

Non Low Moderate	0	0	0	0
Total	0	0	0	3,029
Percent Low/Mod				100.0%
Annual Accomplishments				

Years Accomplishment Narrative

2022

Benefitting

OSP ARTMENTOR	U.S. Department of Hou Office of Community Integrated Disbursem CDBG Activity Summary Rep ESSE		10-Aug-2022 21:11 141		
PGM Year: Project:	2019 0019 - Roseland - ADA Ramp at First Aid Building				
IDIS Activity:	2743 - Roseland - ADA Ramp at First Aid Building PY19				
Status: Location:	Completed 5/13/2022 12:00:00 AM 300A Eagle Rock Ave Roseland, NJ 07068-1719	Objective: Outcome: Matrix Code:	Create suitable living environments Availability/accessibility Neighborhood Facilities (03E)	National Objective:	LMC
Activity to prov	ont propare for and respond to Coronavirus: No				

02/14/2022

Initial Funding Date:

Description:

This activity entails installing a new ADA compliant concrete access ramp to the main entry to the Roseland Volunteer First Aid Building. Approximately 5819 persons & 2415 households will benefit from this activity.

Financing

	Fund Type	Grant Year	Grant	Funded Amount	Drawn In Program Year	Drawn Thru Program Year
CDBC		2019	B19UC340101	\$27,241.76	\$27,241.76	\$27,241.76
CDBG	CDBG EN	2020	B20UC340101	\$22,758.24	\$22,758.24	\$22,758.24
Total	Total			\$50,000.00	\$50,000.00	\$50,000.00

Proposed Accomplishments

Public Facilities : 5,819

Number essisted	C	Owner	Renter		Total		Person	
Number assisted:	Total	Hispanic	Total	Hispanic	Total	Hispanic	Total	Hispanic
White:	0	0	0	0	0	0	477	6
Black/African American:	0	0	0	0	0	0	0	0
Asian:	0	0	0	0	0	0	36	0
American Indian/Alaskan Native:	0	0	0	0	0	0	0	0
Native Hawaiian/Other Pacific Islander:	0	0	0	0	0	0	0	0
American Indian/Alaskan Native & White:	0	0	0	0	0	0	0	0
Asian White:	0	0	0	0	0	0	0	0
Black/African American & White:	0	0	0	0	0	0	0	0
American Indian/Alaskan Native & Black/African American:	0	0	0	0	0	0	0	0
Other multi-racial:	0	0	0	0	0	0	0	0
Asian/Pacific Islander:	0	0	0	0	0	0	0	0

O STI AND LINBAR DEVELOPMENT		U.S. Department of Housing and Urban Development Office of Community Planning and Development Integrated Disbursement and Information System CDBG Activity Summary Report (GPR) for Program Year 2021 ESSEX COUNTY									Date: 10-Aug-2022 Time: 21:11 Page: 142
Hispanic:				0	0	0	0	0	0	0	0
Total:				0	0	0	0	0	0	513	6
Female-headed Househo	lds:			0		0		0			
Income Category:	Owner	Renter	Total	Person							
Extremely Low	0	0	0	0							
Low Mod	0	0	0	0							
Moderate	0	0	0	513							
Non Low Moderate	0	0	0	0							
Total	0	0	0	513							
Percent Low/Mod				100.0%							
Annual Accomplishments											
Years Accompl	ishment Na	rrative									# Benefitting

2019

ST AB AN DEVELO	CDBG Activity Summary Rep	Planning and [ent and Inform	Development ation System		10-Aug-2022 21:11 143
PGM Year:	2020				
Project:	0002 - Cedar Grove - ADA Ramp Improvements				
IDIS Activity:	2748 - PY20 Cedar Grove ADA Ramp Improvements				
Status: Location:	Completed 5/11/2022 12:00:00 AM 525 Pompton Ave Cedar Grove, NJ 07009-1700	Objective: Outcome: Matrix Code:	Create suitable living environments Availability/accessibility Street Improvements (03K)	National Objective:	LMC

Activity to prevent, prepare for, and respond to Coronavirus: No

03/03/2022

Initial Funding Date:

Description:

This activity entails constructing ADA Ramps that will eliminate barriers and comply with current standards

Financing

	Fund Type	Grant Year	Grant	Funded Amount	Drawn In Program Year	Drawn Thru Program Year
CDBG	EN	2020	B20UC340101	\$51,862.00	\$51,862.00	\$51,862.00
Total	Total			\$51,862.00	\$51,862.00	\$51,862.00

Proposed Accomplishments

People (General): 445

Actual Accomplishments

	C	Owner	Rent	ter	Total		Person	
Number assisted:	Total	Hispanic	Total	Hispanic	Total	Hispanic	Total	Hispanic
White:	0	0	0	0	0	0	624	14
Black/African American:	0	0	0	0	0	0	14	0
Asian:	0	0	0	0	0	0	33	0
American Indian/Alaskan Native:	0	0	0	0	0	0	10	0
Native Hawaiian/Other Pacific Islander:	0	0	0	0	0	0	16	0
American Indian/Alaskan Native & White:	0	0	0	0	0	0	0	0
Asian White:	0	0	0	0	0	0	0	0
Black/African American & White:	0	0	0	0	0	0	0	0
American Indian/Alaskan Native & Black/African American:	0	0	0	0	0	0	0	0
Other multi-racial:	0	0	0	0	0	0	0	0
Asian/Pacific Islander:	0	0	0	0	0	0	0	0
Hispanic:	0	0	0	0	0	0	0	0
Total:	0	0	0	0	0	0	697	14

.

STAND UNBAN DEVELOPMENT		С	U.S. Dep Office Integra DBG Activity	Date: 10-Aug-2022 Time: 21:11 Page: 144			
Female-headed Househ	nolds:			0	0	0	
Income Category:	Owner	Renter	Total	Person			
Extremely Low	0	0	0	0			
Low Mod	0	0	0	0			
Moderate	0	0	0	697			

Low Mod	0	0	0	0
Moderate	0	0	0	697
Non Low Moderate	0	0	0	0
Total	0	0	0	697
Percent Low/Mod				100.0%
Annual Accomplishments				

Years Accomplishment Narrative

2020

Benefitting

.

CON ANT MENT OF	CDBG Activity Summary Repo	Planning and E ent and Inform	Development ation System		10-Aug-2022 21:11 145
PGM Year: Project:	2020 0004 - Glen Ridge - ADA Ramps Midland Ave.				
IDIS Activity:	2749 - Glen Ridge - ADA Street Ramp Improvement Midland Ave	e. PY20			
Status: Location:	Completed 3/29/2022 12:00:00 AM 825 Bloomfield Ave Glen Ridge, NJ 07028-1333	Objective: Outcome: Matrix Code:	Create suitable living environments Availability/accessibility Sidewalks (03L)	National Objective:	LMC

Activity to prevent, prepare for, and respond to Coronavirus: No

Initial Funding Date:

Description:

This Activity entails installation of ADA curb ramps at various intersections

03/25/2022

Financing

	Fund Type	Grant Year	Grant	Funded Amount	Drawn In Program Year	Drawn Thru Program Year
CDBG	EN	2020	B20UC340101	\$38,763.00	\$38,763.00	\$38,763.00
Total	Total			\$38,763.00	\$38,763.00	\$38,763.00

Proposed Accomplishments

People (General): 620

Actual Accomplishments

- 	C	Owner	Rent	ter	Total		Person	
Number assisted:	Total	Hispanic	Total	Hispanic	Total	Hispanic	Total	Hispanic
White:	0	0	0	0	0	0	580	0
Black/African American:	0	0	0	0	0	0	20	0
Asian:	0	0	0	0	0	0	20	0
American Indian/Alaskan Native:	0	0	0	0	0	0	0	0
Native Hawaiian/Other Pacific Islander:	0	0	0	0	0	0	0	0
American Indian/Alaskan Native & White:	0	0	0	0	0	0	0	0
Asian White:	0	0	0	0	0	0	0	0
Black/African American & White:	0	0	0	0	0	0	0	0
American Indian/Alaskan Native & Black/African American:	0	0	0	0	0	0	0	0
Other multi-racial:	0	0	0	0	0	0	0	0
Asian/Pacific Islander:	0	0	0	0	0	0	0	0
Hispanic:	0	0	0	0	0	0	0	0
Total:	0	0	0	0	0	0	620	0

ST AND L'A BAN DEVELORM		Date: 10-Aug-2022 Time: 21:11 Page: 146					
Female-headed Househ	olds:			0	0	0	
Income Category:	Owner	Renter	Total	Person			
Extremely Low	0	0	0	0			
Low Mod	0	0	0	620			
Moderate	0	0	0	0			
Non Low Moderate	0	0	0	0			
Total	0	0	0	620			
Percent Low/Mod				100.0%			

Annual Accomplishments

Years Accomplishment Narrative

2022

Benefitting

.

OST AND EVELC	CDBG Activity Summary Re	ey Planning and E ment and Inform	Development nation System		10-Aug-2022 21:11 147
PGM Year: Project:	2020 0049 - Orange-Senior Transportation Mini Bus				
IDIS Activity:	2750 - PY20 Orange - Senior Transportation Bus				
Status: Location:	Completed 5/31/2022 12:00:00 AM 29 N Day St Orange, NJ 07050-3608	Objective: Outcome: Matrix Code:	Create suitable living environments Availability/accessibility Senior Services (05A)	National Objective:	LMC

Activity to prevent, prepare for, and respond to Coronavirus: No

Initial Funding Date:

Description:

This activity entails the purchase of an ADA Accessible Senior transportation $\ensuremath{\mathsf{Bus.}}$ will

05/16/2022

Financing

		Fund Type	Grant Year	Grant	Funded Amount	Drawn In Program Year	Drawn Thru Program Year
С	DBG	EN	2020	B20UC340101	\$70,000.00	\$70,000.00	\$70,000.00
Т	otal	Total			\$70,000.00	\$70,000.00	\$70,000.00

Proposed Accomplishments

People (General): 4,989

Actual Accomplishments

	C	Owner	Renter		Total		Person	
Number assisted:	Total	Hispanic	Total	Hispanic	Total	Hispanic	Total	Hispanic
White:	0	0	0	0	0	0	1,182	259
Black/African American:	0	0	0	0	0	0	5,671	410
Asian:	0	0	0	0	0	0	51	39
American Indian/Alaskan Native:	0	0	0	0	0	0	0	0
Native Hawaiian/Other Pacific Islander:	0	0	0	0	0	0	0	0
American Indian/Alaskan Native & White:	0	0	0	0	0	0	8	0
Asian White:	0	0	0	0	0	0	0	0
Black/African American & White:	0	0	0	0	0	0	0	0
American Indian/Alaskan Native & Black/African American:	0	0	0	0	0	0	0	0
Other multi-racial:	0	0	0	0	0	0	628	272
Asian/Pacific Islander:	0	0	0	0	0	0	0	0
Hispanic:	0	0	0	0	0	0	0	0

.

STAND LABOR DEVELOPMENT		U.S. Department of Housing and Urban Development Office of Community Planning and Development Integrated Disbursement and Information System CDBG Activity Summary Report (GPR) for Program Year 2021 ESSEX COUNTY								Date: 10-Aug-2022 Time: 21:11 Page: 148	
Total:				0	0	0	0	0	0	7,540	980
Female-headed Househ	olds:			0		0		0			
Income Category:	Owner	Renter	Total	Person							
Extremely Low	0	0	0	3,770							
Low Mod	0	0	0	3,770							
Moderate	0	0	0	0							
Non Low Moderate	0	0	0	0							
Total	0	0	0	7,540							
Percent Low/Mod				100.0%							
Annual Accomplishment	s										
Years Accomp	olishment Na	rrative									# Benefitting

2020

ST AB CAR AN DEVEL	CDBG Activity Summary Re	Planning and Inform	Development nation System		10-Aug-2022 21:11 149				
PGM Year:	2019								
Project:	ect: 0026 - West Orange - Roadway Reconstruction Watchung Avenue								
IDIS Activity:	2751 - PY19 West Orange - Roadway Reconstruction Watchur	ng Ave.							
Status: Location:	Completed 5/25/2022 12:00:00 AM 66 Main St West Orange, NJ 07052-5404	Objective: Outcome: Matrix Code:	Create suitable living environments Sustainability Street Improvements (03K)	National Objective:	LMA				
Activity to prev	ent, prepare for, and respond to Coronavirus: No								
Initial Funding Description:	Date: 05/16/2022								

This project encompasses activities that replace, rehabilitate or reconstruct streets, sewers, drainage systems, roads, curbs & sidewalks.

Financing

	Fund Type	Grant Year	Grant	Funded Amount	Drawn In Program Year	Drawn Thru Program Year
CDBG	EN	2020	B20UC340101	\$164,415.79	\$164,415.79	\$164,415.79
Total	Total			\$164,415.79	\$164,415.79	\$164,415.79

Proposed Accomplishments

People (General): 700 Total Population in Service Area: 1,265 Census Tract Percent Low / Mod: 55.34

Annual Accomplishments

Years	Accomplishment Narrative	# Benefitting
2019		



U.S. Department of Housing and Urban Development Office of Community Planning and Development Integrated Disbursement and Information System CDBG Activity Summary Report (GPR) for Program Year 2021 ESSEX COUNTY Date:10-Aug-2022Time:21:11Page:150

Total Funded Amount:	\$58,862,406.06
Total Drawn Thru Program Year:	\$54,199,890.61
Total Drawn In Program Year:	\$2,661,762.76



CAPER Aggregator 2.0

Uses data only from CAPER's submitted to HUD. Aggregates data from multiple CAPERs by selected criteria (project type and/or specific question).

If you attempt to pull an entire CAPER, especially aggregating over many ESGs, you may have to wait several minutes for the result. Use the "Email me" button to run the report and email you the results when it's complete. You can navigate to other pages in Sage while that's running.

"Year" means the year of the start date for the submission.

Report criteria Year 2021 ~ **Recipient - ESG Grant** Selected: ESG: Essex County - NJ Search this list: (1 selected) ESG: Essex County - NJ TIP: Hold down the CTRL key on the keyboard and click with the mouse in order to select more than one Recipient - ESG Grant. **CAPER** Project Type (all) TIP: Hold down the CTRL Day Shelter key on the keyboard and **Emergency Shelter** Homelessness Prevention click with the mouse in PH - Rapid Re-Housing order to select more than Street Outreach one choice. Transitional Housing - archived -Coordinated Assessment Services Only

Viiew report as 🛛

● Aggregate / summary ○ Details / data ○ Both aggregate and details

Q05a:: Report Vallidations Table

Total Number of Persons Served	1649
Number of Adults (Age 18 or Over)	1117
Number of Children (Under Age 18)	530
Number of Persons with Unknown Age	2
Number of Leavers	1016
Number of Adult Leavers	658
Number of Adult and Head of Household Leavers	659
Number of Stayers	633
Number of Adult Stayers	459
Number of Veterans	33
Number of Chronically Homeless Persons	110
Number of Youth Under Age 25	312
Number of Parenting Youth Under Age 25 with Children	63
Number of Adult Heads of Household	1023

Number of Child and Unknown-Age Heads of Household	4
--	---

Heads of Households and Adult Stayers in the Project 365 Days or More 97

Q07a: Number of Persons Served

	Total	Witthoutt Chilldren	With Children and Adults	Wiith Omly Chiildren	Unknown Household Type
Adults	1121	765	356		0
Children	530		521	9	0
Client Doesn't Know/ Client Refused	0	0	0	0	0
Data Not Collected	2	0	0	0	2
Total	1653	765	877	9	2
For PSH & RRH – the total persons served who moved into housing	1393	540	850	3	0

Q08a:: Households Served

	Total	Wiithout Chiildren	With Children and Adults	Wiith Omly Chilldren	Umknown Household Type
Total Households	1031	711	316	2	2
For PSH & RRH – the total households served who moved into housing	39	20	19	0	0

Q10d: Gender by Age Ramges

	Total	Under Age 18	Age 18-24	Age 25-61	Age 62 amd ower	Client Doesn't Know/ Client Refused	Data Not Collected
Male	716	274	137	259	45	0	1
Female	916	254	193	437	31	0	1
No Single Gender	6	2	3	1	0	0	0
Questioning	0	0		0	0	0	0
Transgender	7	0	3	4	0	0	0
Client Doesn't Know/Client Refused	1	0	0	1	0	0	0
Data Not Collected	7	0	0	6	1	0	0
Total	1653	530	336	708	77	0	2

Trans Female (MTF or Male to

Female) 📞

Trans Male (FTM or Female to

Male) 🕓

O Effective 10/1/2021, this table contains a consolidated Transgender row which includes the sum of data from the previously separate Transgender rows, tagged with G.

Q11: Age

Total Without Children With Children and Adults With Only Children Unknown Household Type

Under 5	269	0	263	6	0
5 - 12	184	0	182	2	0
13 - 17	77	0	76	1	0
18 - 24	336	245	91	0	0
25 - 34	276	126	150	0	0
35 - 44	179	104	75	0	0
45 - 54	139	111	28	0	0
55 - 61	114	105	9	0	0
62+	77	74	3	0	0
Client Doesn't Know/Client Refused	0	0	0	0	0
Data Not Collected	2	0	0	0	2
Total	1653	765	877	9	2

Q12a: Race

	Total	Witthout Chilldren	Witth Chilldren and Adultts	Witth Only Chilldren	Unknown Household Type
White	279	166	111	2	0
Black, African American, or African	1267	530	729	7	1
Asian or Asian American	7	7	0	0	0
American Indian, Alaska Native, or Indigenous	25	9	16	0	0
Native Hawaiian or Pacific Islander	7	7	0	0	0
Multiple Races	40	26	14	0	0
Client Doesn't Know/Client Refused	10	4	6	0	0
Data Not Collected	18	16	1	0	1
Total	1653	765	877	9	2

Q12b: Ethnicity

	Total	Without Children	Witth Chilldren and Adults	Witth Only Children	Umknown Household Type
Non-Hispanic/Non-Latin(a)(o)(x)	1292	575	706	9	2
Hispanic/Latin(a)(o)(x)	312	145	167	0	0
Client Doesn't Know/Client Refused	6	5	1	0	0
Data Not Collected	43	40	3	0	0
Total	1653	765	877	9	2

Q13a1: Physical and Mental Health Conditions at Entry

	Total Persons	Wiithout Chiildren	Adults in HH with Children & Adults	Chilldren in HH with Chilldren & Adults	With Chilldren and Adults C	Witth Onlly Chiildren	Unknown Household Type
Mental Health Disorder	260	212	40	6		1	1
Alcohol Use Disorder	29	27	2	0		0	0
Drug Use Disorder	66	54	11	0		1	0
Both Alcohol Use and Drug Use Disorders	41	36	4	0		0	1
Chronic Health Condition	108	90	16	2		0	0
HIV/AIDS	17	13	4	0		0	0
Developmental Disability	91	54	8	28		0	1
Physical Disability	87	73	7	6		0	1

C The "With Children and Adults" column is retired as of 10/1/2019 and replaced with the columns "Adults in HH with Children & Adults" and "Children in HH with Children & Jults".

Q13b1: Physical and Mental Health Conditions at Exit

	Total Persons	Wiithout Chiildren	Adults in HH with Children & Adults	Chilldren in HH with Chilldren & Adults	Witth Chilldren and Adults ©	Wiith Only Chilldren	Umknown Household Type
Mental Health Disorder	150	122	22	6		0	0
Alcohol Use Disorder	14	14	0	0		0	0
Drug Use Disorder	33	25	8	0		0	0
Both Alcohol Use and Drug Use Disorders	12	10	2	0		0	0
Chronic Health Condition	49	38	9	2		0	0
HIV/AIDS	7	4	3	0		0	0
Developmental Disability	56	30	3	23		0	0
Physical Disability	35	28	4	3		0	0

C The "With Children and Adults" column is retired as of 10/1/2019 and replaced with the columns "Adults in HH with Children & Adults" and "Children in HH with Children & Adults".

Q14a:: Domestiic Violence Hiistory

	Total	Wiithout Chilldren	Wiith Chilldren and Adults	With Only Children	Unknown Household Type
Yes	112	75	37	0	0
No	931	611	317	2	1
Client Doesn't Know/Client Refused	6	5	1	0	0
Data Not Collected	76	74	1	0	1
Total	1125	765	356	2	2

Q14b: Persons Fleeing Domestic Violence

	Total	Wiithout Chilldren	Wiith Chilldren and Adults	Wiith Omly Chiildrem	Unknown Household Type
Yes	25	12	13	0	0
No	76	52	24	0	0
Client Doesn't Know/Client Refused	0	0	0	0	0
Data Not Collected	11	11	0	0	0
Total	112	75	37	0	0

Q25a:: Number of Veterams

	Total	Wiithout Chilldren	With Children and Adults	Unknown Household Type
	-			
Chronically Homeless Veteran	1	1	0	0
Non-Chronically Homeless Veteran	32	30	2	0
Not a Veteran	1073	719	354	0
Client Doesn't Know/Client Refused	1	1	0	0
Data Not Collected	14	14	0	0
Total	1121	765	356	0

Q26b: Number of Chronically Homeless Persons by Household

	Total	Witthout Chilldren	With Chilldren and Adults	Wiith Only Chilldren	Unknown Household Type
Chronically Homeless	110	74	35	0	1
Not Chronically Homeless	1520	671	842	6	1
Client Doesn't Know/Client Refused	0	0	0	0	0
Data Not Collected	0	0	0	0	0
Total	1653	765	877	9	2



CAPER Aggregator 2.0

Uses data only from CAPER's submitted to HUD. Aggregates data from multiple CAPERs by selected criteria (project type and/or specific question).

If you attempt to pull an entire CAPER, especially aggregating over many ESGs, you may have to wait several minutes for the result. Use the "Email me" button to run the report and email you the results when it's complete. You can navigate to other pages in Sage while that's running.

"Year" means the year of the start date for the submission.

Report criteria Year 2021 ~ **Recipient - ESG Grant** Selected: ESG: Essex County - NJ Search this list: (1 selected) ESG: Essex County - NJ TIP: Hold down the CTRL key on the keyboard and click with the mouse in order to select more than one Recipient - ESG Grant. **CAPER** Project Type (all) TIP: Hold down the CTRL Day Shelter key on the keyboard and **Emergency Shelter** Homelessness Prevention click with the mouse in PH - Rapid Re-Housing order to select more than Street Outreach one choice. **Transitional Housing** - archived -Coordinated Assessment Services Only

Q05a:: Report Vallidations Table

Total Number of Persons Served	7
Number of Adults (Age 18 or Over)	7
Number of Children (Under Age 18)	0
Number of Persons with Unknown Age	0
Number of Leavers	0
Number of Adult Leavers	0
Number of Adult and Head of Household Leavers	0
Number of Stayers	7
Number of Adult Stayers	7
Number of Veterans	0
Number of Chronically Homeless Persons	0
Number of Youth Under Age 25	0
Number of Parenting Youth Under Age 25 with Children	0
Number of Adult Heads of Household	5

Heads of Households and Adult Stayers in the Project 365 Days or More 2

Q07a:: Number of Persons Served

	Total	Witthout Chiildren	With Children and Adults	Wiith Omly Chiildren	Unknown Household Type
Adults	7	7	0		0
Children	0		0	0	0
Client Doesn't Know/ Client Refused	0	0	0	0	0
Data Not Collected	0	0	0	0	0
Total	7	7	0	0	0
For PSH & RRH – the total persons served who moved into housing	0	0	0	0	0

Q08a:: Households Served

	Total	Wiithout Chiildren	With Chilldren and Adults	Witth Only Chilldren	Unknown Household Type
Total Households	5	5	0	0	0
For PSH & RRH – the total households served who moved into housing	0	0	0	0	0

Q10d:: Gender by Age Ramges

	Total	Under Age 18	Age 18-24	Age 25-61	Age 62 and over	Client Doesn't Know/ Client Refused	Data Not Collected
Male	4	0	0	3	1	0	0
Female	3	0	1	2	0	0	0
No Single Gender	0	0	0	0	0	0	0
Questioning	0	0		0	0	0	0
Transgender	0	0	0	0	0	0	0
Client Doesn't Know/Client Refused	0	0	0	0	0	0	0
Data Not Collected	0	0	0	0	0	0	0
Total	7	0	1	5	1	0	0

Trans Female (MTF or Male to Female) &

Trans Male (FTM or Female to

Male) 🕓

O Effective 10/1/2021, this table contains a consolidated Transgender row which includes the sum of data from the previously separate Transgender rows, tagged with G.

Q11: Age

Total Without Children With Children and Adults With Only Children Unknown Household Type

Under 5	0	0	0	0	0
5 - 12	0	0	0	0	0
13 - 17	0	0	0	0	0
18 - 24	1	1	0	0	0
25 - 34	0	0	0	0	0
35 - 44	3	3	0	0	0
45 - 54	1	1	0	0	0
55 - 61	1	1	0	0	0
62+	1	1	0	0	0
Client Doesn't Know/Client Refused	0	0	0	0	0
Data Not Collected	0	0	0	0	0
Total	7	7	0	0	0

Q12a: Race

	Total	Witthout Chilldren	With Chilldren and Adults	Witth Only Children	Unknown Household Type
White	0	0	0	0	0
Black, African American, or African	6	6	0	0	0
Asian or Asian American	0	0	0	0	0
American Indian, Alaska Native, or Indigenous	0	0	0	0	0
Native Hawaiian or Pacific Islander	0	0	0	0	0
Multiple Races	0	0	0	0	0
Client Doesn't Know/Client Refused	1	1	0	0	0
Data Not Collected	0	0	0	0	0
Total	7	7	0	0	0

Q12b: Ethnicity

	Total	Wiithout Chilldren	Witth Chilldren and Adults	Witth Only Chilldren	Unknown Household Type
Non-Hispanic/Non-Latin(a)(o)(x)	6	6	0	0	0
Hispanic/Latin(a)(o)(x)	1	1	0	0	0
Client Doesn't Know/Client Refused	0	0	0	0	0
Data Not Collected	0	0	0	0	0
Total	7	7	0	0	0

Q13a1: Physical and Mental Health Conditions at Entry

	Total Persons	Wiithout Chiildren	Adults im HH with Children & Adults	Chilldren in HH with Chilldren & Adults	With Chilldren and Adults C	Wiith Omly Chilldren	Umknown Household Type
Mental Health Disorder	1	1	0	0		0	0
Alcohol Use Disorder	0	0	0	0		0	0
Drug Use Disorder	0	0	0	0		0	0
Both Alcohol Use and Drug Use Disorders	0	0	0	0		0	0
Chronic Health Condition	1	1	0	0		0	0
HIV/AIDS	0	0	0	0		0	0
Developmental Disability	0	0	0	0		0	0
Physical Disability	0	0	0	0		0	0

C. The "With Children and Adults" column is retired as of 10/1/2019 and replaced with the columns "Adults in HH with Children & Adults" and "Children in HH with Children & Jults".

Q13b1: Physical and Mental Health Conditions at Exit

- 2	Totall Persoms	Wiithout Chiildren	Adults in HH with Children & Adults	Chilldren in HH with Chilldren & Adults	With Chilldren and Adults ©	Witth Onlly Chilldren	Umknown Household Type
Mental Health Disorder	0	0	0	0		0	0
Alcohol Use Disorder	0	0	0	0		0	0
Drug Use Disorder	0	0	0	0		0	0
Both Alcohol Use and Drug Use Disorders	0	0	0	0		0	0
Chronic Health Condition	0	0	0	0		0	0
HIV/AIDS	0	0	0	0		0	0
Developmental Disability	0	0	0	0		0	0
Physical Disability	0	0	0	0		0	0

C The "With Children and Adults" column is retired as of 10/1/2019 and replaced with the columns "Adults in HH with Children & Adults" and "Children in HH with Children & Adults".

Q14a: Domestic Violence History

	Total	Wiithout Chilldren	Wiith Chilldren and Adults	Wiith Only Chilldren	Unknown Household Type
Yes	0	0	0	0	0
No	7	7	0	0	0
Client Doesn't Know/Client Refused	0	0	0	0	0
Data Not Collected	0	0	0	0	0
Total	7	7	0	0	0

Q14b: Persons Fleeing Domestic Violence

	Total	Witthout Children	With Chilldren and Adults	With Only Children	Unknown Household Type
Yes	0	0	0	0	0
No	0	0	0	0	0
Client Doesn't Know/Client Refused	0	0	0	0	0
Data Not Collected	0	0	0	0	0
Total	0	0	0	0	0

Q25a:: Number of Veterams

	Total	Wiithout Chilldren	With Children and Adults	Unknown Household Type
	-			
Chronically Homeless Veteran	0	0	0	0
Non-Chronically Homeless Veteran	0	0	0	0
Not a Veteran	7	7	0	0
Client Doesn't Know/Client Refused	0	0	0	0
Data Not Collected	0	0	0	0
Total	7	7	0	0

Q26b: Number of Chronically Homeless Persons by Household

	Total	Witthout Children	With Chilldren and Adults	With Only Children	Unknown Household Type
Chronically Homeless	0	0	0	0	0
Not Chronically Homeless	6	6	0	0	0
Client Doesn't Know/Client Refused	0	0	0	0	0
Data Not Collected	0	0	0	0	0
Total	7	7	0	0	0



CAPER Aggregator 2.0

Uses data only from CAPER's submitted to HUD. Aggregates data from multiple CAPERs by selected criteria (project type and/or specific question).

If you attempt to pull an entire CAPER, especially aggregating over many ESGs, you may have to wait several minutes for the result. Use the "Email me" button to run the report and email you the results when it's complete. You can navigate to other pages in Sage while that's running.

"Year" means the year of the start date for the submission.

Report criteria Year 2021 ~ **Recipient - ESG Grant** Selected: ESG: Essex County - NJ Search this list: (1 selected) ESG: Essex County - NJ TIP: Hold down the CTRL key on the keyboard and click with the mouse in order to select more than one Recipient - ESG Grant. **CAPER** Project Type (all) TIP: Hold down the CTRL Day Shelter key on the keyboard and **Emergency Shelter** Homelessness Prevention click with the mouse in PH - Rapid Re-Housing order to select more than Street Outreach one choice. **Transitional Housing** - archived -Coordinated Assessment Services Only

View report as 🛛

● Aggregate / summary ○ Details / data ○ Both aggregate and details

Q05a:: Report Vallidations Table

281
233
46
2
45
28
28
236
205
14
8
17
2
220

Heads of Households and Adult Stayers in the Project 365 Days or More 15

Q07a: Number of Persons Served

	Total	Witthout Chilldren	With Children and Adults	Wiith Omly Chiildren	Unknown Household Type
Adults	233	200	33		0
Children	46		42	4	0
Client Doesn't Know/ Client Refused	0	0	0	0	0
Data Not Collected	2	0	0	0	2
Total	281	200	75	4	2
For PSH & RRH – the total persons served who moved into housing	72	24	48	0	0

Q08a: Households Served

	Total	Wiithout Chiildren	With Chilldren and Adults	Witth Only Chilldren	Unknown Household Type
Total Households	222	191	29	0	2
For PSH & RRH – the total households served who moved into housing	39	20	19	0	0

Q10d:: Gender by Age Ramges

	Total	Under Age 18	Age 18-24	Age 25-61	Age 62 and over	Client Doesn't Know/ Client Refused	Data Not Collected
Male	144	23	7	103	10	0	1
Female	127	23	13	83	7	0	1
No Single Gender	1	0	1	0	0	0	0
Questioning	0	0		0	0	0	0
Transgender	2	0	0	2	0	0	0
Client Doesn't Know/Client Refused	0	0	0	0	0	0	0
Data Not Collected	7	0	0	6	1	0	0
Total	281	46	21	194	18	0	2

Trans Female (MTF or Male to

Female) 📞

Trans Male (FTM or Female to

Male) 🕓

O Effective 10/1/2021, this table contains a consolidated Transgender row which includes the sum of data from the previously separate Transgender rows, tagged with G.

Total Without Children With Children and Adults With Only Children Unknown Household Type

Under 5	17	0	15	2	0
5 - 12	13	0	12	1	0
13 - 17	16	0	15	1	0
18 - 24	21	13	8	0	0
25 - 34	66	54	12	0	0
35 - 44	49	40	9	0	0
45 - 54	42	39	3	0	0
55 - 61	37	36	1	0	0
62+	18	18	0	0	0
Client Doesn't Know/Client Refused	0	0	0	0	0
Data Not Collected	2	0	0	0	2
Total	281	200	75	4	2

Q12a: Race

	Total	Wiithout Chiildren	With Chilldren and Adults	Witth Only Children	Unknown Household Type
White	34	34	0	0	0
Black, African American, or African	209	131	73	4	1
Asian or Asian American	0	0	0	0	0
American Indian, Alaska Native, or Indigenous	7	7	0	0	0
Native Hawaiian or Pacific Islander	3	3	0	0	0
Multiple Races	7	6	1	0	0
Client Doesn't Know/Client Refused	3	3	0	0	0
Data Not Collected	18	16	1	0	1
Total	281	200	75	4	2

Q12b: Ethnicity

	Total	Without Children	Wiith Chiildren and Adults	With Only Children	Unknown Household Type
Non-Hispanic/Non-Latin(a)(o)(x)	198	121	71	4	2
Hispanic/Latin(a)(o)(x)	39	35	4	0	0
Client Doesn't Know/Client Refused	4	4	0	0	0
Data Not Collected	40	40	0	0	0
Total	281	200	75	4	2

Q13a1: Physical and Mental Health Conditions at Entry

	Total Persons	Wiithout Chiildren	Adults in HH with Children & Adults	Chilldren in HH with Chilldren & Adults	With Chilldren and Adults C	Witth Only Chiildren	Umknowm Household Type
Mental Health Disorder	40	37	2	0		0	1
Alcohol Use Disorder	5	5	0	0		0	0
Drug Use Disorder	7	7	0	0		0	0
Both Alcohol Use and Drug Use Disorders	6	5	0	0		0	1
Chronic Health Condition	29	28	1	0		0	0
HIV/AIDS	2	2	0	0		0	0
Developmental Disability	22	18	1	2		0	1
Physical Disability	35	34	0	0		0	1

C The "With Children and Adults" column is retired as of 10/1/2019 and replaced with the columns "Adults in HH with Children & Adults" and "Children in HH with Children & Jults".

Q13b1: Physical and Mental Health Conditions at Exit

- 2	Total Persons	Wiitthoutt Chiildren	Adults in HH with Children & Adults	Chilldren in HH with Chilldren & Adults	With Children and Adults ©	Wiith Only Chilldren	Umknowm Household Type
Mental Health Disorder	2	1	1	0		0	0
Alcohol Use Disorder	1	1	0	0		0	0
Drug Use Disorder	0	0	0	0		0	0
Both Alcohol Use and Drug Use Disorders	0	0	0	0		0	0
Chronic Health Condition	0	0	0	0		0	0
HIV/AIDS	0	0	0	0		0	0
Developmental Disability	1	1	0	0		0	0
Physical Disability	1	1	0	0		0	0

C The "With Children and Adults" column is retired as of 10/1/2019 and replaced with the columns "Adults in HH with Children & Adults" and "Children in HH with Children & Adults".

Q14a: Domestic Violence History

	Total	Wiithout Children	With Chilldren and Adults	With Only Children	Unknown Household Type
Yes	19	15	4	0	0
No	146	117	28	0	1
Client Doesn't Know/Client Refused	3	3	0	0	0
Data Not Collected	67	65	1	0	1
Total	235	200	33	0	2

Q14b: Persons Fleeing Domestic Violence

	Total	Wiithout Chilldren	Witth Chilldren and Adults	Wiith Only Children	Unknown Household Type
Yes	3	2	1	0	0
No	5	2	3	0	0
Client Doesn't Know/Client Refused	0	0	0	0	0
Data Not Collected	11	11	0	0	0
Total	19	15	4	0	0

Q25a:: Number of Veterams

	Total	Wiithout Chiildren	With Children and Adults	Unknown Household Type
Chronically Homeless Veteran	0	0	0	0
Non-Chronically Homeless Veteran	14	14	0	0
Not a Veteran	204	171	33	0
Client Doesn't Know/Client Refused	1	1	0	0
Data Not Collected	14	14	0	0
Total	233	200	33	0

Q26b: Number of Chronically Homeless Persons by Household

	Total	Wiithout Children	Witth Chilldren and Adults	Wiith Only Children	Unknown Household Type
Chronically Homeless	8	7	0	0	1
Not Chronically Homeless	268	189	75	3	1
Client Doesn't Know/Client Refused	0	0	0	0	0
Data Not Collected	0	0	0	0	0
Total	281	200	75	4	2



CAPER Aggregator 2.0

Uses data only from CAPER's submitted to HUD. Aggregates data from multiple CAPERs by selected criteria (project type and/or specific question).

If you attempt to pull an entire CAPER, especially aggregating over many ESGs, you may have to wait several minutes for the result. Use the "Email me" button to run the report and email you the results when it's complete. You can navigate to other pages in Sage while that's running.

"Year" means the year of the start date for the submission.

Report criteria Year 2021 ~ **Recipient - ESG Grant** Selected: ESG: Essex County - NJ Search this list: (1 selected) ESG: Essex County - NJ TIP: Hold down the CTRL key on the keyboard and click with the mouse in order to select more than one Recipient - ESG Grant. **CAPER** Project Type (all) TIP: Hold down the CTRL Day Shelter key on the keyboard and **Emergency Shelter** Homelessness Prevention click with the mouse in PH - Rapid Re-Housing order to select more than Street Outreach one choice. **Transitional Housing** - archived -Coordinated Assessment Services Only

View report as 0

O Aggregate / summary ○ Details / data ○ Both aggregate and details

Q05a:: Report Vallidations Table

Total Number of Persons Served	
Number of Adults (Age 18 or Over)	
Number of Children (Under Age 18)	
Number of Persons with Unknown Age	
Number of Leavers	
Number of Adult Leavers	
Number of Adult and Head of Household Leavers	
Number of Stayers	
Number of Adult Stayers	
Number of Veterans	
Number of Chronically Homeless Persons	
Number of Youth Under Age 25	
Number of Parenting Youth Under Age 25 with Children	
Number of Adult Heads of Household	

Number of Child and Unknown-Age Heads of Household	0
--	---

Heads of Households and Adult Stayers in the Project 365 Days or More 12

Q07a: Number of Persons Served

	Total	Witthout Chiildren	With Children and Adults	Wiith Omly Chiildren	Unknown Household Type
Adults	26	26	0		0
Children	0		0	0	0
Client Doesn't Know/ Client Refused	0	0	0	0	0
Data Not Collected	0	0	0	0	0
Total	26	26	0	0	0
For PSH & RRH – the total persons served who moved into housing	0	0	0	0	0

Q08a:: Households Served

	Total	Wiithourt Chiildrem	With Children and Adults	Wiith Only Chilldren	Unknown Household Type
Total Households	26	26	0	0	0
For PSH & RRH – the total households served who moved into housing	0	0	0	0	0

Q10d: Gender by Age Ranges

	Total	Under Age 18	Age 18-24	Age 25-61	Age 62 and over	Client Doesn't Know/ Client Refused	Data Not Collected
Male	23	0	1	16	6	0	0
Female	3	0	0	3	0	0	0
No Single Gender	0	0	0	0	0	0	0
Questioning	0	0		0	0	0	0
Transgender	0	0	0	0	0	0	0
Client Doesn't Know/Client Refused	0	0	0	0	0	0	0
Data Not Collected	0	0	0	0	0	0	0
Total	26	0	1	19	6	0	0

Trans Female (MTF or Male to

Female) 📞

Trans Male (FTM or Female to

Male) 🕓

O Effective 10/1/2021, this table contains a consolidated Transgender row which includes the sum of data from the previously separate Transgender rows, tagged with G.

Q11: Age

Total Without Children With Children and Adults With Only Children Unknown Household Type

Under 5	0	0	0	0	0
5 - 12	0	0	0	0	0
13 - 17	0	0	0	0	0
18 - 24	1	1	0	0	0
25 - 34	2	2	0	0	0
35 - 44	5	5	0	0	0
45 - 54	4	4	0	0	0
55 - 61	8	8	0	0	0
62+	6	6	0	0	0
Client Doesn't Know/Client Refused	0	0	0	0	0
Data Not Collected	0	0	0	0	0
Total	26	26	0	0	0

Q12a: Race

	Total	Witthoutt Chilldren	With Chilldren and Adults	Witth Only Children	Unknown Household Type
White	9	9	0	0	0
Black, African American, or African	16	16	0	0	0
Asian or Asian American	1	1	0	0	0
American Indian, Alaska Native, or Indigenous	0	0	0	0	0
Native Hawaiian or Pacific Islander	0	0	0	0	0
Multiple Races	0	0	0	0	0
Client Doesn't Know/Client Refused	0	0	0	0	0
Data Not Collected	0	0	0	0	0
Total	26	26	0	0	0

Q12b: Ethnicity

	Total	Wiithout Chilldren	With Chilldren and Adults	With Only Children	Unknown Household Type
Non-Hispanic/Non-Latin(a)(o)(x)	24	24	0	0	0
Hispanic/Latin(a)(o)(x)	1	1	0	0	0
Client Doesn't Know/Client Refused	1	1	0	0	0
Data Not Collected	0	0	0	0	0
Total	26	26	0	0	0

Q13a1: Physical and Mental Health Conditions at Entry

	Total Persons	Wiithout Chiildren	Adults in HH with Children & Adults	Chilldren in HH with Chilldren & Adults	Witth Chilldren and Adults C	Wiith Omly Chiildrem	Umknown Household Type
Mental Health Disorder	8	8	0	0		0	0
Alcohol Use Disorder	3	3	0	0		0	0
Drug Use Disorder	1	1	0	0		0	0
Both Alcohol Use and Drug Use Disorders	0	0	0	0		0	0
Chronic Health Condition	1	1	0	0		0	0
HIV/AIDS	0	0	0	0		0	0
Developmental Disability	1	1	0	0		0	0
Physical Disability	4	4	0	0		0	0

C The "With Children and Adults" column is retired as of 10/1/2019 and replaced with the columns "Adults in HH with Children & Adults" and "Children in HH with Children & Jults".

Q13b1: Physical and Mental Health Conditions at Exit

- 2	Total Persoms	Wiithout Chiildren	Adults in HH with Children & Adults	Chilldren in HH with Chilldren & Adults	With Chilldren and Adults C	Wiith Only Chilldren	Umknown Household Type
Mental Health Disorder	1	1	0	0		0	0
Alcohol Use Disorder	1	1	0	0		0	0
Drug Use Disorder	0	0	0	0		0	0
Both Alcohol Use and Drug Use Disorders	0	0	0	0		0	0
Chronic Health Condition	0	0	0	0		0	0
HIV/AIDS	0	0	0	0		0	0
Developmental Disability	0	0	0	0		0	0
Physical Disability	0	0	0	0		0	0

C The "With Children and Adults" column is retired as of 10/1/2019 and replaced with the columns "Adults in HH with Children & Adults" and "Children in HH with Children & Adults".

Q14a:: Domestiic Violence Hiistory

	Total	Wiithout Chilldren	With Chilldren and Adults	With Only Children	Unknown Household Type
Yes	0	0	0	0	0
No	16	16	0	0	0
Client Doesn't Know/Client Refused	1	1	0	0	0
Data Not Collected	9	9	0	0	0
Total	26	26	0	0	0

Q14b: Persons Fleeing Domestic Violence

	Total	Witthout Chilldren	With Chilldren and Adults	Wiith Only Children	Unknown Household Type
Yes	0	0	0	0	0
No	0	0	0	0	0
Client Doesn't Know/Client Refused	0	0	0	0	0
Data Not Collected	0	0	0	0	0
Total	0	0	0	0	0

Q25a:: Number of Veterams

	Total	Wiithout Chilldren	With Children and Adults	Unknown Household Type
Chronically Homeless Veteran	0	0	0	0
Chronically Homeless veterali	0	U	0	0
Non-Chronically Homeless Veteran	2	2	0	0
Not a Veteran	24	24	0	0
Client Doesn't Know/Client Refused	0	0	0	0
Data Not Collected	0	0	0	0
Total	26	26	0	0

Q26b: Number of Chronically Homeless Persons by Household

	Total	Wiithout Chilldren	Wiith Chiildren and Adults	With Only Children	Unknown Household Type
Chronically Homeless	3	3	0	0	0
Not Chronically Homeless	23	23	0	0	0
Client Doesn't Know/Client Refused	0	0	0	0	0
Data Not Collected	0	0	0	0	0
Total	26	26	0	0	0



CAPER Aggregator 2.0

Uses data only from CAPER's submitted to HUD. Aggregates data from multiple CAPERs by selected criteria (project type and/or specific question).

If you attempt to pull an entire CAPER, especially aggregating over many ESGs, you may have to wait several minutes for the result. Use the "Email me" button to run the report and email you the results when it's complete. You can navigate to other pages in Sage while that's running.

"Year" means the year of the start date for the submission.

Report

¥	'ear

Report criteria		
Year	2021 ~	
Recipient - ESG Gramt (1 selected) <i>TIP: Hold down the CTRL</i> <i>key on the keyboard and</i> <i>click with the mouse in</i> <i>order to select more than</i> <i>one Recipient - ESG</i> <i>Grant.</i>	Search this list:	Selected: ESG: Essex County - NJ
CAPER Project Type TIP: Hold down the CTRL key on the keyboard and click with the mouse in order to select more than one choice.	(all) Day Shelter Emergency Shelter Homelessness Prevention PH - Rapid Re-Housing Street Outreach Transitional Housing - archived - Coordinated Assessment Services Only	

Viiew report as 0

● Aggregate / summary ○ Details / data ○ Both aggregate and details

Q05a:: Report Vallidatiions Table

Total Number of Persons Served	1339
Number of Adults (Age 18 or Over)	855
Number of Children (Under Age 18)	484
Number of Persons with Unknown Age	0
Number of Leavers	969
Number of Adult Leavers	628
Number of Adult and Head of Household Leavers	629
Number of Stayers	370
Number of Adult Stayers	227
Number of Veterans	17
Number of Chronically Homeless Persons	99
Number of Youth Under Age 25	294
Number of Parenting Youth Under Age 25 with Children	61
Number of Adult Heads of Household	776
Number of Child and Unknown-Age Heads of Household	2
leads of Households and Adult Stayers in the Project 365 Days or More	68

Q07a:: Number of Persons Served

	Total	Wiitthoutt Chiilldræn	Witth Chilldren and Adults	Wiitth Omlly Chiilldrem	Wmkmowm Household Type
Adults	855	532	323		0
Children	484		479	5	0
Client Doesn't Know/ Client Refused	0	0	0	0	0
Data Not Collected	0	0	0	0	0
Total	1339	532	802	5	0
For PSH & RRH – the total persons served who moved into housing	1321	516	802	3	0

Q08a:: Households Served

	Totall	Wiitthoutt Cthiildrem	Wiitth Chiildrem amd Adullts	Wiitth Omly Cthiilldirem	Umkmow/n Household Type
Total Households	778	489	287	2	0
For PSH & RRH – the total households served who moved into housing	0	0	0	0	0

Q10d:: Gemder by Age Ranges

Male 545 251 129 137 28 0 0 Female 783 231 179 349 24 0 0 No Single Gender 5 2 2 1 0 0 0		Total Umder 18	Age Age 18-24	Age 25-61	Age 62 amd over	Cliventt Doesmi't Known// Cliventt Reflused	Datta Nott Collected
	Male	545 251	129	137	28	0	0
No Single Gender 5 2 2 1 0 0 0	Female	783 231	179	349	24	0	0
	No Single Gender	5 2	2	1	0	0	0
Questioning 0 <th< th=""><th>Questioning</th><th>0 0</th><th></th><th>0</th><th>0</th><th>0</th><th>0</th></th<>	Questioning	0 0		0	0	0	0
Transgender 5 0 3 2 0 0 0	Transgender	5 0	3	2	0	0	0
Client Doesn't Know/Client Refused 1 0 0 1 0	Client Doesn't Know/Client Refused	1 0	0	1	0	0	0
Data Not Collected 0	Data Not Collected	0 0	0	0	0	0	0
Total 1339 484 313 490 52 0 0	Total	1339 484	313	490	52	0	0

Trans Female (MTF or Male to Female) 🕓

Trans Male (FTM or Female to

Male) 📞

• Effective 10/1/2021, this table contains a consoliidated Transgender row which includes the sum of data from the previously separate Transgender rows, tagged with G.

Q11: Age					
	Tottall	Wiitthoutt Chiildrem	Witth Chiildren and Adultts	Witth Omly Chilldrem	Umknown Household Type
Under 5	252	0	248	4	0
5 - 12	171	0	170	1	0
13 - 17	61	0	61	0	0
18 - 24	313	230	83	0	0
25 - 34	208	70	138	0	0
35 - 44	122	56	66	0	0
45 - 54	92	67	25	0	0
55 - 61	68	60	8	0	0
62+	52	49	3	0	0
Client Doesn't Know/Client Refused	0	0	0	0	0
Data Not Collected	0	0	0	0	0
Total	1339	532	802	5	0

Q112a:: Race

	Total	Witthoutt Chiilldrem	Witth Chilldren and Adults	Wiitth Omlly Cthiildrem	Umknown Household Type
White	236	123	111	2	0
Black, African American, or African	1036	377	656	3	0
Asian or Asian American	6	6	0	0	0
American Indian, Alaska Native, or Indigenous	18	2	16	0	0
Native Hawaiian or Pacific Islander	4	4	0	0	0
Multiple Races	33	20	13	0	0
Client Doesn't Know/Client Refused	6	0	6	0	0
Data Not Collected	0	0	0	0	0
Total	1339	532	802	5	0

Q12b:: Ethmicity

	Total	Wiitthoutt C'hiilldrem	Wiitth Chiilldren and Adultts	Wiitth Omlly Chiilldrem	Umknown Household Type
Non-Hispanic/Non-Latin(a)(o)(x)	1064	424	635	5	0
Hispanic/Latin(a)(o)(x)	271	108	163	0	0
Client Doesn't Know/Client Refused	1	0	1	0	0
Data Not Collected	3	0	3	0	0
Total	1339	532	802	5	0

Q13a1:: Physical and Mental Health Conditions at Entry

	Totall Persons	Wiitthowt Cthiilldræm	Adulits im HIH witth Chilldren & Adulits	Chiildren im HIH witth Chiildren & Adults	Witth Chilldrem amd Adwltts C	Wiitth Omlly Cthiilldræm	Winkinowin Howsethold Type
Mental Health Disorder	211	166	38	6		1	0
Alcohol Use Disorder	21	19	2	0		0	0
Drug Use Disorder	58	46	11	0		1	0
Both Alcohol Use and Drug Use Disorders	35	31	4	0		0	0
Chronic Health Condition	77	60	15	2		0	0
HIV/AIDS	15	11	4	0		0	0
Developmental Disability	68	35	7	26		0	0
Physical Disability	48	35	7	6		0	0

C The "With Children and Adults" column is retired as of 10/1/2019 and replaced with the columns "Adults in HH with Children & Adults" and "Children in HH with Children & Adults".

Q13b1: Physical and Mental Health Condittions at Exit

- 2	Totall Persoms	Wiitthoutt Cthiilldræm	Adullts im HIH witth Cthilldren & Adullts	Chiildrem im HHH witth Chiildrem & Adults	Wiitth Chiilldrem amd Adwltts C	Wiitth Omlly Chiildrem	Wmlkmowm Howsetholld Type
Mental Health Disorder	147	120	21	6		0	0
Alcohol Use Disorder	12	12	0	0		0	0
Drug Use Disorder	33	25	8	0		0	0
Both Alcohol Use and Drug Use Disorders	12	10	2	0		0	0
Chronic Health Condition	49	38	9	2		0	0
HIV/AIDS	7	4	3	0		0	0
Developmental Disability	55	29	3	23		0	0
Physical Disability	34	27	4	3		0	0

C The "With Children and Adults" column is retired as of 10/1/2019 and replaced with the columns "Adults in HH with Children & Adults" and "Children in HH with Children & Adults".

Q13c1:: Physical and Mental Health Conditions for Stayers

-	Totall Persons	Witthoutt Chilldren	Adwlits im HiH witth Chilldren & Adwlits	Chiildren in HH witth Chiildren & Adultts	Witth Chilldrem amd Adultts ©	Wiitth Omlly Cthiilldræm	Winikimowim Hlouisetholidi Type
Mental Health Disorder	66	51	14	0		1	0
Alcohol Use Disorder	8	6	2	0		0	0
Drug Use Disorder	25	22	2	0		1	0
Both Alcohol Use and Drug Use Disorders	23	21	2	0		0	0
Chronic Health Condition	18	14	4	0		0	0
HIV/AIDS	8	7	1	0		0	0
Developmental Disability	14	5	4	5		0	0
Physical Disability	14	8	3	3		0	0

C The "With Children and Adults" column is retired as of 10/1/2019 and replaced with the columns "Adults in HH with Children & Adults" and "Children in HH with Children & Adults".

Q14a:: Dormestiic Viiollence Hiistory	Total	Wiitthoutt Chiilldren	Witth Chilldren and Adultts	Wiitth Omly Chiildrem	Wmkmowm Housethold Type
Yes	93	60	33	0	0
No	762	471	289	2	0
Client Doesn't Know/Client Refused	2	1	1	0	0
Data Not Collected	0	0	0	0	0
Total	857	532	323	2	0
Q1141b: Persons Fleeiing Domestiic V	<i>Tiollence</i>				
	Total	Wiitthoutt Chiilldrem	Witth Chiildren and Adults	Wiitth Omly Chiildrem	Umkmowm Household Type
Yes	22	10	12	0	0
No	71	50	21	0	0
Client Doesn't Know/Client Refused	0	0	0	0	0
Data Not Collected	0	0	0	0	0
Total	93	60	33	0	0
Chronically Lamalace Vataran	Total	Witthoutt Chhilldren	Witth Chilldren and Adults	Umkmowvm Household	n ⊪}n∰a⊂
Chronically Homeless Veteran	1	1	0	0	
Non-Chronically Homeless Veteran	16	14	2	0	
Not a Veteran	838	517	321	0	
Client Doesn't Know/Client Refused	0	0	0	0	
Data Not Collected	0	0	0	0	
Total	855	532	323	0	
Q26b: Number of Chronically Hom	elless Per	soms by Household			
	Total	Wiitthoutt Chiilldrem	Witth Chiildren and Adults	Witth Omly Chiildrem	Umkmowm Household Type
Chronically Homeless	99	64	35	0	0
	1223	453	767	3	0
Not Chronically Homeless	1223				
Not Chronically Homeless Client Doesn't Know/Client Refused	0	0	0	0	0
•			0 0	0 0	0 0

NOTES FOR ESG RESULTS AND SAGE REPORTS

Regarding a sharp increase in the number of beds available compared to 2020 reflect the need to create more shelter space during the Covid pandemic, including the expansion of certain existing sites and the utilization of hotels/motels. Higher numbers are also attribute din part to better reporting by service providers as well as the longer stays generally required for persons seeking shelter during the pandemic.

Starting with all 2021 CAPER submissions, CR-70 and CR-75 CAPER screen questions are reported in Sage, and not directly into the CAPER report as in past years. CR 65 continues to be reported in Sage and not on the CAPER template.

See attached for reports on ESG activities compiled via the SAGE HMIS reporting system. These reports include an aggregate summary as well as breakdowns for each individual activity. Note that persons served totaled 7 for Homeless prevention, 22 for Street Outreach, 1242 for Emergency Shelter Operations, and 282 for Rapid rehousing.

Comparisons to the numbers reported for PY 2020 indicate that Homeless Prevention activities funded with ESG monies is still low but more than in 2020, the number of persons reported for shelter operations and street outreach by 15% (representing an increase of 181 persons), and persons assisted with Rapid Rehousing jumped significantly from 69 up to 281. As referenced in other sections of this report, Homeless prevention activities through ESG have been tempered by the backlog of tenant – landlord cases. the availability of alternative ERAP funding that can be used to address slate rent payments in an expedient manner, and a reluctance by some landlords to accept late payments because they would prefer to rent their units at prevailing market rates that have measurably increased in the past year.

PROJECT NAME	STREET/NO.	TOWN	# HOME UNITS
Childrens Aid and Family Services	161 Pleasant Valley Way	West Orange	5
HMEC Pine/Washington Streets	Washington St 4	Montclair	9
PL (Project Live) 21 Jeraldo St	Jeraldo 21	Belleville	3
PL 225 Centre St	Centre St 225	Nutley	3
PL 26 Mt Prospect Av	Mt Prospect 26	Verona	3
PL 61 Smith St	Smith St 61	Belleville	3
PL 682 Ridge St	Ridge St 682	Newark	5
PL XII INC King ST	King Street 82	Nutley	3
PL 305 NO 11TH	11th St No 305	Newark	3

HOME ACTIVITIES SCHEDULED FOR INSPECTION

PROJECT NAME	STREET/NO.	TOWN	# HOME UNITS
AIDS Resource Foundation	ROSEVILLE AV 176	Newark	11
ALPERT Harvard Development URA	440 Central Av	Orange	8
ARC 10 Belmont Dr II	Belmont Dr 10	Livingston	6
ARC 10 Mt Pleasant Av	Mt Pleasant Av 10	Belleville	3
ARC 130 Boyden Av	Boyden Av 130	Maplewood	2
ARC 160 Bloomfield Av	Bloomfield Av 160	Verona	6
ARC 18 Prospect St	Propsect St 18	South Or	2
ARC 32 Green Av Roseland	Green Av 32	Roseland	4
ARC 434 Washington Av	Washington Av 434	Montclair	6
ARC 44 Maple	Maple 44	Belleville	5
ARC 5 Linden Av Bloomfield	Linden Av 5	Bloomfield	6
ARC 51 Oakwood Av Liv	Oakwood Av 51	Livingston	5
ARC 539 Mt Prospect Av	Mt Prospect 539	Newark	8
ARC 7 Ashwood Av	Ashwood Av 7	Livingston	6
ARC 705 Irvington Av	Irvington Av 705	Maplewood	16
ARC 81 Willow	Willow 81	Millburn	4
ARC Livingston Beacon Av	Beacon Av 7	Livingston	4
ARC Marmon Terrace	Marmon Terrace	Orange	6
Hampton Valley Urban Renewal LP	Elizabeth Av 106	Newark	20
HANDS 400 So Jefferson	So Jefferson 400	Orange	5
High St Heights/ACON	MLK Blvd 577	Newark	6
HMEC 10 Miller	Miller St 10	Montclair	1
HMEC 43 Glenridge	Glenridge Av 43	Montclair	4

PROJECT NAME	STREET/NO.	TOWN	
HMEC 55 Glenridge Av	Glenridge Av 55	Montclair	UNITS 6
~			
HMEC 87 Mission	Mission St 87	Montclair	2
Integrity House	MLK Blvd 667	Newark	8
JESPY 102 Connett Place	Connet Place 182	South Or	6
JESPY 343 Academy St	Academy St 343	South Or	4
JESPY 65 Academy	Academy St 65	South Or	5
JSDD 151 E Northfield Rd Liv	Northfield Av 151	Livingston	4
JSDD 26 Wedgewood	Wedgewood 26	Verona	1
JSDD 43 Wedgewood	Wedgewood 43	Verona	1
JSDD 60 Glenview Drive	Glenview Drive 60	West Or	1
JSDD 85 Undercliff Rd	Undercliff Rd 85	Millburn	6
JSDD Maplewood Supervised	Burnett 141	Maplewood	5
LUA Homes LLP (BROAD ST) Harmony Apts	Broad St 98	Newark	10
MH Association of Essex County (KINGSLAND)	Kingland 184	Nutley	7
MHAEC 134 Bay Av Bloomfield	Bay Av 134	Bloomfield	3
MHAEC 354 OR RD 1829	Orange Rd 354	Orange	11
MHAEC No 16th ST Bloomfield	16th St North 99		3
Mill Street Development URA	Mill Street	Belleville	20
NCC 101 14th Av LLC (A BETTER LIFE)	14th St 101	Newark	
NJ Association on Correction - Jennies Place	30 Hunter St		8
Nutley Episcopal Senior Housing Inc	VINCENT PLACE 47	Nutley	71
PL 180 Ridgewood Av Newark	Ridgewood 180	Newark	7
PL 30 Rutgers St	Rutgers St 30	Maplewood	3

PROJECT NAME	STREET/NO.	TOWN	# HOME UNITS
PL 381 Roseville Av	Roseville Av 381	Newark	6
PL 534 Lincoln Av	Lincoln Av 534	Orange	3
PL 537 So 16th St	16th St So 537	Newark	11
Pl 56 - 62 Halleck St	Halleck St 56	Newark	10
PL 7 Walnut St	Walnut St 7	Livingston	5
PL 70 Osbourne St	Osborne St 70	Glen Ridge	3
PL 75 Lincoln Av Nwk	Lincoln Av 76	Newark	3
PL 225 Centre St	Centre St 225	Nutley	3
PL 97 Edgewood Av	Edgewood 97	West Or	5
PL Liberty Av	Liberty Av 121	Bloomfield	5
PL NO. V INC So Pierson Rd 43	Pierson Rd So 43	Maplewood	3
PL XIII 475 Broadway	Broadway 475	Newark	5
Reformed Church of Highland Park Affordable Housing Corp	Brill St 134	Newark	5
RPM 651 Lincoln Av Associates	Lincoln Av 651	Orange	
RPM Cherry Tree Village URA LP (2002)	6th Av West 351		
RPM Downtown Partners Mixed Inconme LP (BROAD ST)	BROAD ST 999	Newark	6
RPM Dr King Plaza URA II LP (BRICK CHURCH)	LINCOLN ST 17	East Or	7
RPM DR KING PLAZA URA LP (560 King)	MLK BLVD 560	East Or	8
RPM Grand Central Senior Housing LP	Center St SO 219	Orange	11
RPM Station Partners Urban Renewal LP (GALENTO/LINC 32)	Lincoln Av 32	Orange	11
RPM White Rock	Hilltop Drive 52	North Caldwell	11
Start Easy Eagle Decelopment (SEED) Corp - Liberty St	Liberty St 571	Orange	4