## **Essex County Coronavirus Cases**

Updated: Sunday, September 6, 2020

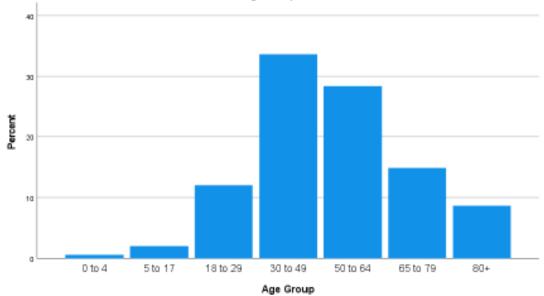
Cumulative Confirmed COVID-19 Cases and Deaths Essex County, NJ			
Municipality	9/5/20	9/6/20	Deaths 9/6/20
Belleville	1,021	1,019	64
Bloomfield	1,172	1,178	66
Caldwell	131	129	11
Cedar Grove	502	497	110
East Orange	2,070	2,070	232
Essex Fells	35	35	2
Fairfield	159	158	18
Glen Ridge	47	49	8
Irvington	1,490	1,489	158
Livingston	560	560	75
Maplewood	348	348	27
Millburn	175	179	6
Montclair	519	515	53
Newark	8,402	8,400	655
North Caldwell	47	48	4
Nutley	544	543	35
Orange	1,038	1,031	86
Roseland	89	90	14
South Orange	125	126	6
Verona	150	151	13
West Caldwell	302	297	45
West Orange	1,335	1,323	187
Total	20,261	20,235	1,875
Negative tests (County)	149,091	pending	
Statewide positive	193,747	pending	
Statewide deaths	14,202	pending	

- Social distancing, hand hygiene, and other steps to prevent infection must be followed at all times in all municipalities regardless of the number of cases.
- The number of infected individuals in any municipality is likely to be much greater than indicated as this data ONLY includes persons who have been tested and whose lab results have been reported in the State's data system.
- This data will not match any other report since cases are continually entering the system and local health departments may reassign place of residence as appropriate during their investigations.

		Frequency	Percent
Valid	0 to 4	102	.5
	5 to 17	399	2.0
	18 to 29	2415	12.0
	30 to 49	6784	33.6
	50 to 64	5715	28.3
	65 to 79	3005	14.9
	80+	1736	8.6
	Total	20156	99.8
Missing	System	33	.2
Total		20189	100.0

## Age Group of Positive cases 9/3/20



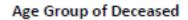


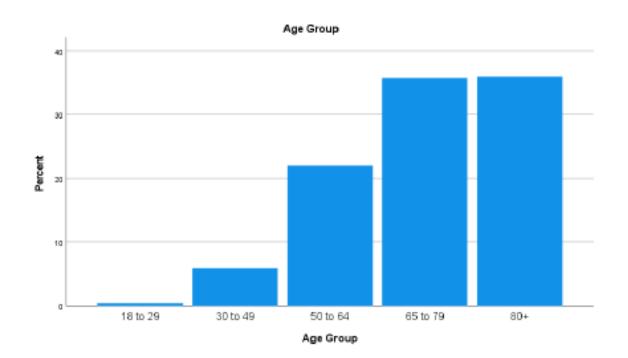


		Frequency	Percent
Valid		2	.0
	FEMALE	10567	52.3
	MALE	9501	47.1
	UNKNOWN	119	.6
	Total	20189	100.0

## Essex County: Demographics of Deceased Individuals with Confirmed COVID19 Updated 9/3/20

		Frequency	Percent
Valid	18 to 29	8	.4
	30 to 49	109	5.9
	50 to 64	408	22.0
	65 to 79	664	35.8
	80+	668	36.0
	Total	1857	100.0





## Gender of Deceased as of 9/3/20

		Frequency	Percent
Valid	FEMALE	832	44.8
	MALE	1025	55.2
	Total	1857	100.0

GENDER